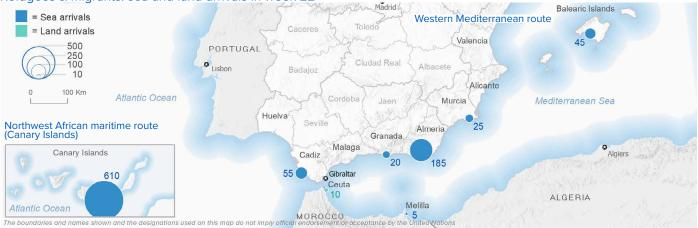


SPAIN Weekly snapshot - Week 22 (29 May- 4 Jun 2023)

The charts below are based on figures from the Ministry of Interior and UNHCR estimates. All figures are provisional and subject to change

Refugees & migrants: sea and land arrivals in week 221



Arrivals in Spain

9,285 Arrivals as of 4 Jun 2023²

-30% Dif. 2022

9,053 Sea Arrivals² Dif. 2022: -24%

232 Land ArrivalsDif. 2022: -82%

958
Arrivals Week 22¹
Dif. last week:+5%
Dif. 2022: +114%

■ Western Mediterranean

4,479 Arrivals as of 4 Jun 2023²

4,247
Sea Arrivals²

Dif. 2022: +31%

232

Land Arrivals²

Dif. 2022: -82%

Dif. 2022

Arrivals Week 22¹
Dif. last week: +53%
Dif. 2022: +58%

Northwest African maritime (Canary Islands)

4,806Arrivals as of 4 Jun 2023²

-44% Dif. 2022

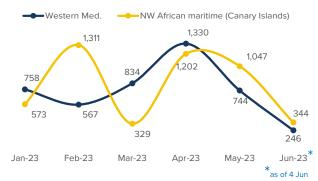
4,806Sea Arrivals²
Dif. 2022: -44%

Arrivals Week 22¹
Dif. last week: -11%
Dif 2022: +167%

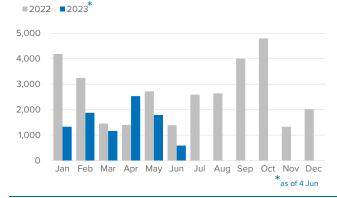
Arrivals in Spain during the last five weeks¹



Arrivals in Spain by route during the last six months²



Arrivals in Spain per month²



Arrivals in Spain per year²

