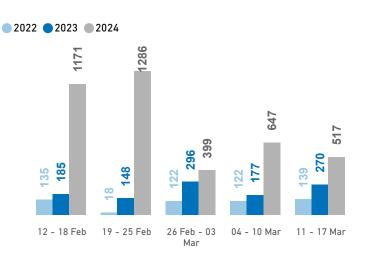
# Aegean Islands Weekly Snapshot

### Sea arrivals

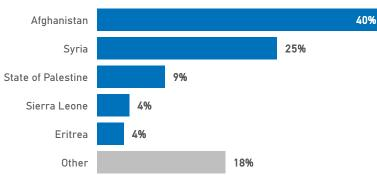
This week, the Aegean islands saw 517 arrivals, a decrease from last week's 647. The average of the daily arrivals on the Aegean islands for this week is 74.



### Population in the CCACs

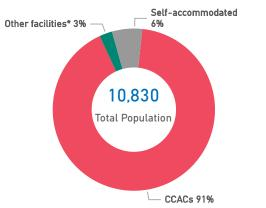
Currently, 9,901 refugees and migrants reside in the Closed Controlled Access Center(s).

Most of them are from Afghanistan (40%), Syria (25%) and State of Palestine (9%). Men account for 55% of the population, women for 20% and children for 25%



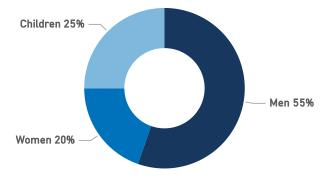
### Population on the Islands

There are 10,830 refugees and migrants on the Aegean islands. Out of this total, 9,901 reside at the CCACs and 277 are hosted in other facilities. UNHCR estimates that there are also 652 self-accommodated in the islands.



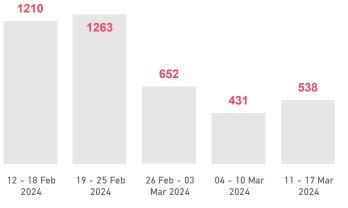
#### **Entry Points**





### Departures

This week, 538 refugees and migrants departed from the Aegean islands to the mainland.



more information: UNHCR Operational Portal - Greece

#### Published on 19/03/2024

\*Other facilities include shelters for unaccompanied children, detention facilities, etc.

Refugees and migrants includes asylum-seekers, beneficiaries of international protection and people out of the asylum procedure.

Departures to the mainland mainly include: i) transfers in the context of IOM Assisted Voluntary Return and Reintegration programme, ii) transfers of unaccompanied children to State-run facilities, iii) organized transfers supported by the government, including controlled facilities for temporary accommodation of asylum-seekers in the mainland/sites, and iv) those who depart on their own means. Data Sources: Population data - Partial Data from the Government and other sources: Arrivals/Departures - Hellenic Police, Hellenic Coastguard

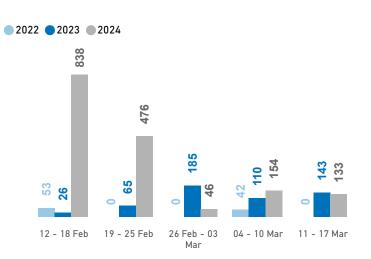
Figures are subject to future adjustment based on consolidated figures provided by the authorities. Percentages may not add up to 100 due to rounding and slightly differ between the text and graphs. The boundaries, the names shown and the designations used on the map do not imply official endorsement or acceptance by the United Nations.

# Lesvos Weekly Snapshot

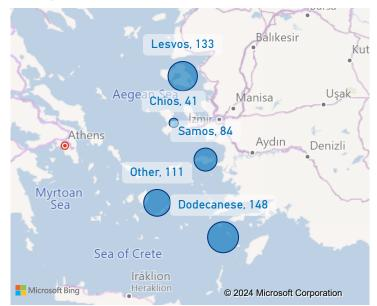
#### Sea arrivals

This week, Lesvos saw 133 arrivals, a decrease from last week's 154.

The average of the daily arrivals on Lesvos for this week is 19.



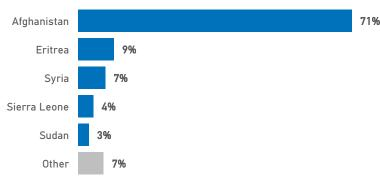
#### **Entry Points**



#### Population in the CCAC

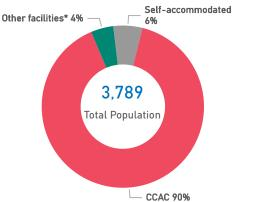
Currently, 3,400 refugees and migrants reside in the Closed Controlled Access Center.

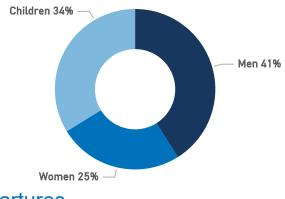
Most of them are from Afghanistan (71%), Eritrea (9%) and Syria (7%). Men account for 41% of the population, women for 25% and children for 34%.





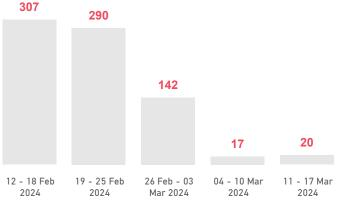
There are 3,789 refugees and migrants on Lesvos. Out of this total, 3,400 reside at the CCAC and 170 are hosted in other facilities. UNHCR identified 219 self-accommodated refugees in the island up to this date.





#### Departures

This week, 20 refugees and migrants departed from Lesvos to the mainland.



more information: UNHCR Operational Portal - Greece

#### Published on 19/03/2024

\*Other facilities include shelters for unaccompanied children, detention facilities, etc.

Refugees and migrants includes asylum-seekers, beneficiaries of international protection and people out of the asylum procedure.

Departures to the mainland mainly include: i) transfers in the context of IOM Assisted Voluntary Return and Reintegration programme, ii) transfers of unaccompanied children to State-run facilities, iii) organized transfers supported by the government, including controlled facilities for temporary accommodation of asylum-seekers in the mainland/sites, and iv) those who depart on their own means. Data Sources: Population data - Partial Data from the Government and other sources: Arrivals/Departures - Hellenic Police. Hellenic Coastauard

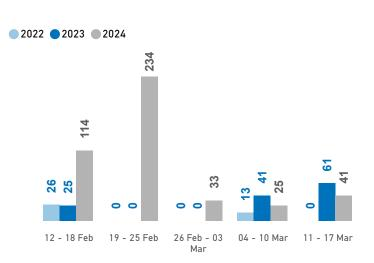
Figures are subject to future adjustment based on consolidated figures provided by the authorities. Percentages may not add up to 100 due to rounding and slightly differ between the text and graphs. The boundaries, the names shown and the designations used on the map do not imply official endorsement or acceptance by the United Nations.

# **Chios Island** Weekly Snapshot

#### Sea arrivals

This week, Chios island saw 41 arrivals, an increase from last week's 25.

The average of the daily arrivals on Chios island for this week is 6.



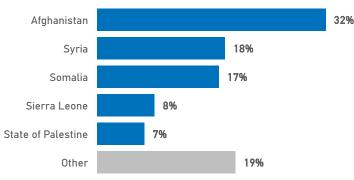
#### **Entry Points**



### Population in the CCAC

Currently, 1,075 refugees and migrants reside in the Closed Controlled Access Center.

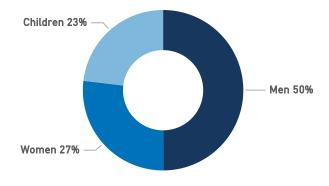
Most of them are from Afghanistan (32%), Syria (18%) and Somalia (17%). Men account for 50% of the population, women for 27% and children for 23%.



### Population on the Island

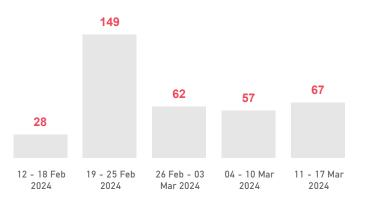
There are 1,200 refugees and migrants on Chios island. Out of this total, 1,075 reside at the CCAC and 16 are hosted in other facilities. UNHCR estimates that there are also 109 self-accommodated in the island.





#### Departures

This week,  ${\rm 67}$  refugees and migrants departed from Chios island to the mainland



more information: UNHCR Operational Portal - Greece

#### Published on 19/03/2024

\*Other facilities include shelters for unaccompanied children, detention facilities, etc.

Refugees and migrants includes asylum-seekers, beneficiaries of international protection and people out of the asylum procedure.

Departures to the mainland mainly include: i) transfers in the context of IOM Assisted Voluntary Return and Reintegration programme, ii) transfers of unaccompanied children to State-run facilities, iii) organized transfers supported by the government, including controlled facilities for temporary accommodation of asylum-seekers in the mainland/sites, and iv) those who depart on their own means. Data Sources: Population data - Partial Data from the Government and other sources: Arrivals/Departures - Hellenic Police. Hellenic Coastauard

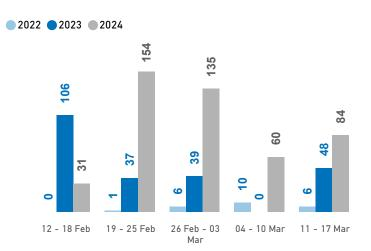
Figures are subject to future adjustment based on consolidated figures provided by the authorities. Percentages may not add up to 100 due to rounding and slightly differ between the text and graphs. The boundaries, the names shown and the designations used on the map do not imply official endorsement or acceptance by the United Nations.

# Samos Island Weekly Snapshot

#### Sea arrivals

This week, Samos island saw 84 arrivals, an increase from last week's 60.

The average of the daily arrivals on Samos island for this week is 12.



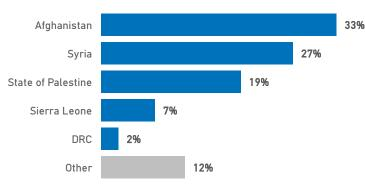
# Entry Points



### Population in the CCAC

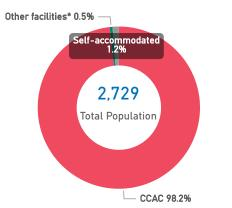
Currently, 2,680 refugees and migrants reside in the Closed Controlled Access Center.

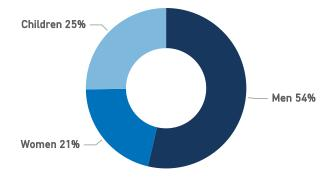
Most of the registered population are from Afghanistan (33%), Syria (27%) and State of Palestine (19%). Men account for 54% of the population, women for 21% and children for 25%.



#### Population on the Island

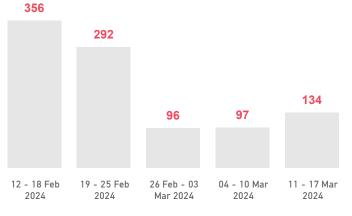
There are 2,729 refugees and migrants on Samos island. Out of this total, the 2,680 reside at the CCAC and 15 are hosted in other facilities. UNHCR estimates that there are also 34 self-accommodated in the island.





### Departures

This week, 134 refugees and migrants departed from Samos island to the mainland.



more information: UNHCR Operational Portal - Greece

#### Published on 19/03/2024

\*Other facilities include shelters for unaccompanied children, detention facilities, etc.

Refugees and migrants includes asylum-seekers, beneficiaries of international protection and people out of the asylum procedure.

Departures to the mainland mainly include: i) transfers in the context of IOM Assisted Voluntary Return and Reintegration programme, ii) transfers of unaccompanied children to State-run facilities, iii) organized transfers supported by the government, including controlled facilities for temporary accommodation of asylum-seekers in the mainland/sites, and iv) those who depart on their own means. Data Sources: Population data - Partial Data from the Government and other sources: Arrivals/Departures - Hellenic Police. Hellenic Coastauard

Figures are subject to future adjustment based on consolidated figures provided by the authorities. Percentages may not add up to 100 due to rounding and slightly differ between the text and graphs. The boundaries, the names shown and the designations used on the map do not imply official endorsement or acceptance by the United Nations.

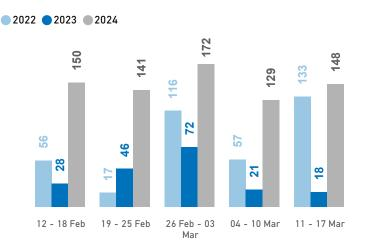
# HCR Greece

# **Dodecanese Islands** Weekly Snapshot

### Sea arrivals

This week, the Dodecanese islands saw 148 arrivals, an increase from last week's 129.

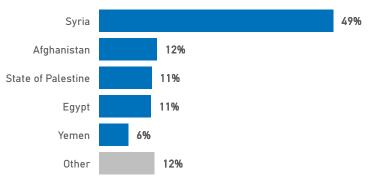
The average of the daily arrivals on the Dodecanese islands for this week is 21.



# Population in Kos CCAC and Leros CCAC

Currently, 2,746 refugees and migrants reside in Kos CCAC and Leros CCAC.

Most of them are from Syria (49%), Afghanistan (12%) and State of Palestine (11%). Men account for 66% of the population, women for 14% and children for 20%



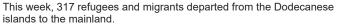


### Population on the Dodecanese Islands

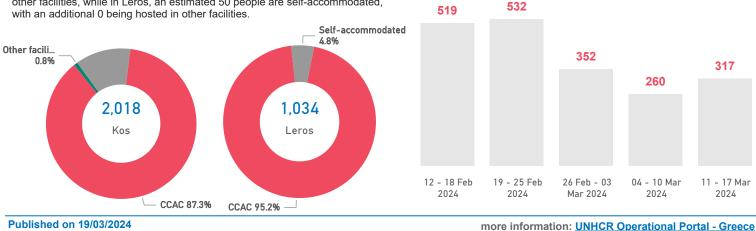
There are 3,052 refugees and migrants on the Dodecanese islands. Out of this total, 1,762 reside at the CCAC in Kos, and 984 at the CCAC Leros. In Kos, an estimated 240 people are self-accommodated and an additional 16 are hosted in other facilities, while in Leros, an estimated 50 people are self-accommodated, with an additional 0 being hosted in other facilities.



Children 20%



Men 66%



#### Published on 19/03/2024

\*Other facilities include shelters for unaccompanied children, detention facilities, etc.

Refugees and migrants includes asylum-seekers, beneficiaries of international protection and people out of the asylum procedure.

Departures to the mainland mainly include: i) transfers in the context of IOM Assisted Voluntary Return and Reintegration programme, ii) transfers of unaccompanied children to State-run facilities, iii) organized transfers supported by the government, including controlled facilities for temporary accommodation of asylum-seekers in the mainland/sites, and iv) those who depart on their own means. Data Sources: Population data - Partial Data from the Government and other sources: Arrivals/Departures - Hellenic Police, Hellenic Coastguard

Figures are subject to future adjustment based on consolidated figures provided by the authorities. Percentages may not add up to 100 due to rounding and slightly differ between the text and graphs. The boundaries, the names shown and the designations used on the map do not imply official endorsement or acceptance by the United Nations.

### **Entry Points**

