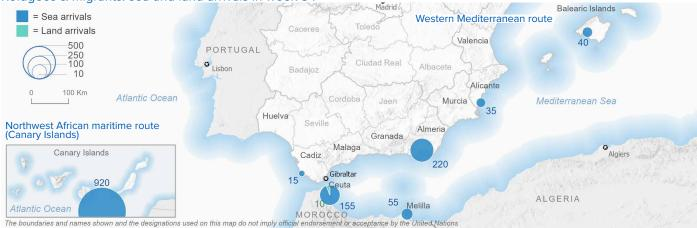


## SPAIN Weekly snapshot - Week 34 (19 - 25 Aug 2024)

The charts below are based on figures from the Ministry of Interior and UNHCR estimates. All figures are provisional and subject to change

Refugees & migrants: sea and land arrivals in week 341



### **Arrivals in Spain**

33,708 Arrivals as of 25 Aug 2024<sup>2</sup> +65% Dif. 2023

33,416 Sea Arrivals<sup>2</sup> Dif. 2023: +66%

**292**Land Arrivals<sup>2</sup>
Dif. 2023: -22%

**1,453 Arrivals Week 34¹**Dif. last week: -4%
Dif 2023: +15%

### **■ Western Mediterranean**

**9,916**Arrivals as of 25 Aug 2024<sup>2</sup>

**9,624 Sea Arrivals**<sup>2</sup>
Dif. 2023: +5%

Dif. 2023

**292**Land Arrivals<sup>2</sup>
Dif. 2023: -22%

Arrivals Week 34<sup>1</sup>
Dif. last week: -23%
Dif 2023: -12%

# Northwest African maritime (Canary Islands)


23,792 Arrivals as of 25 Aug 2024<sup>2</sup> +118% Dif. 2023

23,792 Sea Arrivals<sup>2</sup> Dif. 2023: +118%

919 Arrivals Week 34<sup>1</sup> Dif. last week: +13%

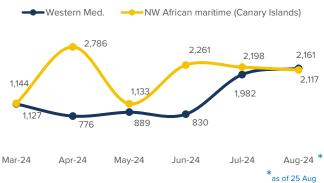
Dif. 2023: +39%

### Arrivals in Spain during the last five weeks<sup>1</sup>



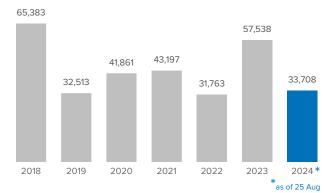
22 - 28 Jul 29 Jul - 4 Aug 5 - 11 Aug 12 - 18 Aug 19 - 25 Aug

## Arrivals in Spain by route during the last six months<sup>2</sup>



Arrivals in Spain per year<sup>2</sup>





#### UNHCR / 29 Aug 2024

<sup>2</sup>Based on figures from the Spanish Ministry of Interior and UNHCR estimates.