### Türkiye Inter-Sector Dataset - 2025

### 4/21/2025 2:19:44 PM

Refresh Time and Date



Partner



Supporting Agency



Sector  AAP/PSEA  Basic Needs	Appeal  3RP  3RP Return Addendum	Nationality  Afghan  Other Nationalities		4	4	38	
<ul><li>☐ Economic Empowerment</li><li>☐ Education</li></ul>	Outside of 3RP	<ul><li>☐ Syrian</li><li>☐ Turkish</li></ul>		# of Implemen	nting Partners	# of Supporting Ac	
Health Protection WASH	EQ Response Activity  No Yes	Ukranian					
AAP/PSEA Basic Needs Economic Empo 37,352 1,496,579 Sector	owerment Education Health Protection V 2,566 124,842 16,606 375,289	6,061 <b>2,059,295</b>	anuary 2025 Fe	ebruary 2025 M	larch 2025 April	2025 <b>Total</b>	
▲ AAP/PSEA				751 daily 2020 11			
1.0.1 # of feedback and complaints re	eceived and followed-up		6,507	3,019	3,824	13,350	
1.0.2 # of individuals participating in	decision-making processes		429	625	84	1,138	
1.0.2.1 # of boys (0-17) participating	in decision-making processes		14	68	24	106	
1.0.2.2 # of girls (0-17) participating i	n decision-making processes		26	38	28	92	
1.0.2.3 # of non-binary individuals (0-	es	0	0		0		
1.0.2.4 # of men (18+) participating in		49	144	6	199		
1.0.2.5 # of women (18+) participatin		340	375	26	741		
1.0.2.6 # of non-binary individuals (1	8+) participating in decision-making processe	s	0	0		0	
1.1.1 # of individuals reached with in	formation on SEA protection and response		12,124	13,289	10,801	36,214	
1.1.1.1 # of boys (-18) reached with i	nformation on SEA protection and response		2,765	2,310	1,994	7,069	
1.1.1.2 # of girls (-18) reached with ir	nformation on SEA protection and response		3,849	3,208	2,993	10,050	
1.1.1.3 # of non-binary (-18) reached	onse	1	1	26	28		
1.1.1.4 # of men (18+) reached with information on SEA protection and response				882	878	2,249	
1.1.1.5 # of women (18+) reached wi	5,019	6,885	4,909	16,813			

ASAM  CARE Internation  DDD  Gaziantep- Me		<ul> <li>□ AFAD</li> <li>□ ASAM</li> <li>□ Bar Association</li> <li>□ CARE International</li> <li>□ Caritas Luxemboura</li> </ul>
	Province and District  ADANA  ADIYAMAN  AFYONKARAHIS  AGRI  AKSARAY  AMASYA  ANKARA  ANTALYA  ARDAHAN  ARTVIN  BALIKESIR  BARTIN  BATMAN  BAYBURT  BILECIK  BINGOL  BITLIS  BOLU  BURDUR  BURDUR  BURSA  CANAKKALE  CANKIRI  CORUM  DENIZLI  DIYARBAKIR	AR

21,283,924

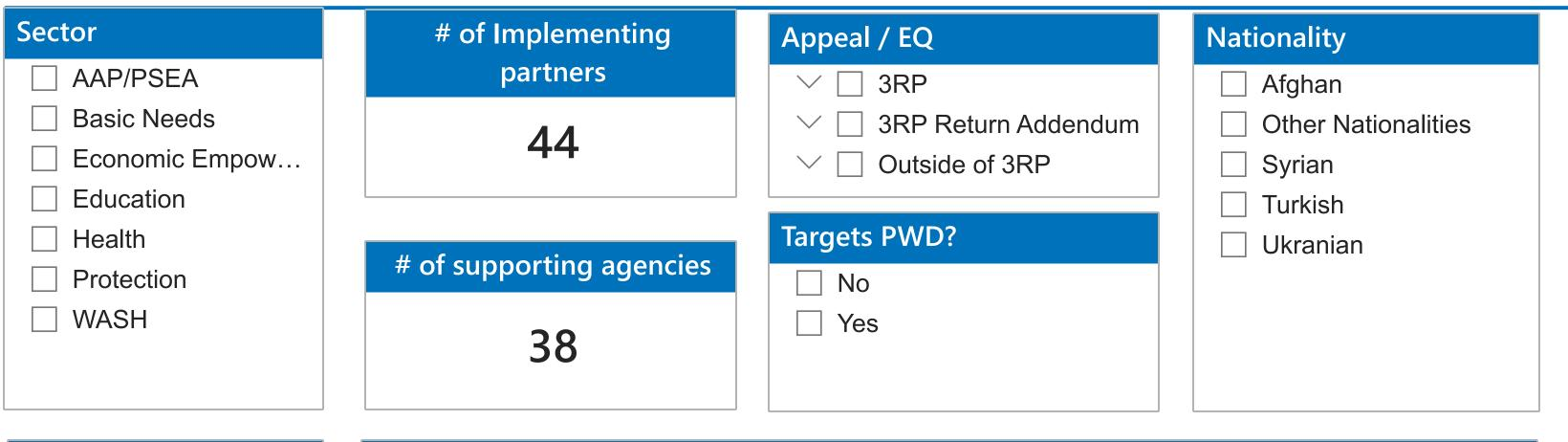
#### Türkiye Inter-Sector Response 2025



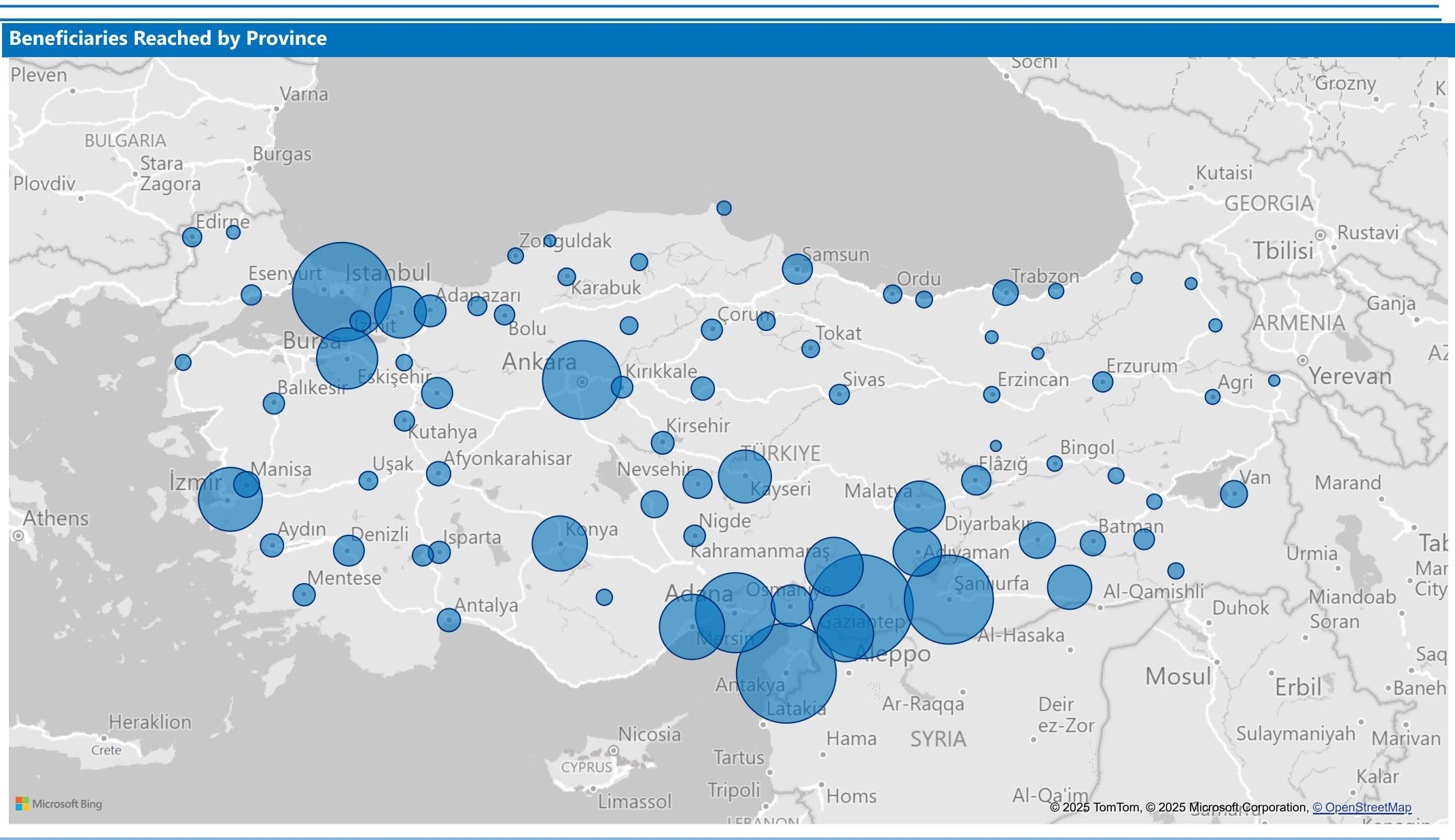


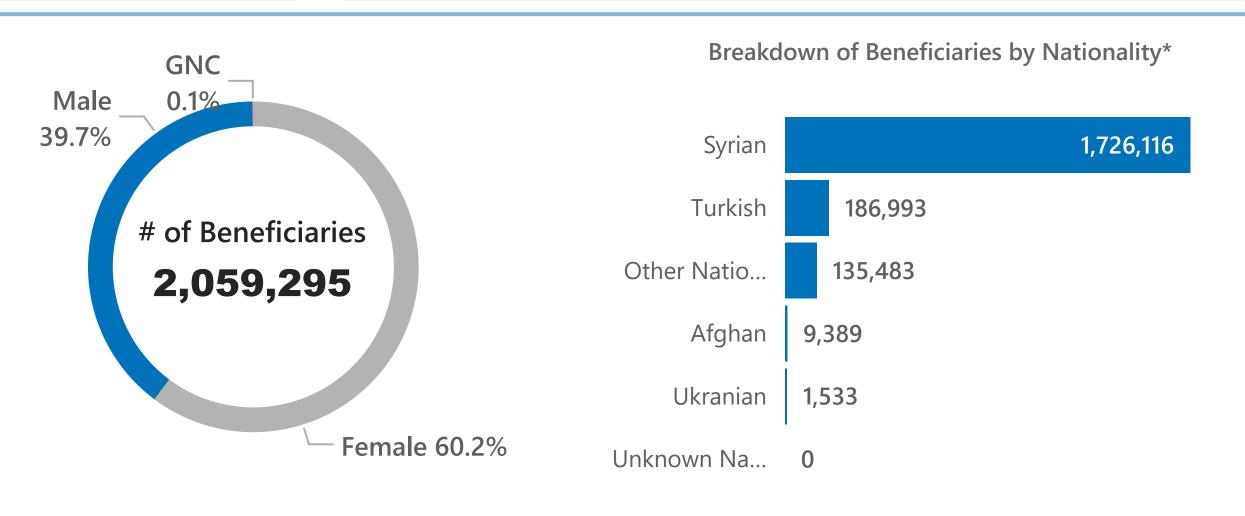


**Partners Operational Presence: 3W** 



Province / District F	Partner					
<ul><li>✓ □ ADANA</li><li>✓ □ ADIYAMAN</li><li>✓ □ AFYONKARAHI</li></ul>	ASAM	ASAM HABITAT ICMPD		Kilis- Provincial Municipality	Multeciler Dernegi	
AGRI AKSARAY AMASYA	CARE International	Hand in Hand	IGAM	LEAP NGO	NSPPL	
<ul> <li>✓ □ ANKARA</li> <li>✓ □ ANTALYA</li> <li>✓ □ ARDAHAN</li> <li>✓ □ ARTVIN</li> </ul>	DDD	Hatay Metropolitan	ILO	LWA	Qatar Charity	
ARTVIN  AYDIN  BALIKESIR  BARTIN	Gaziantep- Metropolitan	HRDF	IOM	Maya Foundation	RET International	
BATMAN BAYBURT BILECIK	GOAL International	Human Appeal	Kaos GL	MoFSS	SAMS	





375,289 **Protection Beneficiaries** 

2566 **Economic Empowerment** Beneficiaries

**Shelter Beneficiaries** 

37,352 **AAP/PSEA Beneficiaries** 

124,842 **Education Beneficiaries**  2,943,966 **Basic Needs Beneficiaries** 

6,061 **WASH Beneficiaries**  16,607

2025

**Intersector Dashboard** 

2024

2023

Sources: ActivityInfo Feedback: IMTurkey@unhcr.org

**Health Beneficiaries** 

# Türkiye Inter-Sector Dataset - 2024

### 4/21/2025 2:19:44 PM

Refresh Time and Date

December 2024





Sector  Basic Needs  Education	Appeal  3RP  Outside of 3RP	Nationality  Afghan  Other Nationalities	1	2	Partner  AAR Japan  AÇEV	Supporting Agency MoYS UNHCR
Protection		Syrian	# of Implementing Partners	# of Supporting Agencies	ACTED	
Shelter and NFI		Turkish			Adana- Yure	gir Municipality
	EQ Response Activity					
	□ No					Indicator
	Yes					
		NA/ACII Tatal				Province and District  ADANA  ADIYAMAN
·	ment Education Protection Shelter and NFI					AFYONKARAHISAR
4,091	0 9,466 199,960 0	0 <b>213,517</b>				▶ □ AGRI
						AKSARAY
						<ul><li>► □ AMASYA</li><li>► □ ANKARA</li></ul>
Sector			January 2024 February 2024 N	March 2024 April 2024 May 2024	4 June 2024 July 2	ANTALYA
■ Basic Needs						► □ ARTVIN
1.2.2 # of persons benefitting f	from CRI		1,250		0 2	<ul><li>▶ □ AYDIN</li><li>▶ □ BALIKESIR</li></ul>
1.2.2.1 # of men benefitting fro			1,100		0	▶ ■ BARTIN
1.2.2.2 # of women benefitting			0		0	BATMAN
1.2.2.3 # of boys benefitting from			78		<u> </u>	<ul><li>▶ ■ BAYBURT</li><li>▶ ■ BILECIK</li></ul>
1.2.2.4 # of girls benefitting fro			72		<u> </u>	▶ ■ BILECIK  ▶ ■ BINGOL
	uals (18+) benefitting from CRI		0		<u> </u>	▶ □ BITLIS
-	uals (-18) benefitting from CRI		0		<u> </u>	▶ ■ BOLU
-	g in-kind or cash food assistance		0		0 90	<ul><li>▶ ■ BURDUR</li><li>▶ ■ BURSA</li></ul>
			0			CANAKKALE
1.2.3.1 # of men receiving food			0			▶ □ CANKIRI
1.2.3.2 # of women receiving f			U		0 22	CONOIVI
1.2.3.3 # of boys receiving foo			U			DIVADRAKID
1.2.3.4 # of girls receiving food			0		0 20	DIYARBAKIR DUZCE
<u> </u>	uals (18+) receiving food assistance		0		0	▶ ■ EDIRNE
1.2.3.6 # of non-binary individu	uals (-18) receiving food assistance		0		0	
1.2.4 # of persons benefitting f	from gender-appropriate hygiene, dignity or sai	nitary items	0	8,574	4 29	

953,993

## Türkiye Inter-Sector Dataset - 2023

### 4/21/2025 2:19:44 PM

December 2023





Refresh Time and Date

Sector  Basic Needs  Economic Empowerment  Education  Health Protection  Shelter and NFI  TSS  WASH	Appeal  3RP  COVID-19  Outside of 3RP  EQ Response Activity  Yes	Nationality Afghan Other Nation Syrian Turkish Ukranian Unknown N		# 0	93 of Implementing Pa	tners #	93 of Supporting		<del></del>	regir Municipality	Supporting Agency  4 Carma  AAR Japan  ACTED  Adana- Metropolitan Municipalit
Sector			January 2023 F	ebruary 2023	March 2023 April 2	023 May 2023	June 2023	July 2023	August 2023 Septen	Province and District  ADANA  ADIYAMAN  AFYONKARAHI  AGRI  AKSARAY  AMASYA  ANKARA  ANKARA  ANTALYA  ARDAHAN	
<b>⊟</b> Basic Needs	6		700	4.0			0.050	40.040	5.405	ARTVIN	
1.1.1 # of individuals receiving assistance for	e for shelter upgrades or WASH rehabilitation	n	732	42			8,352	16,248	5,185		
	for shelter upgrades or WASH rehabilitation		163 144	15 13			1,777 1,999	37 75	305 577		
	shelter upgrades or WASH rehabilitation		216	0			2,395	8,139	2,325		
1.1.1.4 # of girls receiving assistance for			209	5			2,181	7,997	1,978		
	eceiving assistance for shelter upgrades or	WASH rehabilitation	203	<u> </u>			2,101	7,337 0	1,570		
<u> </u>	eceiving assistance for shelter upgrades or		0					0			
1.1.2 # of persons benefitting from transp								30			
1.1.2.2 # of women benefitting from trans								6			
1.1.2.3 # of boys benefitting from transpo								12			
1.1.2.4 # of girls benefitting from transpor	tation services							12		014	0 / 1 F O 1 /
1.2.1.a # of persons benefitting from mon	thly cash-based interventions		2,059,519	1,966,710	1,968,699 1,967	122 1,962,624	1,960,917		1,918,545	31,	3,415,214
1.2.1.a.1 # of men benefitting from month	ly cash-based interventions		382,620	308,238	307,677 307	785 307,775	308,098	284,465	283,682		Sum of Value
1.2.1.a.2 # of women benefitting from mo	nthly cash-based interventions		463,976	471,415	471,303 471,	327 470,922	469,779	466,402	464,001		
1.2.1.a.3 # of boys benefitting from month	nly cash-based interventions		623,492	609,622	611,059 610	370 608,062	607,447	603,733	601,390		