

as of 11 May 2025

Key figures



Context

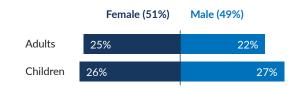
54k

Estimated New Arrivals from DRC since Jan 2025

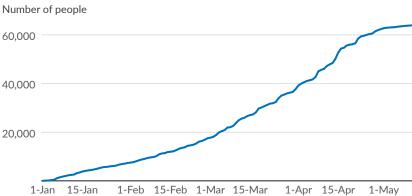
People Relocated to

Plots in Settlement

Demographic



Total new arrivals (cumulative since 1 Jan. 2025)

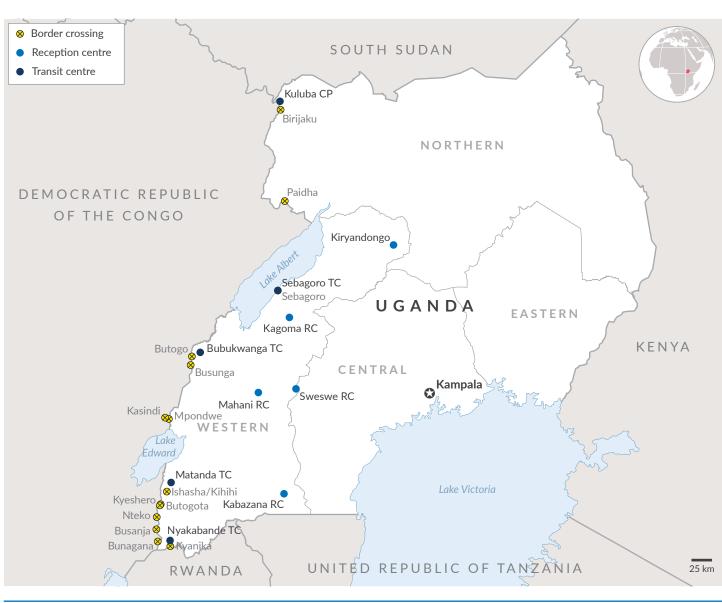


The government, UNHCR and partners provide protection and assistance to these individuals who are part of the 1.8M refugees who call Uganda home.

are in need of international refugee protection.

Since January 2025, 63,930 people arriving in Uganda from the Democratic Republic of Congo

Most arrivals are from Nord Kivu, Sud Kivu and Ituri regions.



UNHCR Comprehensive Overview of Response to Emergencies | ugakaimug@unhcr.org; ugakareg@unhcr.org | Source: Government of Uganda, UNHCR The boundaries and names shown and the designations used on this map do not imply official endorsement or acceptance by the United Nations.



Matanda TC Nyakabande TC Sebagoro TC

 \rightarrow

Arrival & relocation

😣 Border ent	ry points New arrivals	→ Transit (Centers	Recept	ion Centers	recepti	tions from on centres ements
Bunagana Busanza	38,010 1,182		Current population		Current population	From	
Butogota Ishasha/Kihihi Kashenyi Kyeshero Mpondwe Nteko Paidha Sebagoro <i>Other locations</i>	1,958 1,769 7,365 3,216 133 1,625 1,461 4,443 2,768	Bubukwanga Matanda Sebagoro Nyakabande	426 1,237 12 1,240	Kabazana Mahani Kagoma Sweswe	4,818 29 380 290	Kabazana Mahani Kagoma Sweswe	49,548 880 3,764 2

Kagoma RC

Bubukwanga TC Kabazana RC

Key sectorial	indicators
Key sectorial	Indicators

Food	Food (Kilocalories /Person/Day) (2,100 kilocalor(ies per person per day)	•				
e Health	% Of Arrivals Medically Screened (100%) Crude Mortality Rate (1 death/10,000/day)	•	•	•	•	•
	Skilled Birth Attendance (100%)	•		•		
	Under Five Mortality Rate (2 deaths/10000/day)					
Nutrition	Global Acute Malnutrition (<10%) Severe Acute	•	•	•	•	٠
	Malnutrition Rate					
Protection	% Of Persons Individually Registered	•				
Shelter	Accomodation Space (3.5 square meter/person)					
WASH	Bathing Facilities (1 per 50 people)					
•	Health Promoters Per Refugees (1 for 500 refugees) Latrine Coverage (1 for 20 refugees)		•			•
	Water Coverage (15 litres/person/day)					

Operational Presence

Coordination	UNHCR, OPM, ALIGHT	NFI/Shelter	UNHCR, ALIGHT, LWF
Food Security	WFP, HFU	Security	OPM, Uganda Police
Health/Nutrition	MTI	WASH	Nsamizi, UNHCR, Malteser
Logistics	AIRD	Protection	UNHCR, ALIGHT, Save the Children, AWYAD, ISRAID,
Livelihood	Nsamizi, UNHCR, Action Against Hunger		URCC, TPO, HI, FCA, DRC, NRC

UNHCR Comprehensive Overview of Response to Emergencies | ugakaimug@unhcr.org; ugakareg@unhcr.org | Source: Government of Uganda, UNHCR