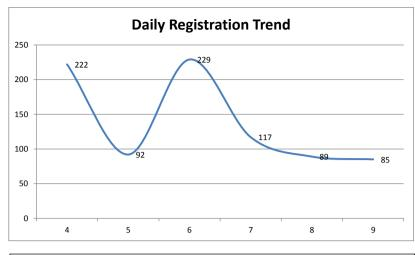
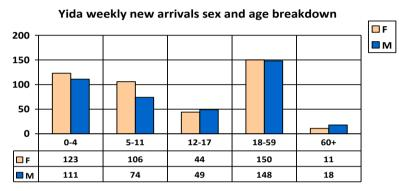


YIDA POPULATION STATISTICS AS OF MARCH 10



WEEKLY STATISTICS





Weekly registration: 4 -10 Mar.-2013 During the current week (4 -10 Mar.) 834 individuals have been registered; **2** 57 out of 834 are newborns. **3** 60.79% of new arrivals are minors and 39.21% are above 18 years. **4** 52.04% are female, 47.96% are male; **6** Rejections: 2 individuals have been rejected for the following reasons: 0 recyclers; - 0 active combatant; - 2 back and forth / visitors;

- 0 not of concern (Darfurians coming straight

- from Darfur);
- 0 conflicting information.
- Tranfers:

1 transfers was done (Yida to Nyeel).

Majority of new arrivals come from Umdoreen and Heban county followed by Al Boram.

INACTIVATION/RE-ACTIVATION:

-No individuals were inactivated. -1 vulnerable individual has been re-activated this week.

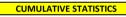
Cumulative statistics and trends

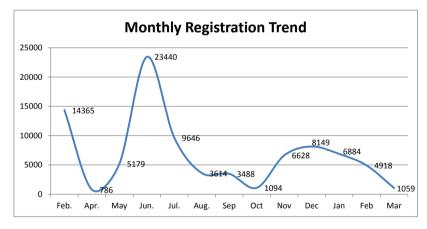
1 69,843 individuals, 17,581 households are registered in Yida camp 63.53% are females

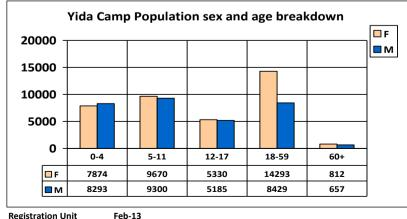
head of household and 36.47% are males.

2 INACTIVATION (Cumulative): - 25,962 individuals have been totally

inactivated.







Registration Unit