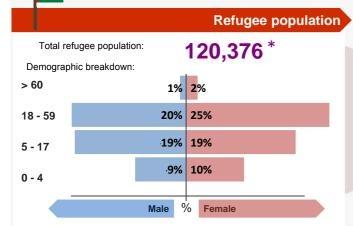
Za'atri | Jordan

Public Health Profile

Week 29 | 19 - 25 July 2013



Key facts Camp opened: July 2012 Jordan Source of population data: WFP Distribution Figures

Indicators at a glance			
1	Health utilisation rate	4.5	
2	Number of consultations per clinician per day	29	
3	Hospitalisation rate	1.2	
4	Referral rate		
5	% deliveries attended by skilled personnel	100%	

7 Under-five Mortality Rate (U5MR) (/1000/month) 8 Neonatal Mortality Rate (NNMR) (/1000 livebirths)

Notes

Δ

Ø

0

Δ

0.2

0.4

40.0

This public health profile for Za'atri refugee camp is compiled from health facility data from the following partners:

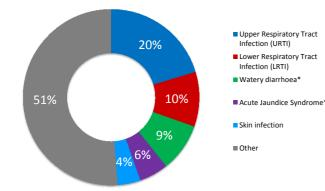
- French Field Hospital
 Gynécologie Sans Frontières
 IMC Clinic
- .
- JHAS Clinic Jordan Italian Field Hospital
- MDM Clinics 1 and 2 .
- **MSF Hospital** .
- Moroccan Field Hospital . Saudi Clinic .

Data is collected using standardised Health Information System (HIS) data collection and reporting tools and aims to be as accurate as possible.

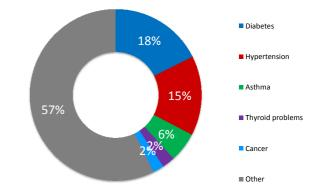
Morbidity



6 Crude Mortality Rate (CMR) (/1000/month)



Chronic health conditions (%)



Top 5 acute health conditions

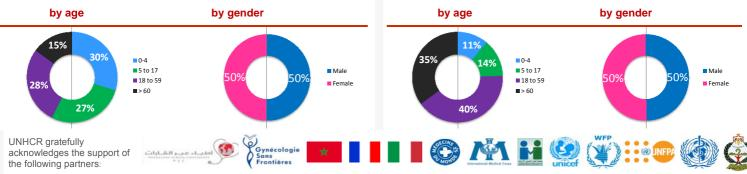
	% morbidity	# of cases
1 Upper Respiratory Tract Infection (URTI)	20%	1,391
2 Lower Respiratory Tract Infection (LRTI)	10%	687
3 Watery diarrhoea*	9%	607
4 Acute Jaundice Syndrome*	5%	366
5 Skin infection	4%	287
- Other	51%	3,498

Breakdown of acute health conditions

Top 5 chronic health conditions

	% morbidity	# of cases
1 Diabetes	18%	532
2 Hypertension	15%	454
3 Asthma	6%	169
4 Thyroid problems	2%	72
5 Cancer	2%	62
- Other	57%	1,729

Breakdown of chronic health conditions



D	- I		141-
Pu	СГ	i era	

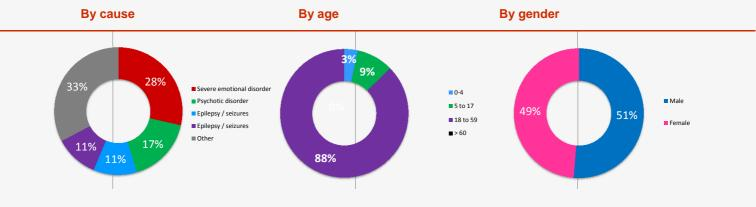
Health Impact	Indicator	Standard	
Crude Mortality Rate (CMR) (/1000/month)	0.2	< 1.5	0
Under-five Mortality Rate (U5MR) (/1000/month)	0.4	< 3.0	0
Neonatal Mortality Rate (NNMR) (/1000 livebirths)	40.0	< 40	A

Access and utilization

No. of health facilities	8	1 : 15047	1 : < 10,000	8
Total number of consultations		10,520		
Health utilisation rate		4.5	1 - 4	
No. of consultations per trained clinician per	er day	29	< 50	0

Outbreak Alert and Response	Indicator	Standard	
Number of outbreaks reported	0		
% of outbreaks investigated within 48 hours		100%	
Laboratory			
Number of laboratory samples	158		
Immunization			
Measles vaccination rate		> 95%	8
Full vaccination rate		> 95%	?
Program drop-out rate		< 10%	?
Vaccine wastage rate		< 8%	8

Breakdown of mental health conditions

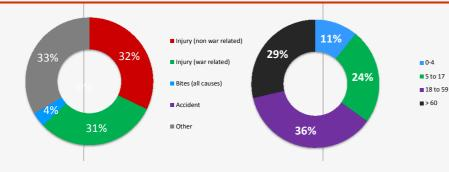


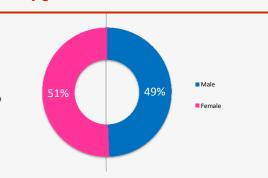
Breakdown of injuries

By cause

By age







In-patient and referral Indicator Standard In-patient department Hospitalisation rate (/1000/month) 1.2 50 - 150

Bed occupancy rate	90%	> 75%	Ø
Mean length of stay for authorised discharges (days)	3.4		

Reproductive Health					
Antenatal care	Indicator	Standard			
Coverage of antenatal care (4 or more visits)	0%	≥ 90%	₿		
Coverage of TT vaccination	0%	≥ 90%	⊗		
Coverage of anaemia screening in pregnancy	76%	≥ 90%	0		
Delivery care					
Proportion of deliveries attended by skilled personnel	100%	≥ 90%	0		
Proportion of deliveries performed by caesarean section	64%	5 - 15%	8		
Proportion of low birth weight deliveries (<2500g)	0%	< 15%	Ø		
Maternal mortality					
Number of maternal deaths reported	0				
% of maternal deaths investigated within 48 hours		100%			

Legend:

met

et data with care

0

100

	Indicator	Standard
Overall case fatality rate	0%	
Proportion of deaths within 24 hours of admission	0%	
Referral		
Total referral rate		0

Postnatal care	Indicator	Standard	
Coverage of postnatal care	84%	≥ 90%	A
Family Planning			
Contraceptive prevalence rate	1%		
Sexual and Gender-based Violence			
Incidence of rape (reported cases/10,000/year)*	0		
% of rape survivors who received PEP^{**} < 72 hours		100%	
% of rape survivors who received ECP*** < 120 hours		100%	
% of rape survivors who received STI**** prophylaxis < 2 wks		100%	
*Only includes rapes reported at health facilities **Post-exposure prop	hvlaxis ***Emergeno	v contraceptive pil	I.

****Sexually transmitted infection



View interactive maps and statistics online http://twine.unhcr.org





