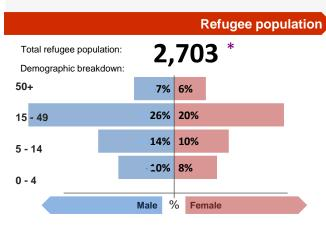
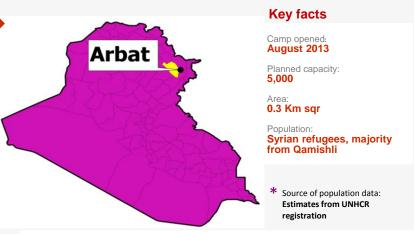
Week 02 | 5 - 11 January 2014





ndicators at a glance	Indicator	Standard
1 Health utilisation rate	4.9	1 - 4
Number of consultations per clinician per day	12	< 50
Proportion of first time antenatal visits made < 1st trimester	N/A	≥ 90%
4 Measles vaccination rate	N/A	> 95%
Full vaccination rate	N/A	> 95%
Crude Mortality Rate (CMR) (/1000/month)	0.0	< 1.5
7 Under-five Mortality Rate (U5MR) (/1000/month)	0.0	< 3.0
Neonatal Mortality Rate (NNMR) (/1000 livebirths)	0.0	< 40

Notes

HIGHLIGHTS

Health utilisation, slightly elevated.

A high proportion of cases present with upper respiratory infections.

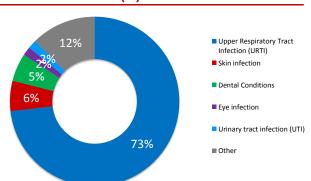
This public health profile for Arbat refugee camp is compiled from health data obtained from reporting agencies. Data is collected using standardised Health Information System (HIS) data collection and reporting tools and aims to be as accurate as possible.

Agencies reporting:

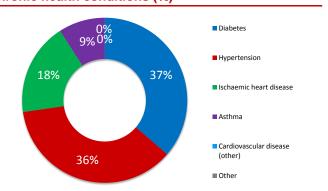
DOH - Sulaymaniyah

Morbidity

Acute health conditions (%)



Chronic health conditions (%)



Top 5 acute health conditions

	% morbid	ity	# of cases
1 Upper Respiratory Tract Infection (URTI)		73%	177
2 Skin infection		6%	14
3 Dental Conditions		5%	13
4 Eye infection		2%	4
5 Urinary tract infection (UTI)		2%	4
- Other		12%	30

Top 5 chronic health conditions

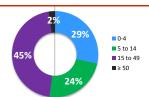
	% morbidity	# of cases
1 Diabetes	36%	4
2 Hypertension	36%	4
3 Ischaemic heart disease	18%	2
4 Asthma	9%	1
5 Cardiovascular disease (other)	0%	0
- Other	0%	0

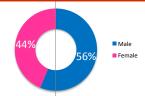
by gender

■ Female

Breakdown of acute health conditions


by age by gender





Breakdown of chronic health conditions

by age



Public Health					
Health Impact	Indicator	Standard	Outbreak Alert and Response	Indicator	Standard
Crude Mortality Rate (CMR) (/1000/month)	0.0	< 1.5	Number of outbreaks reported	0	
Under-five Mortality Rate (U5MR) (/1000/month)	0.0	< 3.0	% of outbreaks investigated within 48 hours		100%
Neonatal Mortality Rate (NNMR) (/1000 livebirths)	0.0	< 40	Laboratory		
			Number of laboratory samples	0	
Access and utilization			Immunization		
No. of health facilities	1.0	1:<10,000	Measles vaccination rate	N/A	> 95%
Total number of consultations	255		Full vaccination rate	N/A	> 95%
Health utilisation rate	4.9	1 - 4	Program drop-out rate	N/A	< 10%
No. of consultations per trained clinician per day	12	< 50	Vaccine wastage rate	N/A	< 8%
Reproductive health			Sexual and gender-based violence		
Proportion of first time antenatal visits made < 1st trimeste	er N/A	≥ 90%	Incidence of reported rape	0.0	

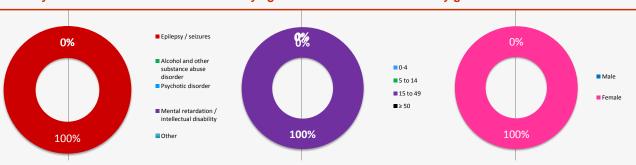
Top 3 Mental health conditions

Top 3 injuries

% mod	rbidity	# of cases			% morbidity	# of cases	
1 Epilepsy / seizures	100%	1	1	Injury (intentional)	100%	1	
2 Alcohol and other substance abuse disorder	0%	0	2	Injury (unintentional)	0%	0	
3 Psychotic disorder	0%	0	3	Burns	0%	0	
- Other	0%	0	_	Other	0%	0	

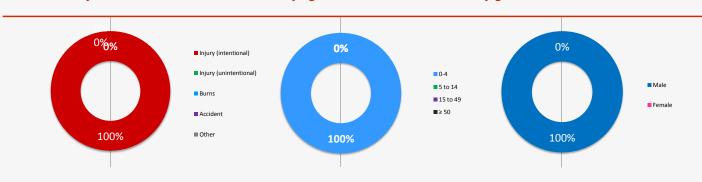
Breakdown of mental health conditions

By cause By age By gender



Breakdown of injuries

By cause By gender By age



We gratefully acknowledge the support of the following agencies:













