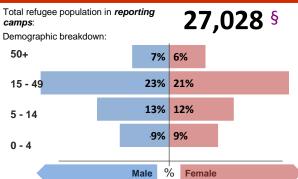
Refugee population





Key facts

Estimated total population living in Erbil camps: **27,028** §

*Camps reporting health data:

Kawergosk Qushtapa Darashakran **Basirma**

Population:

Syrian refugees

Source of population data: Estimates from UNHCR registration

ndicators at a glance	Indicator	Standard
1 Health utilisation rate	7.3	1 - 4
2 Number of consultations per clinician per day	59	< 50
Proportion of first time antenatal visits made < 1st trimester	N/A	≥ 90%
4 Measles immunisation coverage	113%	> 90%
Polio III immunisation coverage	93%	> 90%
6 Crude Mortality Rate (CMR) (/1000/month)	0.0	< 1.5
7 Under-five Mortality Rate (U5MR) (/1000/month)	0.0	< 3.0
Neonatal Mortality Rate (NNMR) (/1000 livebirths)	0.0	< 40

Notes

This public health profile for Erbil camps is compiled from health data obtained from reporting agencies. Data is collected using standardised Health Information System (HIS) data collection and reporting tools and aims to be as accurate as possible.

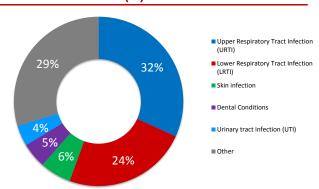
Agencies reporting:

MSF

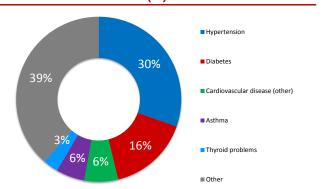
DOH - Erbil

Morbidity

Acute health conditions (%)



Chronic health conditions (%)



Top 5 acute health conditions

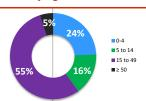
	% morbidity		# of cases
1 Upper Respiratory Tract Infection (URTI)		32%	1,060
2 Lower Respiratory Tract Infection (LRTI)		24%	793
3 Skin infection		6%	199
4 Dental Conditions		5%	161
5 Urinary tract infection (UTI)		4%	132
- Other		30%	990

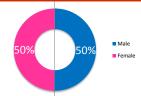
Top 5 chronic health conditions

	% morbidity	# of cases
1 Hypertension	30%	92
2 Diabetes	16%	48
3 Cardiovascular disease (other)	7%	20
4 Asthma	6%	17
5 Thyroid problems	3%	9
- Other	39%	117

Breakdown of acute health conditions

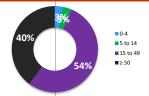
by age by gender

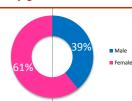




Breakdown of chronic health conditions

by age by gender





Public Health Standard **Outbreak Alert and Response** Standard **Health Impact** Crude Mortality Rate (CMR) (/1000/month) 0.0 < 1.5 Number of outbreaks reported 0 Under-five Mortality Rate (U5MR) (/1000/month) 0.0 < 3.0 % of outbreaks investigated within 48 hours N/A 100% Neonatal Mortality Rate (NNMR) (/1000 livebirths) 0.0 < 40 **Routine immunization** BCG immunisation coverage > 90% 68% DPT 1 immunisation coverage > 90% Access and utilization 73% No. of health facilities 1.0 1:<10,000 Measles immunisation coverage 113% > 90% Total number of consultations 3,814 Polio III immunisation coverage > 90% 93% Health utilisation rate 1 - 4 MMR immunisation coverage > 90% 7.3 110% No. of consultations per trained clinician per day Vitamin A coverage > 90% 59 < 50 102% Reproductive health Sexual and gender-based violence Proportion of first time antenatal visits made < 1st trimester ≥ 90% Incidence of reported rape N/A 0.0

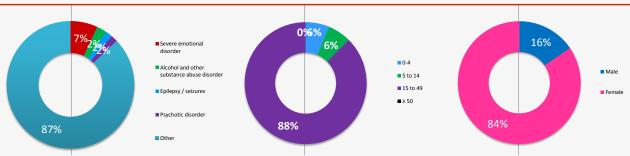
Top 3 Mental health conditions

Top 3 injuries

% mor	bidity	# of cases			% morbidity	# of cases
1 Severe emotional disorder	7%	8	1	Injury (unintentional)	40%	24
2 Alcohol and other substance abuse disorder	3%	3	2	Burns	25%	15
3 Epilepsy / seizures	2%	2	3	Accident	10%	6
- Other	89%	103		Other	25%	15

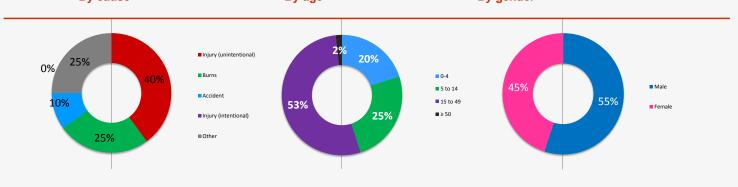
Breakdown of mental health conditions

By cause By age By gender



Breakdown of injuries

By age By gender By cause



We gratefully acknowledge the support of the following agencies:













