Key facts

Camp opened: August 2013

Planned capacity:

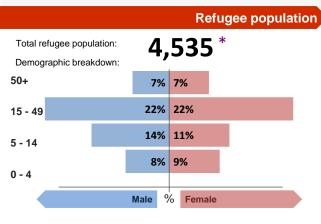
7.860

Area: 0.43 Km sqr

Population:

Syrian refugees, majority from Qamishli, Diralok and Hassaka

Source of population data: Estimates from UNHCR registration





Notes

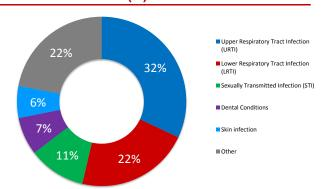
This public health profile for Qushtapa refugee camp is compiled from health data obtained from reporting agencies. Data is collected using standardised Health Information System (HIS) data collection and reporting tools and aims to be as accurate as possible.

Qushtapa camp

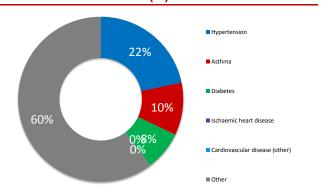
DOH - ERBIL

Morbidity

Acute health conditions (%)



Chronic health conditions (%)



Top 5 acute health conditions

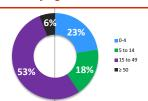
	% morbidity	# of cases
1 Upper Respiratory Tract Infection (URTI)	32%	252
2 Lower Respiratory Tract Infection (LRTI)	22%	171
3 Sexually Transmitted Infection (STI)	11%	86
4 Dental Conditions	7%	57
5 Skin infection	6%	48
- Other	22%	174

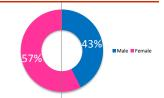
Top 5 chronic health conditions

	% morbidity	# of cases
1 Hypertension	22%	17
2 Asthma	10%	8
3 Diabetes	8%	6
4 Ischaemic heart disease	0%	0
5 Cardiovascular disease (other)	0%	0
- Other	60%	47

Breakdown of acute health conditions

by age by gender



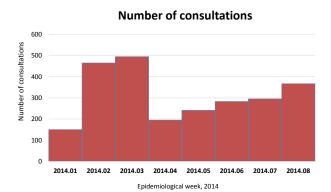


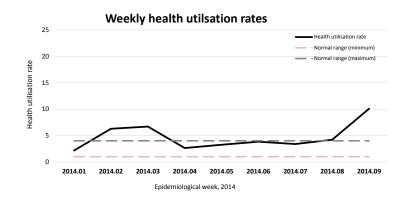
Breakdown of chronic health conditions

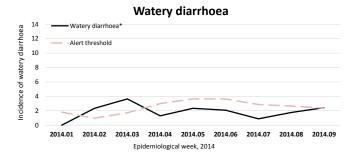
by age by gender

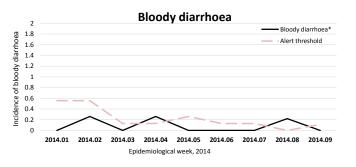


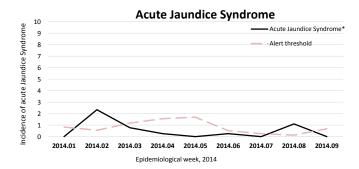
Trends since January 2014

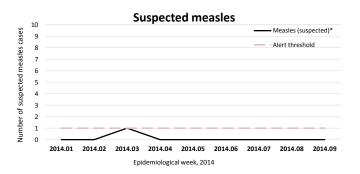


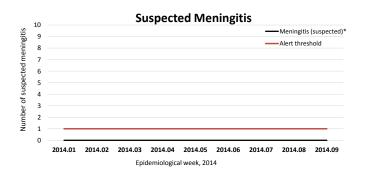


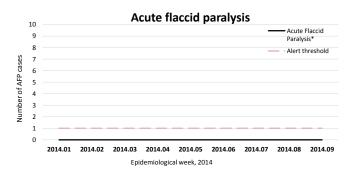


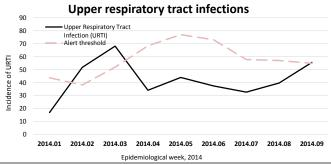


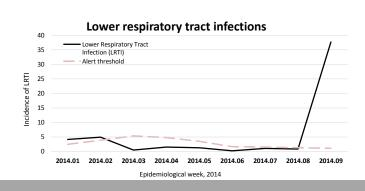












Public Health Indicator Standard **Outbreak Alert and Response** Standard **Health Impact** Crude Mortality Rate (CMR) (/1000/month) 0.0 < 1.5 Number of outbreaks reported 0 Under-five Mortality Rate (U5MR) (/1000/month) 0.0 < 3.0 % of outbreaks investigated within 48 hours N/A 100% Neonatal Mortality Rate (NNMR) (/1000 livebirths) 0.0 < 40 **Routine immunization** BCG immunisation coverage > 90% 116% DPT 1 immunisation coverage > 90% Access and utilization 51% No. of health facilities 1.0 1:<10,000 Measles immunisation coverage 116% > 90% 879 Polio III immunisation coverage > 90% 68% Health utilisation rate 10.1 1 - 4 MMR immunisation coverage > 90% 82% No. of consultations per trained clinician per day Vitamin A coverage > 90% 147 < 50 108% Reproductive health Sexual and gender-based violence Proportion of first time antenatal visits made < 1st trimester ≥ 90% Incidence of reported rape N/A 0.0

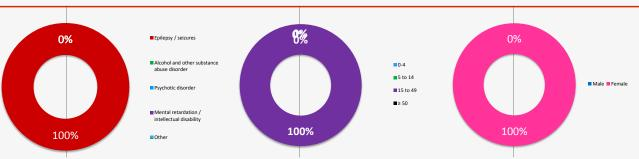
Top 3 Mental health conditions

Top 3 injuries

% mo	rbidity	# of cases			% morbidity	# of cases	·
1 Epilepsy / seizures	100%	1	1 Bu	urns	75%	9	
2 Alcohol and other substance abuse disorder	0%	0	2 Inj	jury (unintentional)	17%	2	
3 Psychotic disorder	0%	0	3 Ac	ccident	8%	1	
- Other	0%	0	- Ot	ther	0%	0	

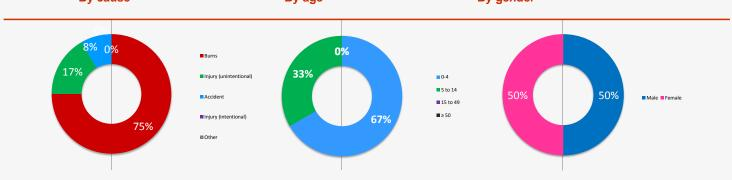
Breakdown of mental health conditions

By cause By age By gender



Breakdown of injuries

By cause By age By gender



We gratefully acknowledge the support of the following agencies:













