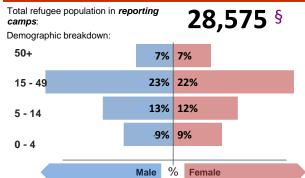
Week 11 | 9 - 15 March 2014

Refugee population





Key facts

Estimated total population living in Erbil camps: **28,575** §

*Camps reporting health data:

Kawergosk Qushtapa Darashakran **Basirma**

Population:

Syrian refugees

Source of population data: Estimates from UNHCR registration

ndicators at a glance	Indicator	Standard
1 Health utilisation rate	6.0	1 - 4
2 Number of consultations per clinician per day	50	< 50
Proportion of first time antenatal visits made < 1st trimester	N/A	≥ 90%
4 Measles immunisation coverage	116%	> 90%
Polio III immunisation coverage	91%	> 90%
6 Crude Mortality Rate (CMR) (/1000/month)	0.0	< 1.5
7 Under-five Mortality Rate (U5MR) (/1000/month)	0.0	< 3.0
8 Neonatal Mortality Rate (NNMR) (/1000 livebirths)	0.0	< 40

Notes

This public health profile for Erbil camps is compiled from health data obtained from reporting agencies. Data is collected using standardised Health Information System (HIS) data collection and reporting tools and aims to be as accurate as possible.

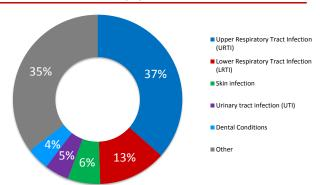
Agencies reporting:

MSF

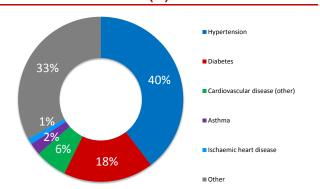
DOH - Erbil

Morbidity

Acute health conditions (%)



Chronic health conditions (%)



Top 5 acute health conditions

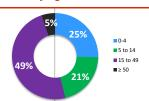
	% morbidity	# of cases
1 Upper Respiratory Tract Infection (URTI)	37%	1,055
2 Lower Respiratory Tract Infection (LRTI)	13%	375
3 Skin infection	6%	180
4 Urinary tract infection (UTI)	5%	134
5 Dental Conditions	4%	125
- Other	35%	1,019

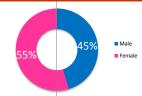
Top 5 chronic health conditions

	% morbidity	# of cases
1 Hypertension	40%	101
2 Diabetes	18%	45
3 Cardiovascular disease (other)	6%	16
4 Asthma	2%	6
5 Ischaemic heart disease	1%	3
- Other	33%	84

Breakdown of acute health conditions

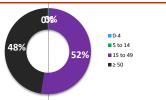
by age by gender

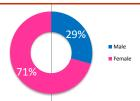




Breakdown of chronic health conditions

by gender by age





Public Health Standard **Outbreak Alert and Response** Standard **Health Impact** Crude Mortality Rate (CMR) (/1000/month) 0.0 < 1.5 Number of outbreaks reported 0 Under-five Mortality Rate (U5MR) (/1000/month) 0.0 < 3.0 % of outbreaks investigated within 48 hours N/A 100% Neonatal Mortality Rate (NNMR) (/1000 livebirths) 0.0 < 40 **Routine immunization** BCG immunisation coverage > 90% 63% DPT 1 immunisation coverage > 90% Access and utilization 69% No. of health facilities 1.0 1:<10,000 Measles immunisation coverage 116% > 90% 3,273 Polio III immunisation coverage > 90% 91% Health utilisation rate 1 - 4 MMR immunisation coverage > 90% 6.0 111% No. of consultations per trained clinician per day Vitamin A coverage > 90% 50 < 50 103% Reproductive health Sexual and gender-based violence Proportion of first time antenatal visits made < 1st trimester ≥ 90% Incidence of reported rape N/A 0.0

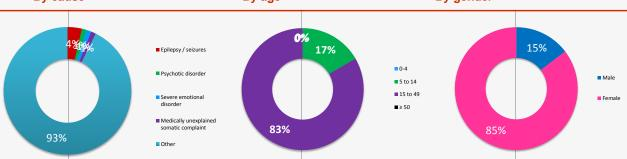
Top 3 Mental health conditions

Top 3 injuries

	% morbidity	# of cases		% morbidity # of cases
1 Epilepsy / seizures	4%	3	1 Injury (unintentional)	65% 31
2 Psychotic disorder	1%	1	2 Burns	19% 9
3 Severe emotional disorder	1%	1	3 Accident	8% 4
- Other	94%	77	- Other	8% 4

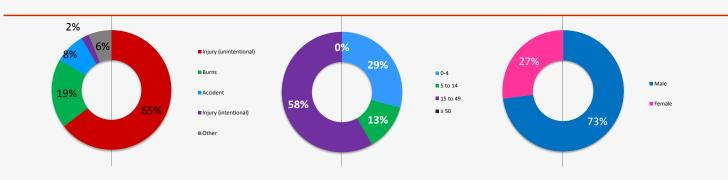
Breakdown of mental health conditions

By cause By age By gender



Breakdown of injuries

By cause By age By gender



We gratefully acknowledge the support of the following agencies:













