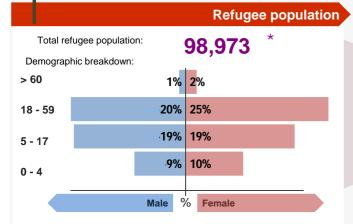

Week 11 8 March - 14 March 2014



Za'atri | Jordan





Notes

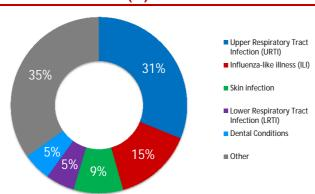
This public health profile for Za'atri refugee camp is compiled from health facility data from the following partners:

- IMC Clinic
- JHAS Clinic
- Jordan Italian Field Hospital MDM Clinics 1 and 2
- **Moroccan Field Hospital**
- Saudi Clinic

Data is collected using standardised Health Information System (HIS) data collection and reporting tools and aims to be as accurate as possible.

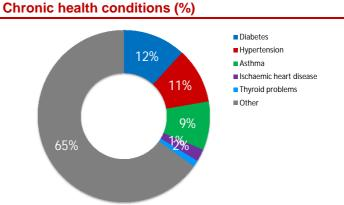
Morbidity

Acute health conditions (%)



Top 5 acute health conditions

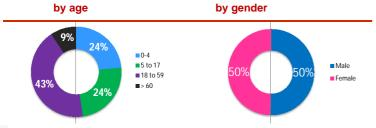
	% morbidity	# of cases
1 Upper Respiratory Tract Infection (URTI)	31%	2,210
2 Influenza-like illness (ILI)	14%	1,022
3 Skin infection	9%	645
4 Lower Respiratory Tract Infection (LRTI)	5%	368
5 Dental Conditions	5%	376
- Other	35%	3,203



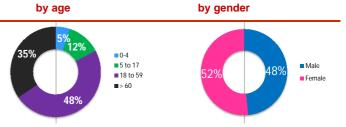
Top 5 chronic health conditions

	% morbidity	# of cases
1 Diabetes	12%	335
2 Hypertension	10%	296
3 Asthma	9%	259
4 Ischaemic heart disease	2%	66
5 Thyroid problems	1%	34
- Other	65%	1,846

Breakdown of acute health conditions



Breakdown of chronic health conditions



UNHCR gratefully acknowledges the support of the following partners:











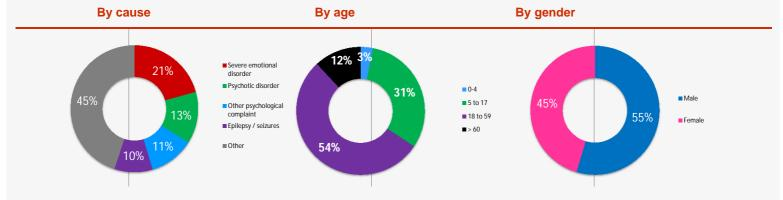




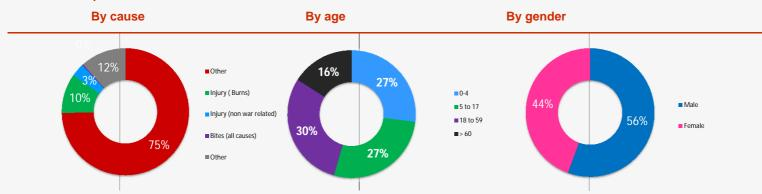
Public Health		
Health Impact	Indicator	Standard
Crude Mortality Rate (CMR) (/1000/month)	0.2	< 1.5
Under-five Mortality Rate (U5MR) (/1000/month)	0.0	< 3.0
Neonatal Mortality Rate (NNMR) (/1000 livebirths	0.0	< 40
Access and utilization		
No. of health facilities 7	1:16496 1:	< 10,000
Total number of consultations	10,543	
Health utilisation rate	5.5	1 - 4
No. of consultations per trained clinician per day	23	< 50

Outbreak Alert and Response	Indicator Standard	
Number of outbreaks reported	0	
% of outbreaks investigated within 48 hours	100%	
Laboratory		
Number of laboratory samples	444	
Immunization		
Measles vaccination rate	> 95%	0
Full vaccination rate	> 95%	•
Program drop-out rate	< 10%	•
Vaccine wastage rate	< 8%	8

Breakdown of mental health conditions



Breakdown of injuries



In-patient and referral

In-patient department	Indicator	Standard	•
Hospitalisation rate (/1000/month)	3.4	50 - 150	jin .
Bed occupancy rate	58%	> 75%	8
Mean length of stay for authorised discharges (days)	1.7		

	Indicator	Standard
Overall case fatality rate	0%	
Proportion of deaths within 24 hours of admission	0%	
Referral		
Total referral rate		0

Indicator	Standard	
38%	≥ 90%	0
15%	≥ 90%	\otimes
52%	≥ 90%	0
100%	≥ 90%	A
19%	5 - 15%	0
0%	< 15%	
0		
	100%	
	38% 15% 52% 100% 19% 0%	38% ≥ 90% 15% ≥ 90% 52% ≥ 90% 100% ≥ 90% 19% 5 - 15% 0% < 15%

Postnatal care	Indicator	Standard	
Coverage of postnatal care	53%	≥ 90%	<u> </u>
Family Planning			
Contraceptive prevalence rate	2%		
Sexual and Gender-based Violence			
Incidence of rape (reported cases/10,000/year)*	0		phr .
% of rape survivors who received PEP** < 72 hours		100%	Per
% of rape survivors who received ECP*** < 120 hours		100%	phr .
% of rape survivors who received STI**** prophylaxis < 2 wks		100%	Plan
*Only includes rapes reported at health facilities **Post-exposure propil****Sexually transmitted infection	nylaxis ***Emergency	contraceptive pill	











