

## EUROPE REFUGEES & MIGRANTS EMERGENCY RESPONSE

## NATIONALITY OF ARRIVALS TO GREECE, ITALY AND SPAIN

### January 2015 – March 2016

Based on Government data from January 2015 to March 2016

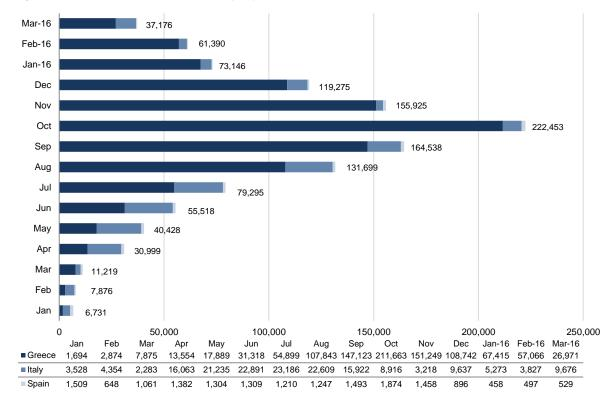
Total Arrivals in 2015 - Greece: 856,723 Italy: 153,842

Total Arrivals in 2016 (as of 31 March, 2016) - Greece: 151,452 Italy: 18,777

### Top 8 nationalities of Mediterranean Sea arrivals:

Syria Arab Republic (46.7%), Afghanistan (20.9%), Iraq (9.4%), Eritrea (3.4%), Pakistan (2.5%), Iran (2.3), Nigeria (2.2%), Somalia (1.2%)

### Figure 1. Arrivals to each country by month



Total arrivals per month include land arrivals to Spain (Ceuta and Melilla) – figures might be different from Sea Arrivals reported on data.unhcr.org/mediterranean

#### Figure 2. Total arrivals to each country by nationality

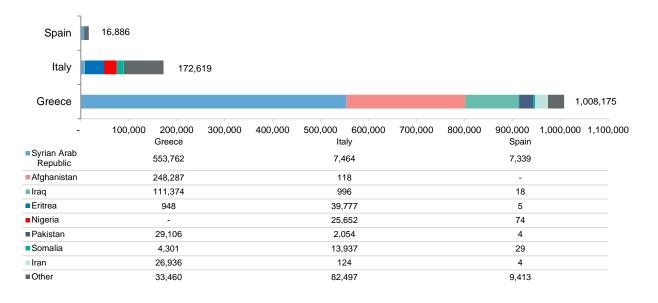
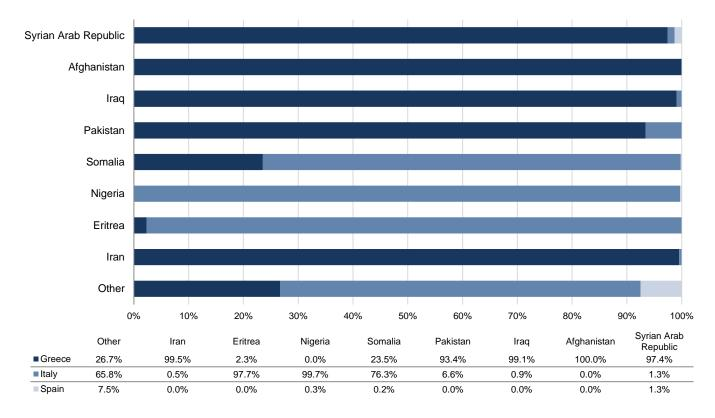


Figure 3. Top nationalities of arrivals in Greece, Italy and Spain



# GREECE

The charts below are based on figures from the Hellenic Coast Guard and Police. All figures are provisional and subject to change. Data includes sea arrivals to Greece from January 2015 to March 2016.

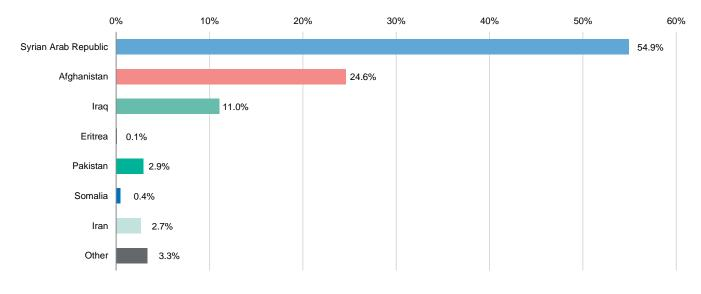
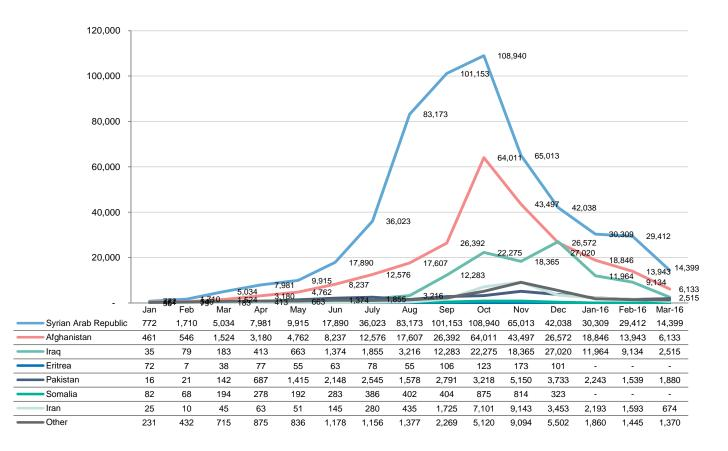


Figure 4. Percentages of nationalities arriving to Greece

### Figure 5. Greece: Trend of Monthly sea arrivals by nationality



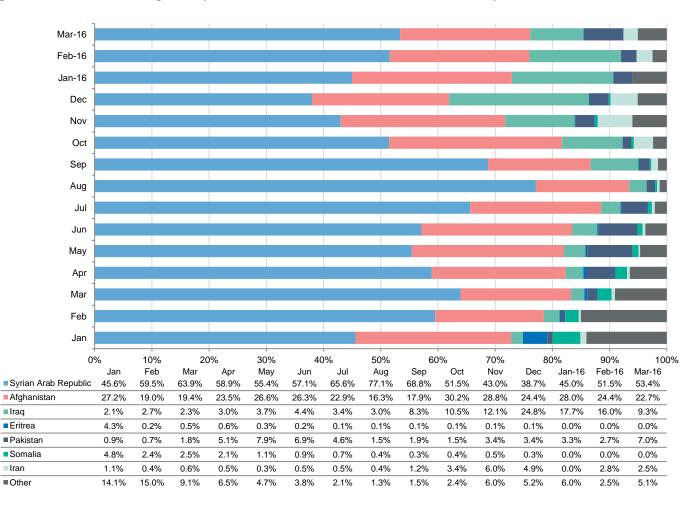
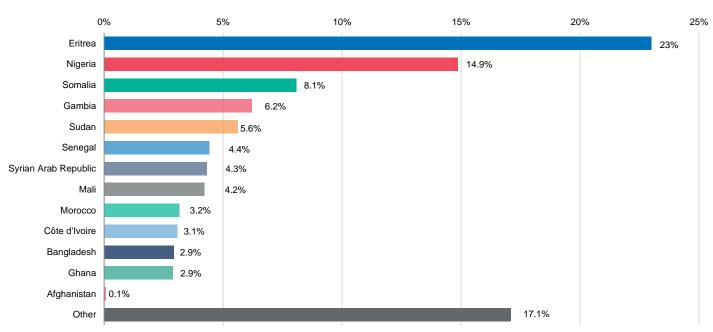


Figure 6. Greece: Percentage of top nationalities of Mediterranean sea arrivals by month

# ITALY

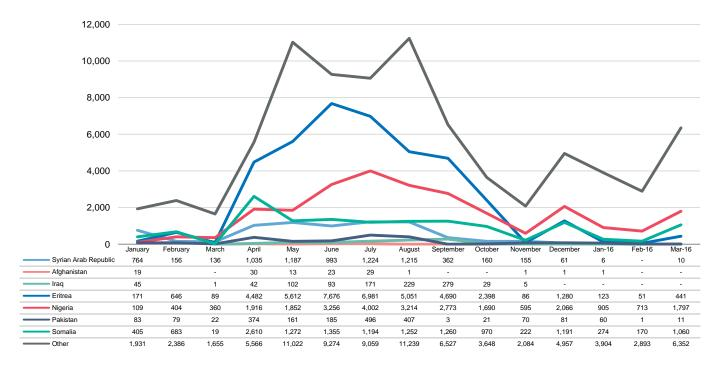
The charts below are based on figures from the Italian Ministry of Interior. All figures are provisional and subject to change. Data includes sea arrivals to Italy from January 2015 to March 2016.

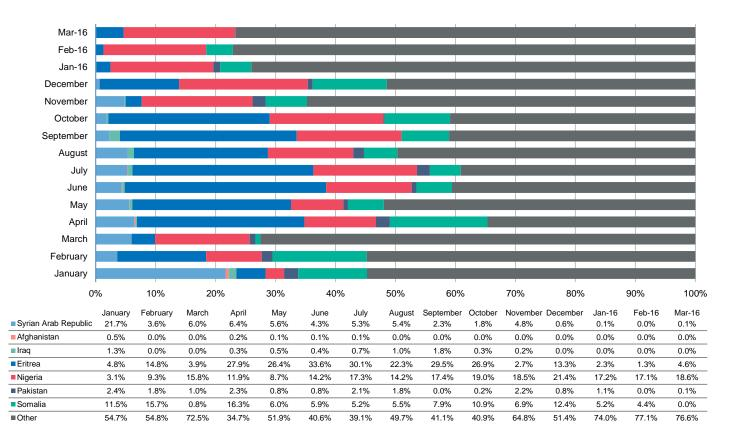


### Figure 7. Percentages of nationalities arriving to Italy

This graph includes the top nationalities of Mediterranean sea arrivals and the top 5 other nationalities of sea arrivals to Italy.

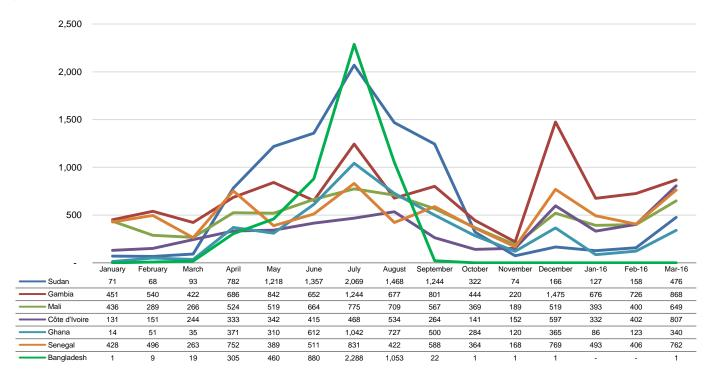
Figure 8. Italy: Trend of Top nationalities of Mediterranean sea arrivals





### Figure 9. Italy: Percentage of top nationalities of Mediterranean sea arrivals by month

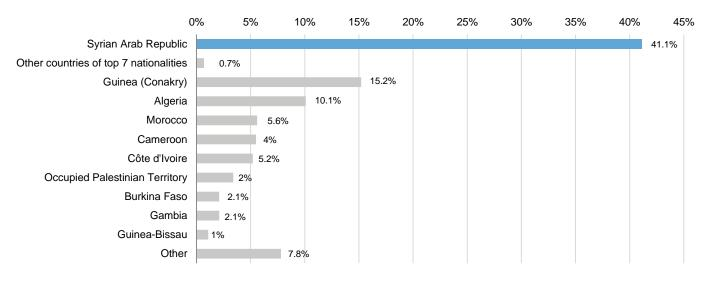
Figure 10. Italy: Trend of monthly sea arrivals of other nationalities



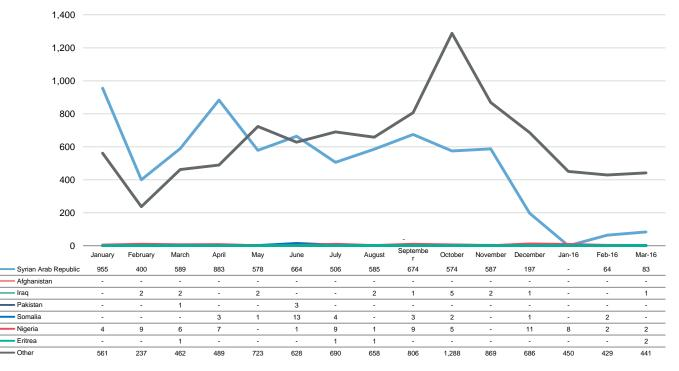
# **SPAIN**

The charts below are based on figures from the Spanish Ministry of the Interior and the Spanish Police. Arrivals to the Canary Islands have been excluded from this analysis, as they are not part of the Mediterranean refugee movement. Land arrivals to the enclaves of Ceuta and Melilla are included.

### Figure 11. Percentages of nationalities arriving to Spain



### Figure 12. Spain: Trend of the Top nationalities of Mediterranean sea arrivals







#### Sources:

Arrival figures for Greece are collected in the framework of UNHCR border activities and are provided by Hellenic Coastguard and Hellenic Police; arrival figures for Italy are provided by Italian Ministry of Interior. Arrival figures for Spain are provided by Spanish Ministry of Interior and Spanish Police. Figures are subject to future adjustment and should not be considered final.

Links: data.unhcr.org/mediterranean