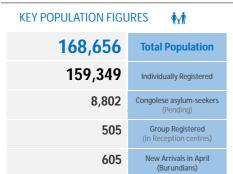
## **UNHCR Rwanda - Monthly Population Statistics**

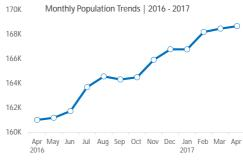
Statistics as of 30 April 2017







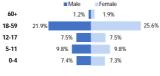
605



Location	Group Registered	Individually Registered	Total Households
Kigeme	-	19,709	3,834
Gihembe	-	12,459	2,868
Kiziba	-	17,245	3,522
Nyabiheke	-	14,341	2,786
Mugombwa	-	8,889	2,009
Kigali	-	30,240	14,100
Bugesera RC	213	-	110
Nyanza RC	98	-	52
Nyarushishi TC	7	-	5
Gatore RC	187	-	137
Huye	-	3,256	1,228
Mahama	-	53,210	18,495
Total	505	159,349	49,146

## AGE and GENDER COMPOSITION

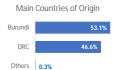


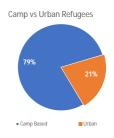


Age	0-4	5-11	12-17	18-59	60+	Total	Percentage
Female	11,578	15,644	11,997	40,791	3,019	83,029	52.1%
Male	11,870	15,660	11,983	34,873	1,934	76,320	47.9%
Total	23,448	31,304	23,980	75,664	4,953	159,349	
	14.7%	19.6%	15.0%	47.5%	3.1%	Average fan	nily size 3.3

## **COUNTRIES OF ORIGIN**

	0 - 4 yea	ars	5 - 11 y	ears	12 - 17 y	ears	18 - 59 y	ears	60+ years	6	Total
Country of Origin	F	M	F	M	F	M	F	M	F	M	Total
Afghanistan								1			1
Angola	1						4	1			6
Burundi	6,196	6,419	7,807	7,926	5,385	5,696	21,295	22,129	1,158	661	84,672
Belgium							1				1
Central African Rep.		1						1			2
Chad				1			2	3		1	7
DR Congo	5,368	5,433	7,817	7,712	6,601	6,279	19,140	12,707	1,854	1,267	74,178
Eritrea			1	1			1	10			13
Ethiopia								4			4
Guinea								1			1
Haiti		1									1
Kenya							1				1
Rwanda	12	14	17	17	11	5	345	12	7	3	443
Somalia		1	1	1		3		1		1	8
South Sudan								2			2
Tanzania	1		1	1							3
Uganda		1		1			2	1		1	6
Total	11,578	11,870	15,644	15,660	11,997	11,983	40,791	34,873	3,019	1,934	159,349





Specific Needs	Ť	%
Child at risk	581	3.2%
Disability	2,760	15.1%
Family unity	535	2.9%
Older person at risk	1,896	10.4%
Serious medical condition	3,739	20.5%
SGBV	655	3.6%
Single parent	2,234	12.2%
Legal & physical protection needs	521	2.9%
Torture	566	3.1%
Unaccompanied or separated child	2,866	15.7%
Woman at risk	1,913	10.5%
Total	18.266	

Areas of origin	Ť	%
North Kivu	64,044	86.3%
South Kivu	7,544	10.2%
Katanga	1,671	2.3%
Maniema	152	0.2%
Orientale	101	0.1%
Kinshasa	82	0.1%
Kasai Oriental	21	0.0%
Bandundu	18	0.0%
Equateur	11	0.0%
Other	534	0.7%
Total	74,178	

	Areas of origin	Ť	%
	Kirundo	36,535	43.1%
₫	Bujumbura Mairie	30,956	36.6%
Surundi	Muyinga	7,807	9.2%
≌	Ngozi	3,285	3.9%
	Karuzi	1,182	1.4%
Tom	Kayanza	941	1.1%
	Cibitoke	900	1.1%
Š	Gitega	609	0.7%
ketugees.	Ruyigi	530	0.6%
≝′	Bubanza	486	0.6%
æ.	Other	1,441	1.7%
	Total	84,672	
	* Includes asylum-seekers		

An individual may have more than one specific need

