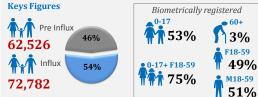
TANZANIA - Nyarugusu Camp Profile - 30 April 2017 The UN Refugee Agency Population of Concern : 135,308

UNHCR

Camp overview



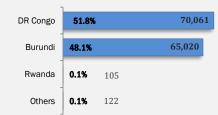
Demography



Biometrically Registered Population Growth

68,069	69,448	70,177	71,179	72,245	72,789			
34,655	35,340	35,721	36,200	36,720	36,993			
33,414	34,108	34,456	34,979	35,525	35,796			
22,581	22,901	22,809	22,944	23,011	23,267			
Nov-16	Dec-16	Jan-17	Feb-17	Mar-17	Apr-17			

Countries of Origin of Population of Concern



Average Number of New Arrivals per Day 60 +3% F18-59 49% M18-59

0-4

5-11

12-17

≥60

Burundi

DR Congo

Situation

BURUND

Kasulu

Kibondo 🔞

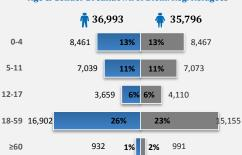
Ndut

Nyarugusu


Regio

Geita





Localites of Origin of Registered Refugees



Camp Opened: 16 November 1996

Background

The Camp was opened in November 1996 to host Persons of Concern fleeing conflicts in DRC. Prior to April 2015, the camp hosted 65,000 DRC and 2.400 Burundian Persons of Concern. 84.961 Burundians arrived between April and October 2015 were being hosted in Nyarugusu before relocation of close to 40,000 Burundian refugees to Nduta and Mtendeli between October 2015 and February 2016 respectively. The camp continues to receive Asylum Seekers mainly from DRC, amidst a resettlement process that is mainly targeting Congolese who arrived in Tanzania between 1994 and 2005.

Sector overview

APR-17

				heporting renou . waren 2017			
Sector	Indicator	Minimum Standard	Target	Ach	ieved	Actors	
СССМ	% of families receiving CRIs	100%	60%	\bigcirc	100%	MHA, TWESA	
	% of actors regularly participating in CCCM meetings		100%		79%	MINA, I WESA	
Protection	% of PoCs registered and documentation issued according to UNHCR standards	100%	100%		100%	IOM, IRC, TRCS,	
	# of individuals who received SGBV MSR support		1600	\otimes	328	TPF	
Shelter	% of households living in adequate dwellings (Transitional Shelters)		55%	\otimes	38%		
	# of Km of road constructed and maintained		37.3		35	AIRD, TWESA	
	Average camp area per person (m2)	≥3.5	≥45	\bigcirc	90		
WASH	# litres of safe drinking water per persons per day	15	20	\bigcirc	21.6		
	# people per usable tap	250 max	200	\bigcirc	106	TWESA	
	% of households with family latrines		40%	\bigcirc	59%		
Food	% of refugees receive timely monthly food assistance	100%	100%		99.9%	TWESA, WFP	
	# of refugee families assisted with cash transfer for food purchase		14000	\bigotimes	2,265	,	
Health	Crude Mortality Rate (CMR) - per 1,000 population/month	<1	< 0.7	\bigcirc	0.4		
	Consultation per clinician per day	<50	<50	\bigcirc	46	MSF-CH, TRCS	
	Under 5 Mortality Rate (U5MR) - per 1,000 population/month	<3	<1.5		1.2		
Education	% of children aged 6-14 yrs enrolled in primary education	100%	75%	\bigcirc	88%	IRC	
	% of children aged 15-18 enrolled in secondary education	100%	50%	\otimes	11%	IKU	

8,873

7.531

2016

Submission per Origin

6.000

Quota

•••• Departure

1,538

467

2017

Rwandese (0.02%)

Burundian (1.8%)

Congolese (98.2%)

Resettlement

6.844

2.289

2015

Keys Figures

Total cases

submitted

15,913

Total

departures

11,629

Current Services

Following Services are available in the camp:

One (1) Hospital, two (2) Health Centers, five (5) Health Posts; Twenty (20) Primary Schools (12 for the congolease population and 8 for the burudian population); Six (6) Secondary Schools (4 for the congolease population and 2 for the burundian population); Three (3) Youth and two (2) Women's Centers; Three (3) Food Distribution Centers; Two (2) Police Posts; One (1) Common Market; Two (2) Community based Rehabilitation Centers; 148 Solars Streets lights.

Community Organization

The camp community is organized around 3 levels of entities (Zones, Villages and Clusters) and managed by an Excutive Commit tee. We have one Leader for each community entity and a total of 783 community Leaders.

Who is doing what and where (3W)



United Nations TANZANIA Delivering as Or

318 Kiby

98

Group

64

2017

Reporting Period : March 2017

submissio

Individual

submissio

Submission per Country of Departure

Camp Phase : Emergency

6 756

2016

Canada

USA

2015