350,726

7 (M) UNHCR

Influx Population

Pre-Influx Population

Nyarugusu

Nduta

Mtendeli

Kigoma Villages

Old Settlements

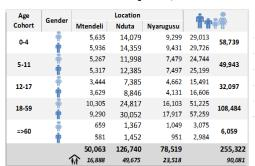
Dar es Salaam

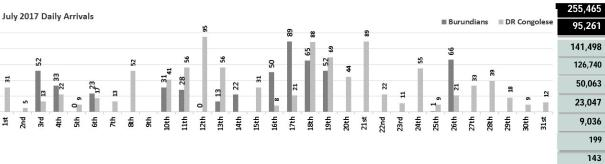
Lumasi

Total Population

LINHCR

Age and Gender Breakdown by Location (Influx Pop. - Biometric Registered)







Places of Origin (Influx Pop. - Biometric Registered)

Origin Country	Province		Ť	Ťŧ	
Burundi	Makamba	37,236	35,557	72,793	29%
	Ruyigi	22,909	25,557	48,466	19%
	Muyinga	13,127	14,409	27,536	11%
	Bururi	8,234	8,611	16,845	7%
	Rutana	8,460	9,973	18,433	7%
	Kirundo	6,657	6,709	13,366	5%
	Cankuzo	6,280	6,552	12,832	5%
	Karuzi	2,974	4,277	7,251	3%
	Gitega	2,961	3,854	6,815	3%
	Bujumbura Mairie	2,424	3,098	5,522	2%
	Ngozi	2,210	2,395	4,605	2%
	Bujumbura Rural	1,940	2,118	4,058	2%
	Kayanza	674	757	1,431	1%
	Muramvya	475	637	1,112	0%
	Cibitoke	512	562	1,074	0%
	Bubanza	413	466	879	0%
	Mwaro	144	210	354	0%
Congo DR	Sud Kivu (ADM1)	5,450	5,496	10,946	4%
	Nord Kivu	303	336	639	0%
	Katanga	133	156	289	0%
	Kinshasha	8	11	19	0%
	Kasai Oriental	0	11	11	0%
	Bas Congo	3	3	6	0%
Rwanda/Others	Butare	18	7	25	0%
	Others	3	11	14	0%
Uganda	Others		1	1	0%
T	otal	123,548	131,774	255,322	100%

Population of Concern Distribution by Arrival Period/Hosting Location

	Pre-Influx Population*								Influx Population**												
country	Nyarugusu 🛕		Dar es Salaam 🍳		Old Kigoma Settlements Villages		Pre-Influx Total			Nyarugusu		Nduta 🛕		Mtendeli 🛕		Lumasi	ln	flux Total		Total Population	
	Refugees/ Others of Concern	Asylum Seekers		Asylum Seekers		Refugees	Refugees / Others of Concern	Asylum Seekers		Refugees	Asylum Seekers	Refugees	Asylum Seekers ***	Refugees		Asylum Seekers ***	Refugees	Asylum Seekers		(Pre - in Influ	
Burundi	2,362	81	29	6	8,830	23,047	34,268	87	34,355	66,569		99,794	26,946	50,063		143	216,426	27,089	243,515	277,870	79.2%
Congo (DR)	59,661	685	29	27	56		59,746	712	60,458	1,009	10,901						1,009	10,901	11,910	72,368	20.6%
Rwanda	83		1	10			84	10	94		23						0	23	23	117	0.0%
Uganda	13		2				15	0	15		2						0	2	2	17	0.0%
Sudan	10			8			10	8	18		3						0	3	3	21	0.0%
Kenya	9						9	0	9		1						0	1	1	10	0.0%
Others	65	10	45	42	150		260	52	312		11						0	11	11	323	0.1%
	62,203	776	106	93	9,036	22.047	04 202	960	05 261	67,578	10,941	99,794	26,946	50,063	0	143	217,435	38,030	255,465	350,726	
	62,979		19	9	9,036	23,047	94,392	909	869 95,261	78,5	19	126,7	740	50,0	63						

* Arrivals prior to 1-Apr-2015

** Arrivals from 1-Apr-2015


*** Arrivals post 20-Jan-17 revocation of Prima Facie refugee status.

Refugee Camps

Refugee Transit Center

Old Settlements
Urban Refugee Location

Cumulative Arrivals (Month to Month)



The Burundi refugee situation in Tanzania began late April 2015. The months that followed saw significantly high number of persons of concern arriving in Tanzania, mainly through Kagunga, a tiny border village along Lake Tanganyika, and other entry points in Kigoma region. New arrivals were relocated to Nyarugusu camp, which was already host to 65,000 persons of concern, mainly DR Congolese. The camp quickly ran out of capacity to host DR Congoleses and the new population of Burundians, prompting the opening of a new camp, Nduta, in Kibondo district on 07-Oct-2015. A second camp, Mtendeli was also opened on 14-Jan-2016 to host the continuing new arrivals. Since Mtendeli reached its full capacity of 50,000 in mid October 2016, all Burundian new arrivals are hosted in the expanded Nduta camp. Arrivals from DR Congo and other countries continue to be hosted in Nyarugusu. The 2015 prima facie declaration for Burundian asylum seekers was revoked on 20-Jan-2017. Burundian asylum seekers arriving since then now undergo status determination processes being conducted by an ad hoc committee of the National Eligibity Committee.







































