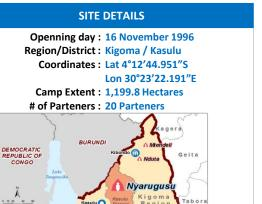
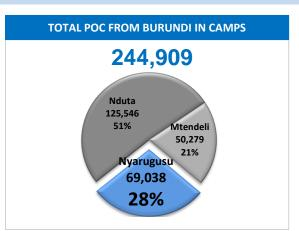
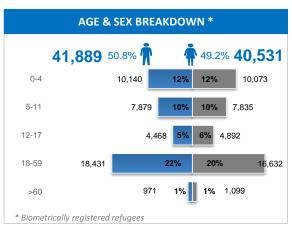


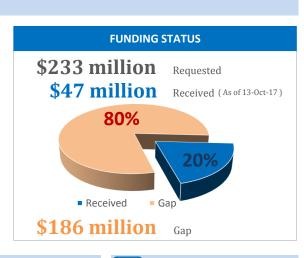


# **KEY FIGURES**











# **PROTECTION**

# of individuals who received MSR support (PSS, legal, medical and safety)

1,050 Target:

Current: 860

Target:

Current:

18% Gap/Target:

screened and registered

Gap/Target: No gap

Target reached or exceeded

% of at risk children identified

100%

100%

# **EDUCATION\***



% of children aged 6-14 yrs enrolled in primary education

75% Target:

88% Current:

Gap/Target: No gap

in secondary education

Target:

Current:

Gap/Target:

% of children aged 15-18 enrolled

50%

# **HEALTH**

Crude Mortality Rate (CMR) - per 1,000 population/month

0.7 Target:

Target:

Current:

Current: 0.4

Gap/Target: No gap

per 1,000 population/month

Under 5 Mortality Rate (U5MR) -

1.5



# **WASH**

#### # litres of safe drinking water per persons per day

20 Target:

Current: 20.0

Gap/Target: No gap

# **FOOD**

% of refugees receiving timely monthly food assistance\*

100% Target:

99.9% Current:

0.2% Gap/Target:

distributed (2,100 kcal)

Target:

Current:

UNHCR Tanzania gratefully acknowledges generous support from following partners in Nyarugu Camp

Gap/Target:

% of required food quantity

100%

28%



### **SHELTER**

% of households living in adequate dwellings (Transitional Shelters)

51% Target:

42% Current:

Gap/Target: 18%

# of educational facilities constructed or improved

2 Target:

Current:

Gap/Target: No gap

#### % of households with family latrines

43%

40% Target:

Current:

Gap/Target: No gap

UNHCR Tannzania gratefully acknowledges generous support from following donors:







Target borderline (≥75% of the target)





Gap/Target: No gap

Target not met (<75% of the target)







OXFAM





**Good Neighbors** 







**@UNHCR** 















<sup>\*</sup> Reporting Month: September 2017