





High Return A Community Profile			Gardi Ghaous, Muhmand Dara, Nangarhar								ate generated d / mm / yyyy 30/09/2012	
HRA Code				37		Completion Percentage				100%		
Country 93	anistan	Province	Nangarhar	District	930619	Muhmand Dara	UN Region	Е	East			
	1. DEMOGRAPHIC AND SOCIAL PROFILE											

NB: Figures and values in the profile only represent the population surveyed in household survey, not the total Afghanistan population, unless stated otherwise.

# <u>Summary</u>

Located approximately 50 km east of Jalalabad City on the Jalalabad-Torkham Road, Gardi Ghaous is divided into a number of sub-villages with a total population of 3,000 families of which 328 are returnees. The majority (54%) of returnee families sought asylum in neighbouring countries for periods of over five years with 39% having spent between two and five years as refugees.

Of the 682 households surveyed in Gardi Ghaous, 448 (66%) were local community households, 194 (28%) were returnee households and 40 (6%) were IDP households. The households encompass a combined total of 7,003 individuals with a gender ratio of 1.1 males for every female.

The average household size was revealed by the survey to be 10.6 persons among the local community, 9.7 persons among returnees and 8.9 persons among IDPs. Children (0-17 years) represent three-fifths of the average household size across all three groups with a gender ratio of 1.1 boys for every girl.

The elderly (aged 60+) were found to constitute 4%-5% of the total population across all three household types. Less than 2% of the population reported to be widowed with five times as many widows as widowers.

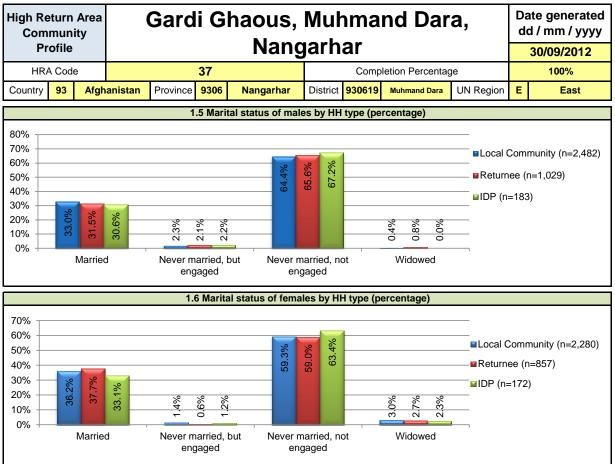
	1.1 1	ype of h	ousehol	d (HH)				1.2 Hous	ehold siz	ze and co	ompositi	on	
		71					Size of	Numbe	r of Hou	seholds	Numbe	er of Indi	viduals
							Household	LC	Ret	IDP	LC	Ret	IDP
	5 00/						1 - 3 persons	8	8	2	21	20	6
	5.9%						4 - 6 persons	64	39	9	321	207	47
							7 - 9 persons	133	55	13	1,065	431	110
28.4%				ocal Com	imunity (i	m=448)	10 - 12 pers	110	54	13	1,198	579	143
20.470	n=682	Returnee (n=194)			13 - 15 pers	87	22	2	1,244	321	30		
	11=002			etumee	(1-134)		16+ persons	46	16	1	913	328	19
				DP (n=40	)		Total	40	4,762	1,886	355		
		65.7%			·		Average household size 10.6 9.					9.7	8.9
							Average nu	mber of c	hildren (0	)-17)/HH	6.1	5.7	5.5
							Average nu	umber of	elderly (6	0+) / HH	0.5	0.4	0.4
									% childre	en (0-17)	57.8%	58.3%	61.4%
									% elde	erly (60+)	4.7%	3.8%	4.8%
	1.3 Age d	istributio	on by HH	type: M	ale		1.	4 Age dis	tribution	h by HH t	vne: Fen	nale	
	no rigo a		ge Grou		alo			l rigo ale		ge Grou		laio	
Male	0-4	5-11	12-17	18-59	60+	Total	Female	0-4	5-11	12-17	18-59	60+	Total
	440	623	373	919	127	2,482		419	569	327	870	95	2,280
LC	17.7%	25.1%	15.0%	37.0%	5.1%	100%	LC	18.4%	25.0%	14.3%	38.2%	4.2%	100%
							<u> </u>	181	196	112	341	27	857
Ret	19.3%	28.1%	12.0%	36.3%	4.3%	100%	Ret	21.1%	22.9%	13.1%	39.8%	3.2%	100%
	41 51	21	59	11	183		36	47	22	61	6	172	
IDP	22.4%	27.9%	11.5%	32.2%	6.0%	100%		20.9%	27.3%	12.8%	35.5%	3.5%	100%
	680	963	517	1,352	182	3,694		636	812	461	1,272	128	3,309
Total	18 /%	26.1%	1/ 0%	36.6%	1 9%	100%	Total	10.2%	24 5%	13.0%	38 /1%	3.0%	100%

18.4% 26.1% 14.0% 36.6% 4.9% **100%** 

19.2% 24.5% 13.9% 38.4% 3.9% **100%** 













UNHCR	Baseline Survey of R	Refugee H	igh Retur	nee Area	s in Afg	hanistaı	ו
High Return Area Community	Gardi Gha	•		and Da	ara,	dd /	generated mm / yyyy
Profile		Nang	arnar			30	/09/2012
HRA Code	37			pletion Perce	<u> </u>		100%
Country 93 Afgh	anistan Province 9306	Nangarhar	District 93061	9 Muhmand Da	ura UN Reg	gion E	East
		2. MIGRATIC	ON PROFILE				
HRA with 45 retu witnessed the larg since 1386 (2007/ area. Prior to 1391 Of returnee and ID all of IDP househo stated that they int All returnee house reasons due to c reasons. A furthe harassment/discrir Among IDP house reasons for havin quarter stated hara Over four-fifths of main reasons of re	holds surveyed, the year of urnee households choos lest number of IDP arriva 28), on average, approxim (2012/13), an average 4 20 households that have olds stated that they did end to remain in the area wholds had sought asylum onflict. Over two-thirds a er, over two-quarters of nination. wholds, 72.5% cited econo g fled their districts of o assment/discrimination re households stated that eturning back to Afghanis eturn. A further over one	sing to settl als with 8 ID nately 16 ret IDP househ settled in Af so voluntaril in in Pakistar also cited fa returnee h pomic reason prigin. Nearly asons as ha legal difficul tan. Further	le in Gardi P househol urnee house holds per yea ighanistan in ly. Of these n (100%) wi amily reaso households s and over y three-fifthe wing influen lties and ov , 30.9% stat	Ghaous. A ds choosin eholds per y ar have cho in the last tw , all of retu th 93.8% si ns and ove stated that two-thirds co ced their de er two-fifths ed econom	Also, the g to settle year have sen to set yo years, § rnee and tating that er two-qua t they so cited place l family re ecision to r s cited pla ic reasons	year 139 in HRA. chosen to tle in Garc 97.7% of m all of IDP they did s arters cite bught asyl e of origin easons an nove. ace of origis s as having	1 (2012/13) Prior to and settle in the li Ghaous. eturnee and households so for safety d economic um due to as the main d over two- in were the g influenced
	2.1 Year h	nouseholds se	ttled in curren	t location			
50		45					
40		$\rightarrow$					
30	2525		24			23	20
20	9			10	9		
	3	3		4	8	7	8
	1383 1384 1385 004/05) (2005/06) (2006/0 Returnee (n=15	, , ,	1387 (2008/09)	1388 (2009/10)	1389 (2010/11) (n=40)	1390 (2011/12)	1391 (2012/13)
2.2 Percentage of HH	s that settled in last 2 years a remain	nd intend to	2.3 Cour	ntries of asylu	m from whic	ch HHs have	returned
100% 80% 60% 40% 20% 0%		RET (n=6) DP (n=11)		0.0%		<ul> <li>Iran (n=0)</li> <li>Pakistan (r</li> <li>Other cound</li> </ul>	,

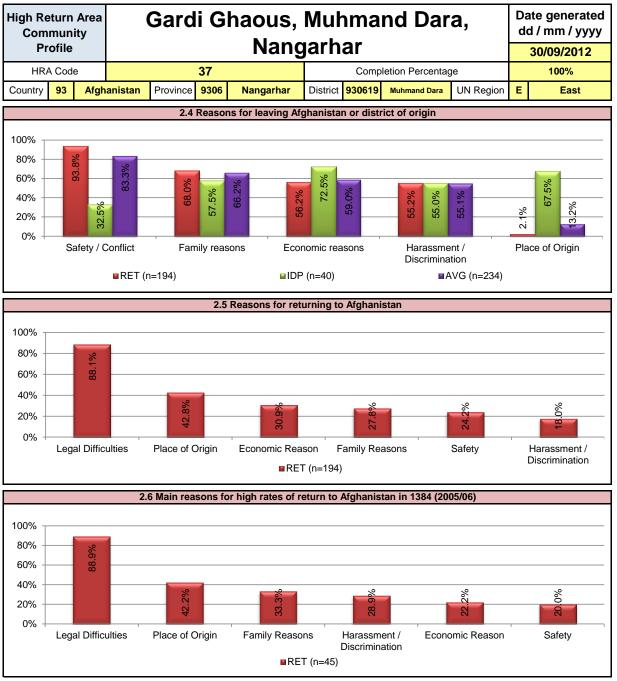
RET (n=6)

IDP (n=11)











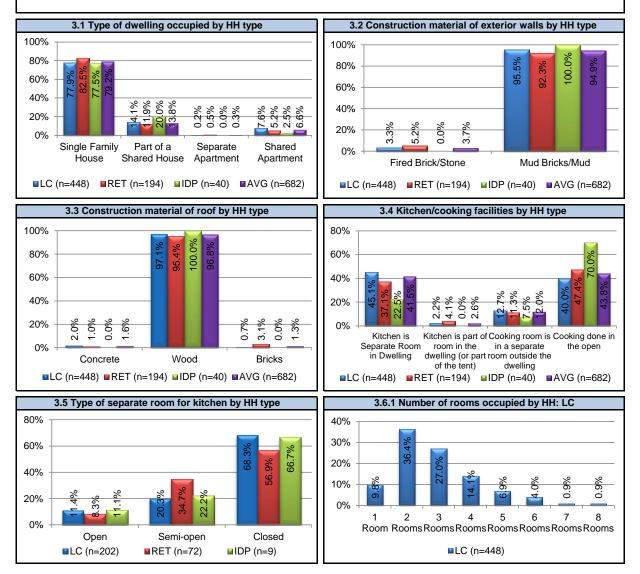


High Return Area Community Profile Gardi Ghaous, Muhmand Dara, Nangarhar									a,	de	Date generated dd / mm / yyyy 30/09/2012			
HRA	A Cod	е			37		Completion Percentage					100%		
Country 93 Afghanistan Province 9306 Nangarhar District 930619 Muhmand Dara UN Regi							UN Region	Е	East					
	3. HOUSING STATUS PROFILE													

Survey findings reveal that in the region of four-fifths of households across all three groups occupy single family homes with the majority of remaining households occupying part of a shared house or a shared apartment. Almost all dwellings were reported to be mud-brick or mud constructions with wooden roofs.

Two-room dwellings were revealed to be the most common dwelling type across all three groups with 43% of IDP households, 40% of returnee households and 36% of local community households occupying such dwellings. Three-room dwellings were the second most common dwelling type with 35% of IDP households, 27% of local community households and 21% of returnee households residing in homes with three rooms.

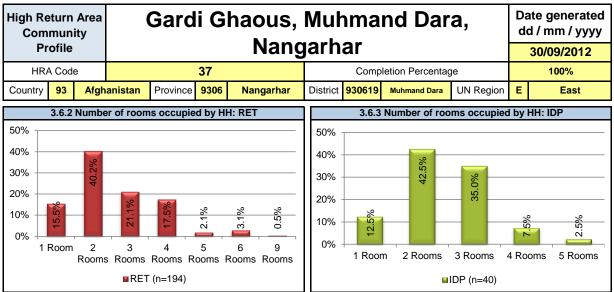
With regard to cooking facilities, 45% of local community households, 37% of returnee households and 23% of IDP households have a separate kitchen within the home. However, cooking is done in the open by the majority of IDP households (70%) and returnee households (47%), and also by 40% of local community households.

















High Retu Comm Prot	nuni		(	Gard	a,	do	ate generated d / mm / yyyy 30/09/2012						
HRA (	Code				37		Completion Percentage				100%		
Country 93 Afghanistan Province 9306 Nangarhar [							District	930619	Muhmand Dara	UN Region	Е	East	
	4. WATER, ELECTRICITY, FUEL AND SANITATION												

**Water**: Open well is the main source of water for 70.5% of local community households, 67.0% of returnee households and 67.5% of IDP households and it is located on average approximately 9 minutes away from local community, 14 minutes away from returnee and 7 minutes away from IDP households. Hand pump also provides drinking water for 24.1% of local community households, 26.3% of returnee households and 15.0% of IDP households located on average 10 minutes away from local community. Open body of water is more accessible to IDP households (17.5%) than 4.9% of local community and 6.7% of returnee households. The other important sources are bored well.

**Electricity**: Of the 682 households surveyed, a total of 510 (74.8%) reported to have had access to an electricity supply in the 30 days prior to being surveyed. Solar power was the most important source of electricity for 70.5% of local community households, 52.3% of returnee and 55.0% of IDP households. Proportionally less local community households (26.5%) have access to battery compared to returnee households (45.0%) and IDP households (40.0%). A further 1.2% of local community and 1.3% of returnee households have access to private generator (hydro) and 0.9% of local community households have access to electric grid.

**Fuel**: During the winter months, bushes, twigs/branches and straw is used by 50.6% of local community households, 43.5% of returnee households and 62.5% of IDP households. Less IDP households (15.0%) use firewood for heating compared to local community households (30.4%) and returnee households (35.2%). A further 10.5% of local community households, 5.2% of returnee and 10.0% of IDP households use animal dung for heating. Furthermore, 7.6% of local community, 13.5% of returnee and 12.5% of IDP households have no heating in the dwelling.

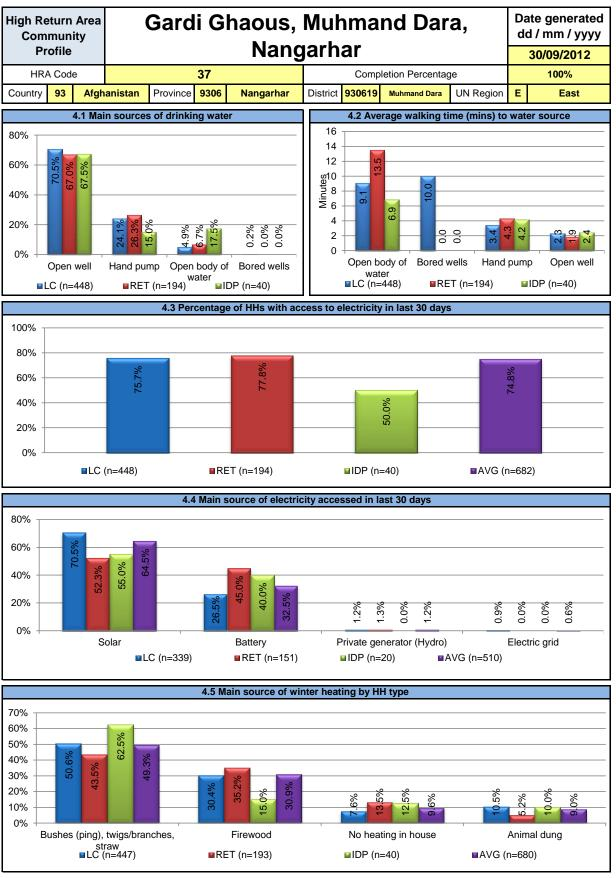
The main source of cooking fuel in past 30 days for local community (63.2%), returnee households (75.8%) and IDP households (67.5%) is Bushes (ping), twigs/branches and straw. Proportionally, more IDP households (22.5%) use firewood for cooking compared to local community households (15.8%) and returnee households (11.9%). On the other hand, 13.4% of local community uses animal dung which is higher than 7.2% of returnee and 5.0% of IDP households. Gas is also used by 7.6% of local community, 5.2% of returnee and 5.0% of IDP households.

**Sanitation**: 46.7% of local community, 50.0% of returnee and 32.5% of IDP households have access to a traditional covered latrine. A further, 24.6% of local community, 25.8% of returnee and 32.5% of IDP households use open field, bushes or sahrahi as their toilet. Proportionally more IDP households (10%) use open pit compared to local community (5.6%) and returnee households (3.1%). Dearan (not pit) is also used by 21.7% of local community households, 20.1% of returnee households and 25.0% of IDP households.

Surveyors took note of whether any garbage or pools of stagnant water were observed in close proximity to the households they interviewed. 21.0% of local community households, 16.0% of returnee households and 12.5% of IDP households didn't have any garbage near their dwellings. A further, 79.0% of local community households, 84.0% of returnee households and 87.5% of IDP households had little garbage near their dwellings. Also, over 90% of all three households didn't have any stagnant water near their dwellings. Approximately 7% of three household types had little stagnant water near their dwellings. A further, 1.1% of local community and 2.5% of IDP households had a lot of stagnant water near their dwellings.

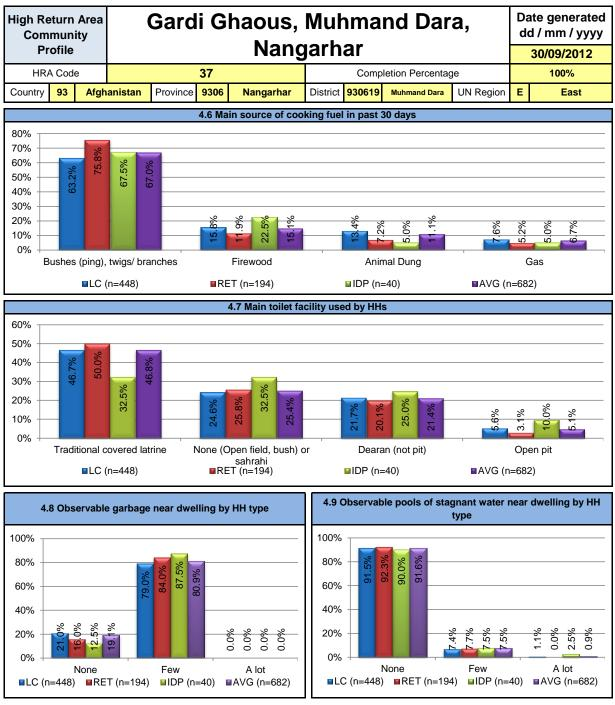












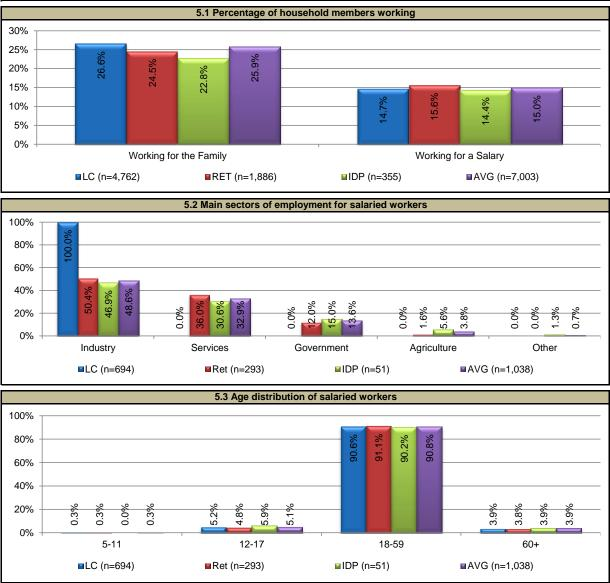




High Return Area Community Profile Gardi Ghaous, Muhmand Dara, Nangarhar									a,	Date generated dd / mm / yyyy 30/09/2012		
HRA	HRA Code						Completion Percentage					100%
Country 93 Afghanistan Province 9306 Nangarhar District 930619 Muhmand Dara							UN Region	Е	East			
	5. LABOUR & LIVELIHOODS											

According to survey findings, 26.6% of local community members, 24.5% of returnees and 22.8% of IDPs are engaged in work for the family, with females accounting for over four-fifths. A further 15.6% of returnees, 14.7% of local community members and 14.4% of IDPs reported to be working for a salary, with males accounting for over 97.0% in each group. Industry represents the main employment sector for all salaried local community members, 50.4% of returnees and 46.9% of IDPs. Returnees (36.0%) were more likely to be employed in the service sector than IDPs (30.6%). Similarly, IDPs (15.0%) were more likely to be working in the government sector than returnees (12.0%). Only 5.6% of IDPs and 1.6% of returnees reported to be working in agriculture.

Among those aged 12-17 years, 36 local community members, 14 returnees and three IDPs reported to be working. Two local community children and one returnee child aged 5-11 years were also reported to be in work.









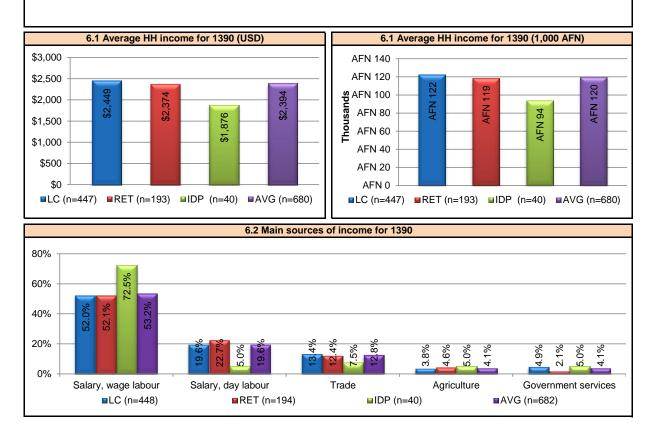
Com	High Return Area Community Profile Gardi Ghaous, Muhmand Dara, Nangarhar										do	ate generated d / mm / yyyy 30/09/2012
HRA	A Code	)			37			Comp	letion Percentag	je		100%
Country	93	Afgh	anistan	Province	9306	Nangarhar District 930619 Muhmand Dara UN Region				UN Region	Е	East
	6. HOUSEHOLD INCOME. DEBT. ASSETS AND EXPENDITURES											

**Income:** Average household income in 1390 was USD 2,449 among local community households, USD 2,374 among returnee households and USD 1,876 among IDP households. Wage labour was the primary source of income for 72.5% of IDP households, 52.1% of returnee households and 52.0% of local community households. Day labour was also a significant income source for 22.7% of returnee households and 19.6% of local community households. Remaining households all relied upon trade, agriculture and government services in varying proportions.

Average household debt was revealed to be USD 1,456 among IDP households, USD 1,299 among local community households and USD 1,234 among returnee households.

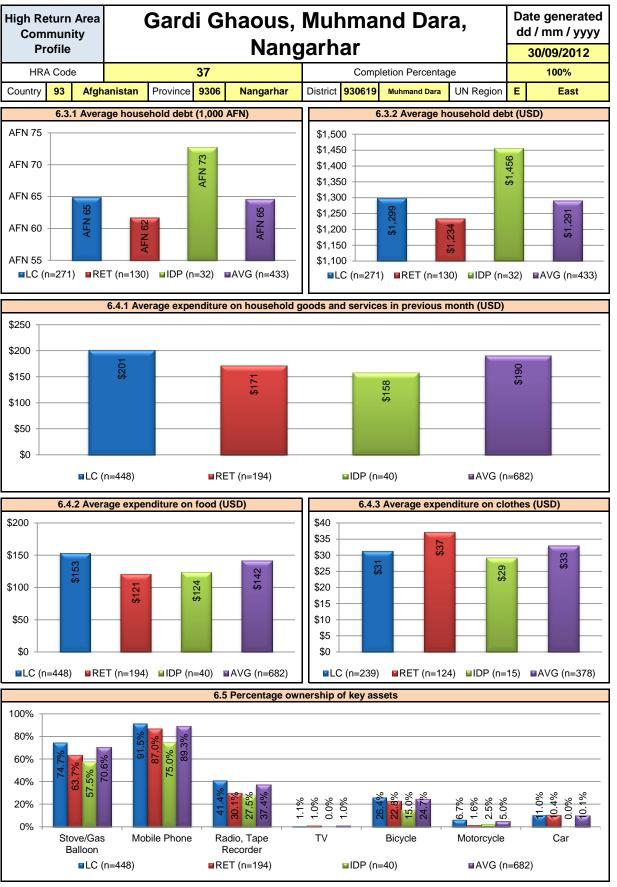
**Expenditure:** Average household expenditure in the month prior to being surveyed was USD 201 among local community households, USD 171 among returnee households and USD 158 among IDP households. A marginally larger proportion of monthly expenditure was spent on food supplies by IDP households (78.5%) than by local community (76.1%) and returnee (70.8%) households.

**Assets:** With regard to ownership of key household assets, 74.6% of local community households, 63.4% of returnee households and 57.5% of IDP households own a stove/gas balloon. A mobile telephone is owned by 91.3% of local community households, 86.6% of returnee households and 75.0% of IDP households. A radio was owned by proportionally more local community households (41.3%) than returnee (29.9%) and IDP (27.5%) households. Local community households were also more likely to own a bicycle and a motorcycle. Approximately 10.0% of local community and returnee households reported owning a car.









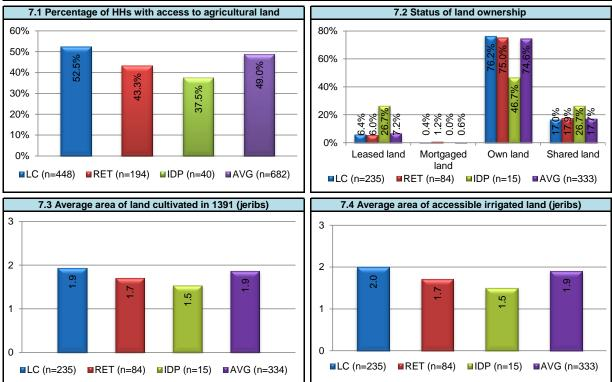




Com	High Return Area Community Profile Gardi Ghaous, Muhmand Dara, Nangarhar										do	ite generated d / mm / yyyy 30/09/2012	
HRA	A Cod	e			37		Completion Percentage				100%		
Country 93 Afghanistan Province 9306 Nangarhar District 930619 Muhmand Dara U							UN Region	Е	East				
	7. AGRICULTURE & LIVESTOCK												

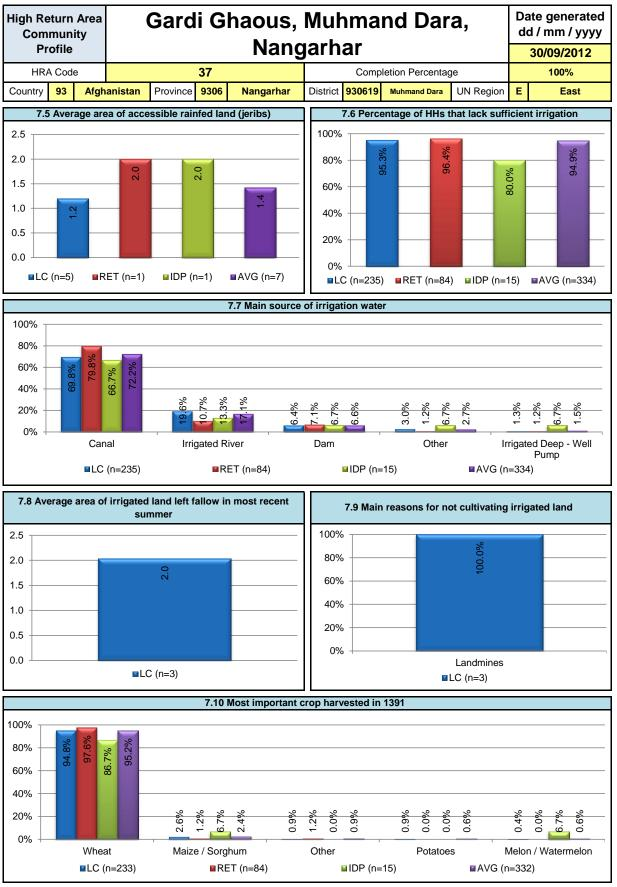
**Agriculture:** Of surveyed households, 52.5% of local community households, 43.4% of returnee households and 37.5% of IDP households have access to agricultural land. In 1391, on average, 1.9 jeribs of land were cultivated by local community households, 1.7 jeribs by returnee households and 1.5 jeribs by IDP households with access to agricultural land. The main reason for not cultivating more land was landmines. Wheat was the most important crop for 97.6% of returnee households, 94.8% of local community households and 86.7% of IDP households. Of the 682 households surveyed, only two returnee households have access to a garden plot.

**Livestock:** Some form of livestock is owned by 64.5% of local community households, 38.7% of returnee households and 35.0% of IDP households. Among households that do, cows are owned by 85.1% of local community households, 78.6% of IDP households and 72.0% of returnee households. A larger proportion of IDP households (78.6%) own cattle than do local community (60.9%) and returnee (60.0%) households. Proportionally more IDP households (57.1%) also own donkeys than local community (39.4%) and returnee (36.0%) households. A further 21.4% of IDP households own goats compared with 16.0% of returnee households and 12.5% of local community households. Only local community households (22.1%) and returnee households (17.2%) own own



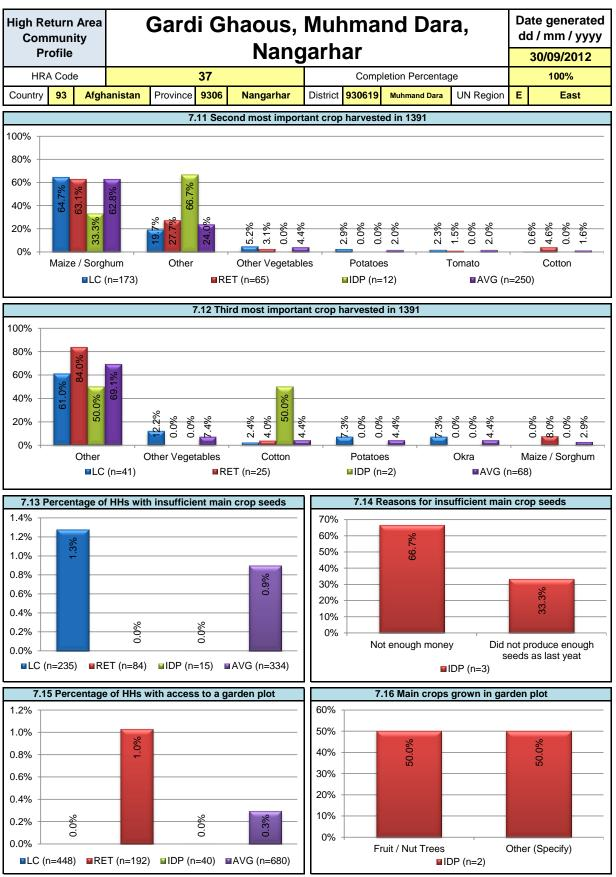








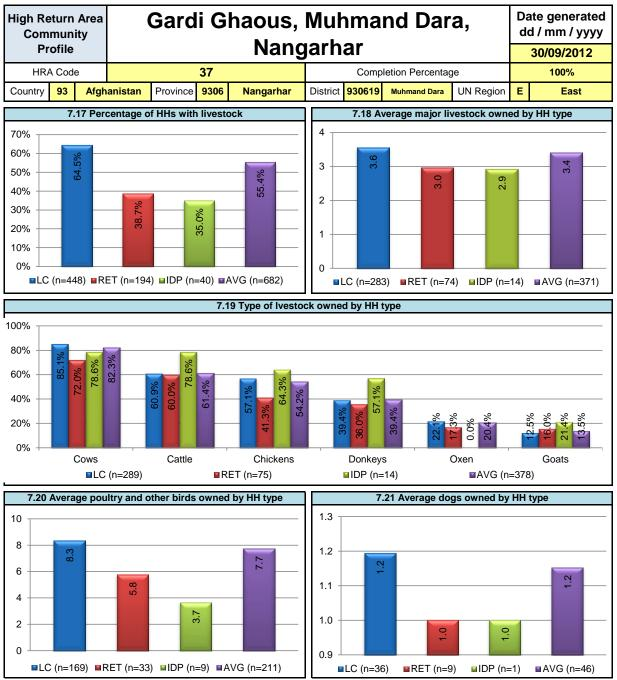






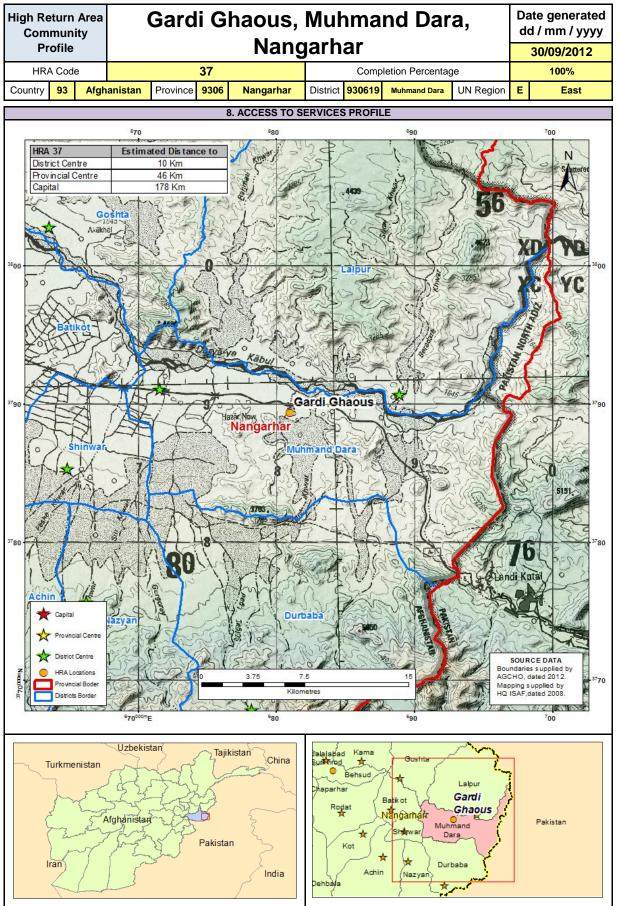












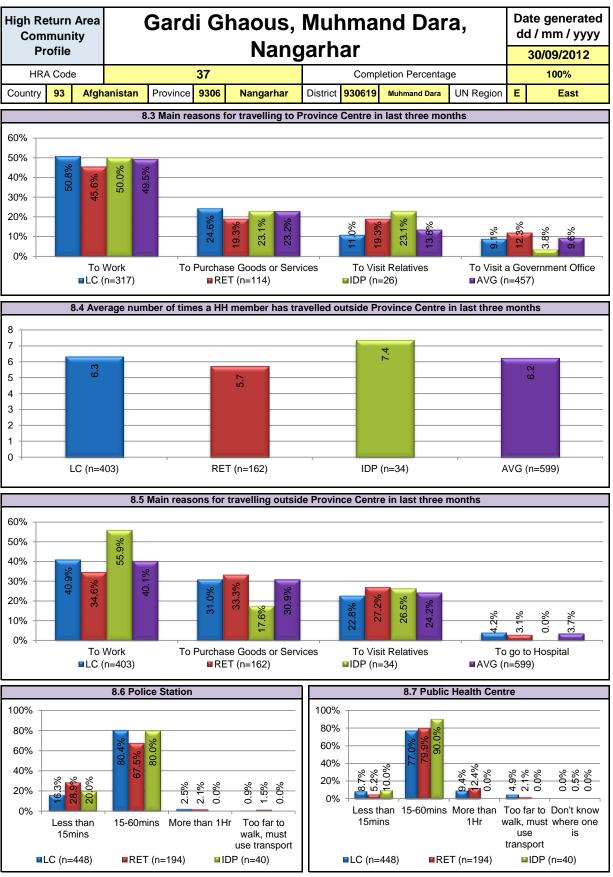




High Return Area Community Profile	Garc	Date generated dd / mm / yyyy 30/09/2012			
HRA Code		37	Completion Perce	entage	100%
	anistan Province		District 930619 Muhmand D	-	E East
		8. ACCESS TO S	ERVICES PROFILE		I I
Summary					
Centre is too far to all three househol stated that the nea Over three-quarte 90.0% of IDP hou three community nearest hospital is Over two-fifths (4: (65.0%) of IDP ho household types s	walk to. In the d types were to irest police stati rs (77.0%) of lo seholds stated groups, the nea too far to walk to 2.3%) of local of buseholds state tated their acce	last three months, the purchase goods or ston is too far to walk, ocal community house that public health ce arest private health for all household type community household d their employment ss to transport is less	eholds, four-fifths (79.9 entre is 15-60 minutes a clinic is 15-60 minutes es. Ids, two-fifths (41.5%) o area is less than 15 mi s than 15 minutes away.	elling to the Pr reover, all thre (%) of returne away. For the away and too of returnee an inutes. Vast m	rovincial Centre for e household types e households and vast majority in all o far to walk. The d over three-fifths najority of all three
located 15-60 min	•	and high schools it	or boys and girls amon	g all three no	usenoid types are
	utes far.	-	alk one way to Province Cen	-	
located 15-60 min	utes far.	-		-	
located 15-60 min	8.1 /	Average time taken to wa	alk one way to Province Cent	-	°°°°°°°°°°°°°°°°°°°°°°°°°°°°°°°°°°°°°°
located 15-60 min	د (n=448)	Average time taken to wa	alk one way to Province Cent % % % % % % % % % % % % %	tre	-681)
located 15-60 min	tes far. 8.1 م الم الم الم الم الم الم الم الم الم ال	Average time taken to wa	alk one way to Province Cent	tre	-681)

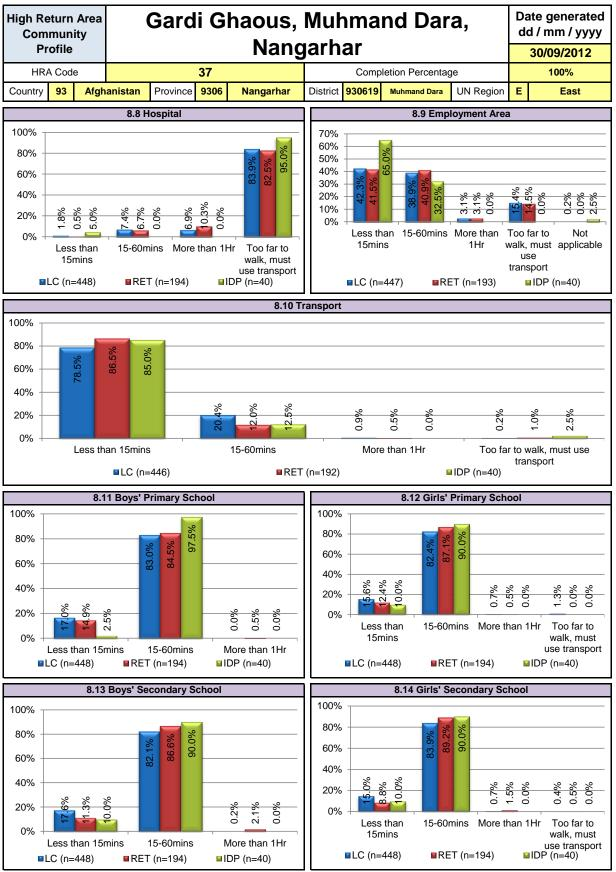






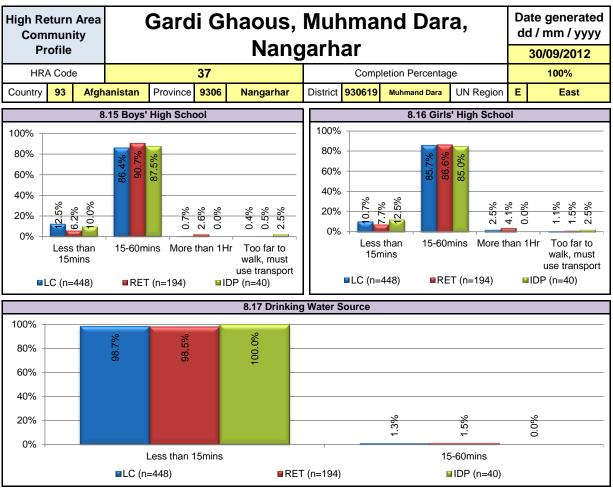


















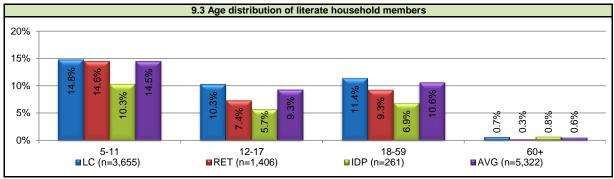
Com	High Return Area Community Profile Gardi Ghaous, Muhmand Dara, Nangarhar										do	te generated d / mm / yyyy 30/09/2012		
HRA	A Code	Э		37				Completion Percentage				100%		
Country 93 Afghanistan Province 9306 Nangarh							District	930619	Muhmand Dara	UN Region	Е	East		

Among those aged five years and over, 37.2% of the local community, 31.6% of returnees and 23.8% of IDPs reported to be literate. Of these, 56.5% of local community males, 48.4% of returnee males and 36.3% of IDP males reported to be literate. Similarly, 15.8% of local community females, 11.2% of returnee females and 10.3% of IDP females reported to be literate.

Among adults aged eighteen years and over, 86.8% of local community males, 90.9% of returnee males and 91.4% of IDP males did not achieve any school grade. Similarly, all females across local community and IDP households and 98.9% of returnee households had not achieved any school grade.

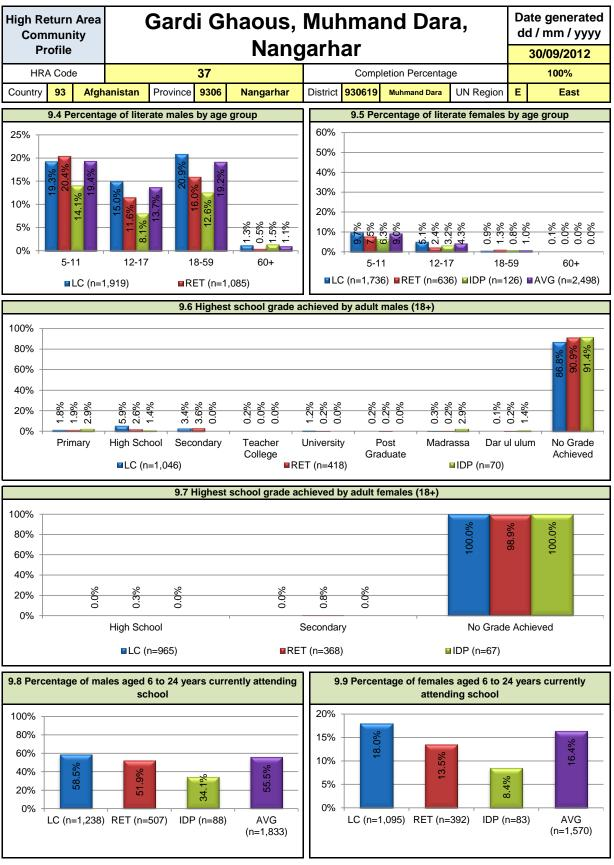
Among males aged 6 to 24 years, 58.5% of local community males, 51.9% of returnee males and 34.1% of IDPs males reported to be currently attending school. Among females aged 6 to 24 years, 18.0% of local community females, 13.5% of returnee females and 8.4% of IDP females reported to be currently attending school. The main reason for not attending school given by those aged 6 to 24 years across all three groups was because family didn't allow them. Furthermore, 22.0% of local community members, 21.1% of returnee members and 36.6% of IDP members of those aged 6 to 24 years stated that they cannot attend school because they didn't like school or didn't learn enough. A further, 9.5% of those aged 6 to 24 years across all three groups didn't attend school because child was too young.

9.1	Male litera	cy rate with	nin each age	e group by	y househo	old type	9.	2 Female li	teracy rate	within each type	n age grou	p by hous	sehold
	Male		Age Gr	oup		Total		Female		Age Gr	roup		Total
	Male	5-11	12-17	18-59	60+	TOLAI		remaie	5-11	12-17	18-59	60+	Total
	Total	503	371	918	127	1919		Total	448	325	869	94	1736
LC	Yes	371	288	401	25	1085	Ľ	Yes	169	89	16	1	275
	%	73.8%	77.6%	43.7%	19.7%	56.5%		%	37.7%	27.4%	1.8%	1.1%	15.8%
	Total	229	123	374	44	770		Total	158	111	340	27	636
REI	Yes	157	89	123	4	373	Ē	Yes	48	15	8	0	71
Ľ.	%	68.6%	72.4%	32.9%	9.1%	48.4%	œ	%	30.4%	13.5%	2.4%	0.0%	11.2%
	Total	45	21	58	11	135	_	Total	38	21	61	6	126
ПРР	Yes	19	11	17	2	49	Ъ	Yes	8	4	1	0	13
-	%	42.2%	52.4%	29.3%	18.2%	36.3%	-	%	21.1%	19.0%	1.6%	0.0%	10.3%
<u> </u>	Total	777	515	1350	182	2824		Total	644	457	1270	127	2498
ALL	Yes	547	388	541	31	1507	TH Yes	Yes	225	108	25	1	359
4	%	70.4%	75.3%	40.1%	17.0%	53.4%	4	%	34.9%	23.6%	2.0%	0.8%	14.4%



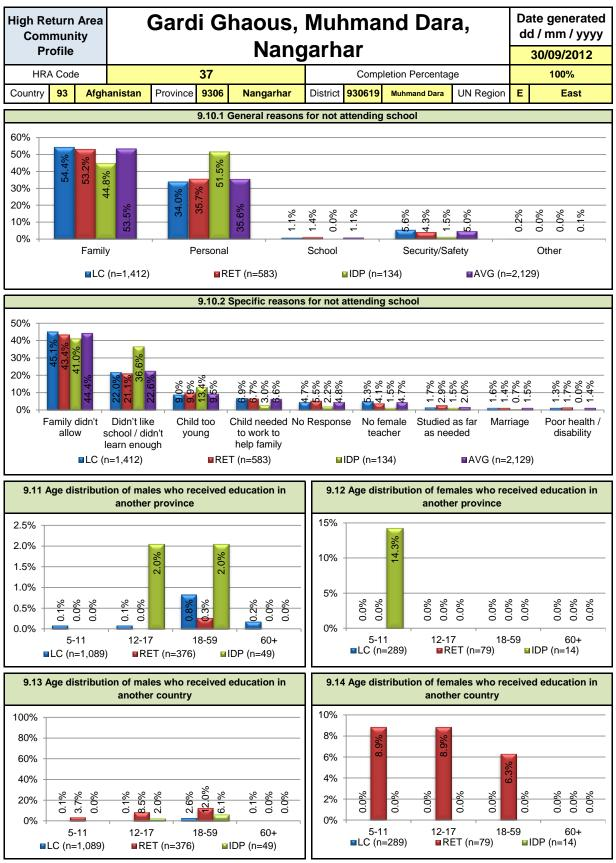














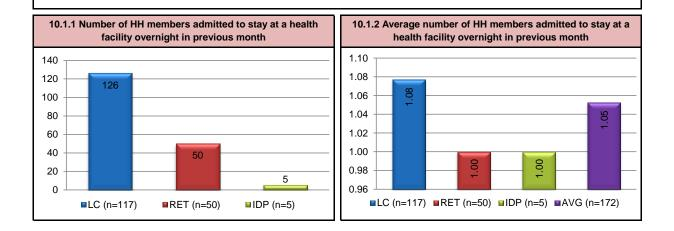


High Return Au Community Profile			Gard	i G	haous, Nang			nd Dar	a,	do	te generated d / mm / yyyy 30/09/2012	
HRA Code				37		Completion Percentage					100%	
Country 93	anistan	Province	Nangarhar	District	930619	Muhmand Dara	UN Region	Е	East			
	10 HEALTH PROFILE											

26.1% of local community households, 25.8% of returnee and 12.5% of IDP households had between one and two household members admitted to a health facility as an inpatient over the course of the previous month. Three-fifths (60.3%) of local community, two-thirds (66.5%) of returnee and over two-thirds (67.5%) of IDP households also had at least one member receive care from a health provider, a pharmacy or traditional healer without having to stay overnight. The private health facility was visited most by all three household groups, followed by the Regional Hospital. The most common reasons for seeking medical treatment by local community households were respiratory problems (26.3%), infectious problems (20.5%), digestive problems (18.7%) and psychological problems (6.7%). Similarly, for returnee households the most common reasons were respiratory diseases (25.9%), digestive problems (20.5%), and treatment of infectious problems (15.7%). Among IDP households, the main reasons for seeking medical treatment were respiratory diseases (27.3%), digestive problems (12.1%).

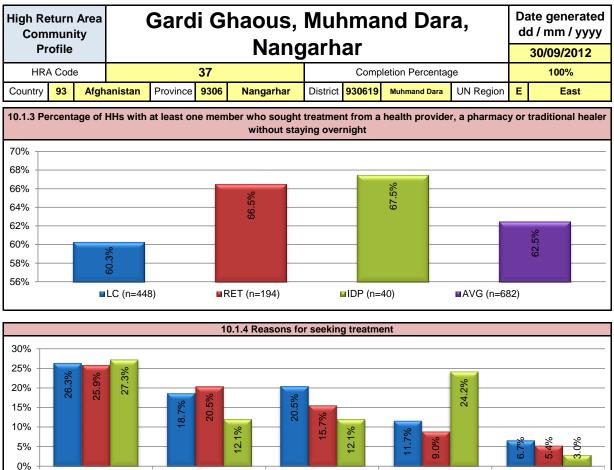
Of the 1,417 females aged 13-49 years that were included in the survey, a total of 144 were reported to be married among local community households (n=101), returnee households (n=38) and IDP households (n=5). Based on this data, the average number of births stands at 4.9 for local community females, 4.7 for returnee females and 5.4 for IDP females. Correspondingly, the average number of infant/child deaths is 0.4 for local community females, 0.4 for returnee females and 0.4 for IDP females. Of the 144 females aged 13-49 years that have given birth, 38.6% of local community females, 52.6% of returnee and 40.0% of IDP females received antenatal care during their last pregnancy with an average of 2.85 antenatal care visits per mother, and 22.0% had the assistance of a midwife during delivery.

With regard to children under the age of five, 47.9% of local community children, 54.3% of returnee children and 25.0% of IDP children have been registered with the civil authorities. Over the course of the previous month, 97.9% of local community under-fives, 94.3% of returnee under-fives and all of IDP under-fives have received a Vitamin A capsule, and 19.8% of local community children, 25.7% of returnee children and none of IDP children have suffered from diarrhea. Furthermore, 1.6% of local community children, 14.3% of returnee children, and none of IDP children have a persistent cough.

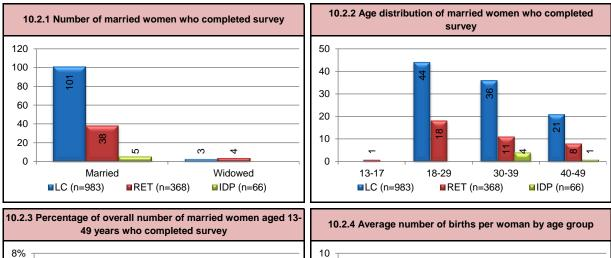








Respiratory Other illness Psyhological Digestive Infection ■LC (n=342) RET (n=166) ■IDP (n=33)



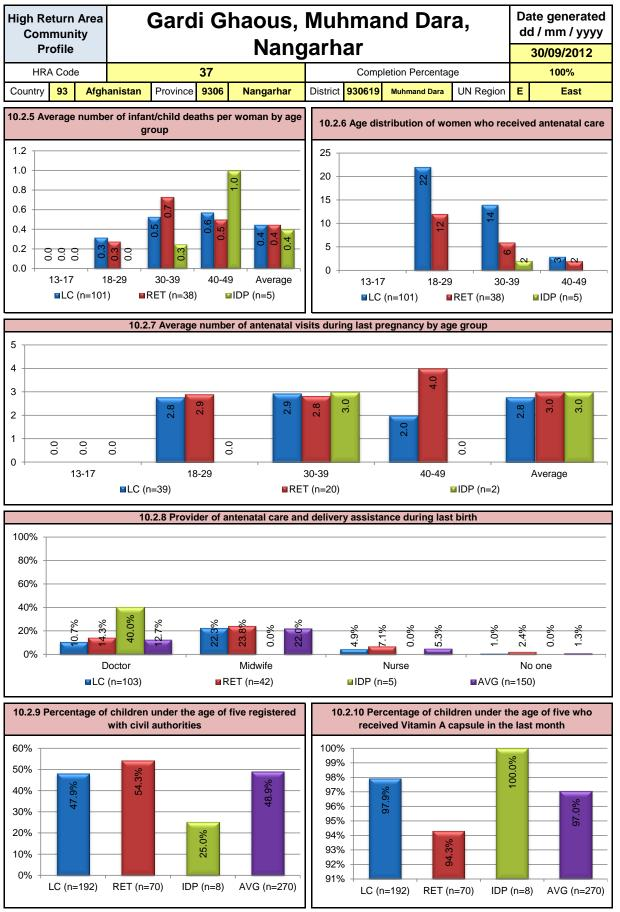
#### 10 8 6% % 6 4% c 4 2% 0.0% 0.0% 0.3% 2 0.0% 0.0 0% 0 13-17 18-29 30-39 40-49 13-17 18-29 30-39 40-49 ■LC (n=983) RET (n=368) ■IDP (n=66) ■LC (n=101) ■RET (n=38) ■IDP (n=5)



Average

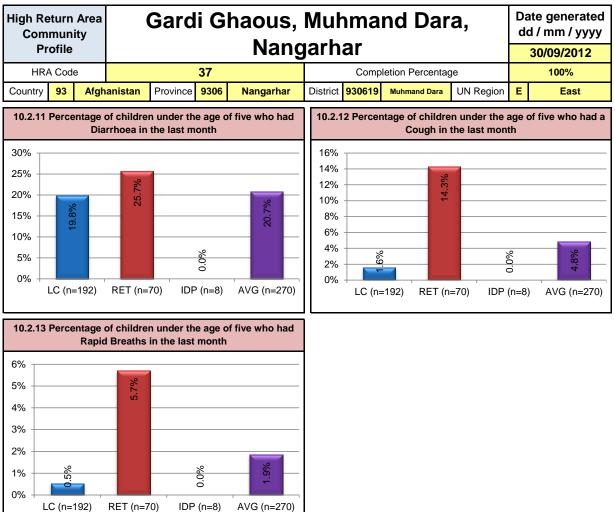
















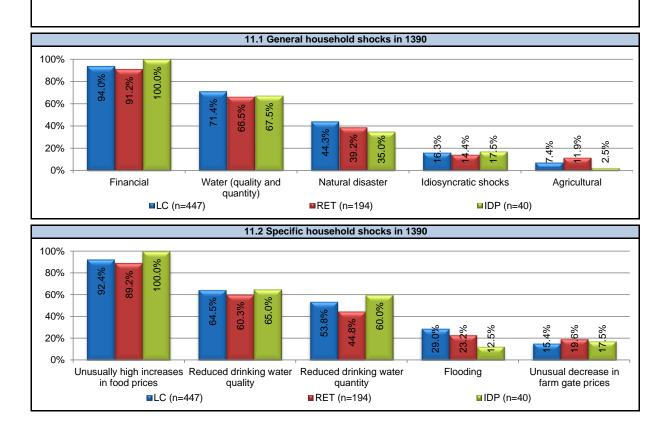


High Return Are Community Profile	a	Gard	li G	•	Muhmand Dara, Jarhar					Date generated dd / mm / yyyy 30/09/2012		
HRA Code		37 Completion Percentage							100%			
Country 93 Af	phanistar	Province	9306	Nangarhar	District	930619	Muhmand Dara	UN Region	Е	East		
		11.	HOUS	EHOLD SHOCKS	AND CO	PING ST	TRATEGIES					

92.4% of local community households have faced unusually high increases in food prices. Furthermore, twothirds (64.5%) of local community households were affected by reduced drinking water quality, over twoquarters (53.8%) by reduced drinking water quantity, 29.0% by flooding and 15.4% by unusual decrease in farm gate prices. 94.0% local community households have responded to shocks by decreasing expenditures. A further, three-quarters (73.4%) of local community households reduced quality of diet, two-thirds (64.1%) reduced quantity of diet, 31.7% took loans and one-fifths (21.9%) received help from others in the community.

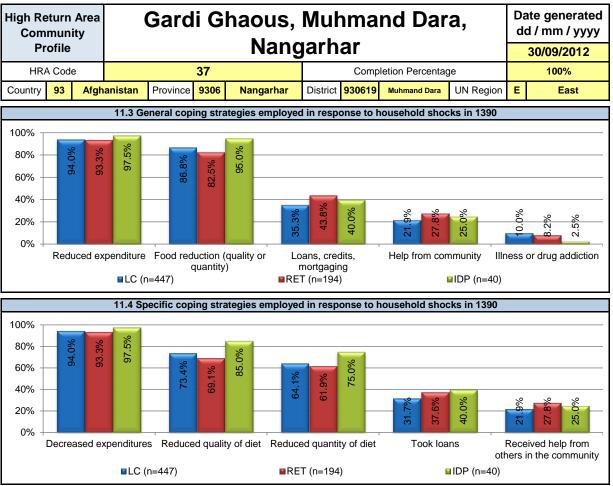
89.2% of returnee households have faced unusually high increases in food prices. Furthermore, three-fifths (60.3%) of returnee households were affected by reduced drinking water quality, over two-fifths (44.8%) by reduced drinking water quantity, 23.2% by flooding and 19.6% by unusual decrease in farm gate prices. 93.3% returnee households have responded to shocks by decreasing expenditures. A further, over two-thirds (69.1%) of returnee households reduced quality of diet, three-fifths (61.9%) reduced quantity of diet, over one-third (37.6%) took loans and one-quarter (27.8%) received help from others in the community.

All of IDP households have faced unusually high increases in food prices. Furthermore, two-thirds (65.0%) of IDP households were affected by reduced drinking water quality, three-fifths (60.0%) by reduced drinking water quantity, 12.5% by flooding and 17.5% by unusual decrease in farm gate prices. 97.5% IDP households have responded to shocks by decreasing expenditures. A further, over four fifths (85.0%) of IDP households reduced quality of diet, three-quarters (75.0%) reduced quantity of diet, two-fifths (40.0%) took loans and one-quarter (25.0%) received help from others in the community.















High Re Com Pr		ity	Gardi Ghaous, Muhmand Dara, Nangarhar									Date generated dd / mm / yyyy 30/09/2012		
HRA	A Cod	е	37 Completion Percentage							100%				
Country	93	Afgh	anistan Province 93		9306	Nangarhar	District	930619	Muhmand Dara	UN Region	Е	East		
	12. PROTECTION PROFILE													

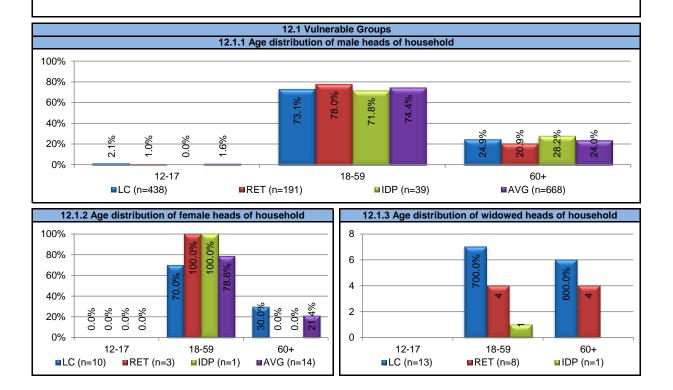
Of the 682 households surveyed, 74.4% had an adult male aged 18-59 years as head of household. The head of household of nine local community households and two returnee households were a male aged 12-17 years. Moreover, seven local community households, three returnee households and one IDP household have an adult female aged 18-59 years as head of household. A total of 163 households had an elderly (aged 60+) head of household of whom 1.8% were female. 13 local community households, eight returnee households and one IDP households.

Seven local community males and 22 females, two returnee male and eight females and one IDP male and one female aged 14-17 years was reported to be married. Among married adults, a total of 36 local community females, 15 returnee and one IDP female reported to have been under-18 years of age at the time of marriage.

Around 10% of both local community and returnee households and one-fifth of IDP households contained more than one wife.

The survey found 181 people living with a disability of which 69.6% were male. The most common disabilities were reported to be either physical (42.0%) or mental (21.5%) in nature. 41.5% of disabled local community, 53.8% of disabled returnees and 45.4% of disabled IDPs were adults aged 18-59 years. 16.1% of disabled people in local community households, 15.4% of disabled people in returnee households and 27.8% of disabled people in IDP households were aged 60 years and over.

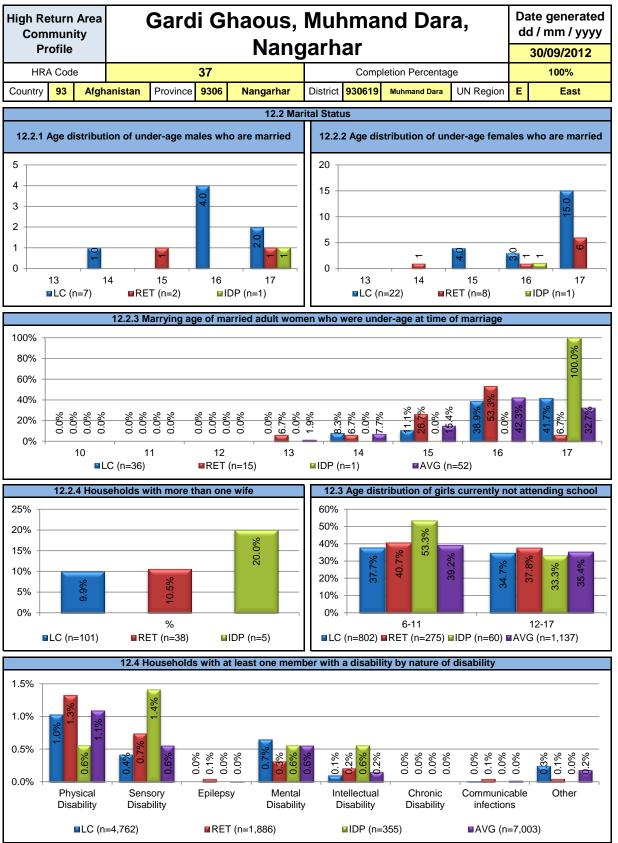
Of the 1,137 females aged 6-17 years, 86.7% of IDP females, 72.3% of local community females and 78.5% of returnee females are currently not attending school.













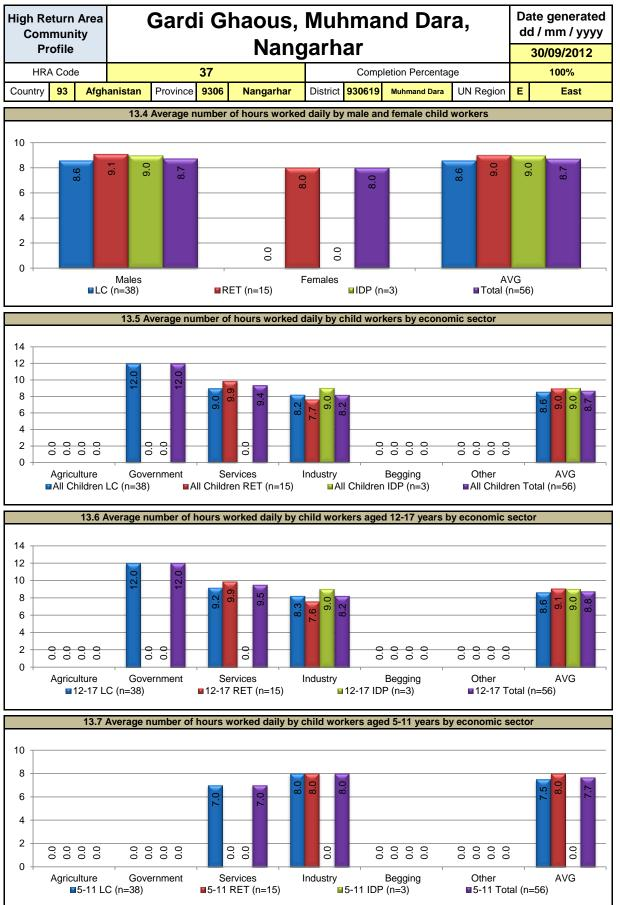


High Retu Commu	unity		Gare	di G		•			nd I	Dara	a,		te gene / mm /	
Profi	ile				N	lang	jarh	ar				3	80/09/2	012
HRA C	ode		1	37				Comp	letion Pe	rcentage	)		100%	þ
Country 9	3 Afgh	nanistan	Provinc	e <mark>9306</mark>	Nang	Jarhar	District	930619	Muhman	d Dara	UN Regio	on E	Ea	st
						13. Chi	ld Labou	r						
Summary														
Among ho 11 years a 14 childrer	and 36 c	hildren	aged 12	2-17 ye	ars am	ong loo	cal com	munity	housel	holds, '	1 child a	aged 5	-11 yea	ars and
Child work per day wi belonging returnee c families wo	ith 63.2 to retur hild wor ork an a	% of the nee hou kers rep verage o	em were seholds ported t of 9.0 h	e repor s were o be da ours pe	ted to b reporte ay labo er day a	be day d to be urers a nd all c	laboure workin and 33.3 of them	er and 2 g an av 3% wei were re	21.1% /erage re salar eported	were so of 9.0 I ried wo to be c	elf-emp nours p rkers. ( day labo	loyed. er day Child w ourers.	Child w with 40 orkers	vorkers ).0% of of IDP
Vast majoi in industry community	sector.	Service	es secto	or also										
				13.1 Dist	ribution	of child	workers	by age a	and gend	er				
100% — 50% —								94.7%	86.7% 100.0%	92.9%				
0%	5.3%	0.0%	5.4%	0.0%	0.0%	0.0% 0.0%			ă –	<b>0</b> ,	ò	%7.9	0.0%	1.8%
		ale 5-11 C (n=38)		<b>-</b> F	Female RET (n=1			M ∎IDP (r	ale 12-17 1=3)		Tota		e 12-17	
					oution of						r		1	
Children Ma	ales Ag	ge Group	Day La Number	abourer %	Salariec	Worker %	Self-En Number	nployed %	Own Br Number	usiness %	Unpaid Number	0%         2           0%         36           0%         38           0%         1           7%         13		
	5-1		1	50%	0	0%	1	50%	0	0%	0	0%	2	100%
LC (n=0)	12- Tot	17 al Childrer	23 n <b>24</b>	64% 63%	5 5	14% 13%	7 8	19% 21%	1 1	3% 3%	0			100% 100%
	5-1		0	0%	0	0%	1	100%	0	0%	0			100%
RET <i>(n</i> =26)	12-		5	36%	5	36%	2	14%	0	0%	1			93%
		al Childrer		33%	5	33%	3	20%	0	0% #DIV/01	1	7% #DIV/01	14	93% #DIV/01
IDP <i>(n=</i> 22)	5-1 12-		0	#DIV/0! 100%	0	#DIV/0! 0%	0	#DIV/0! 0%	0	#DIV/0! 0%	0	#DIV/0! 0%	0	#DIV/0! 100%
(···)		al Childrer		100%	0	0%	0	0%	Ő	0%	0	0%	3	100%
	5-1		1	33%	0	0%	2	67%	0	0%	0	0%	3	100%
Total (n=48)	12- Tot		31	58%	10	19%	9	17%	1	2%	1	2%	52	98%
	1 Ot	al Childrer		57%	10	18%	11	20%	1	2%	1	2%	55	98%
			1		ution of f						Unnoid	Family	Т	tol
Children Ferr	nales Ag	ge Group	Day La	abourer %	Number	Worker %	Self-En Number	nployed %	Number	usiness %	Unpaid Number	Family %	Number	otal %
	5-1	1	0	0%	0	0%	0	0%	0	0%	0	0%	0	0%
LC <i>(n=0)</i>	12-		0	0%	0	0%	0	0%	0	0%	0	0%	0	0%
		al Childrer		0%	0	0%	0	0%	0	0%	0	0%	0	0%
	5-1		0	0%	0	0%	0	0%	0	0%	0	0%	0	0%
RET <i>(n=26)</i>	12- Tot		1	7% 7%	0	0%	0	0%	0	0%	0	0%	1 1	7% 7%
	1 ot	al Childrer 1	n <b>1</b> 0	7% #DIV/0!	<b>0</b>	0% #DIV/0!	<b>0</b> 0	0% #DIV/0!	<b>0</b>	0% #DIV/0!	<b>0</b>	0% #DIV/0!	1	7% #DIV/0!
	12-		0	#D10/0:	0	0%	0	#D10/0:	0	#D10/0:	0	#DIV/0:	0	#DIV/0:
IDP (n=22)				-				-						
IDP (n=22)		al Childrer	n <b>O</b>	0%	0	0%	0	0%	0	0%	0	0%	0	0%
. ,	Tot 5-1	al Childrer 1	0	0%	0	0%	0	0%	0	0%	0	0%	0	0%
IDP (n=22) Total (n=48)	Tot: 5-1 12-	al Childrer 1	0 1											





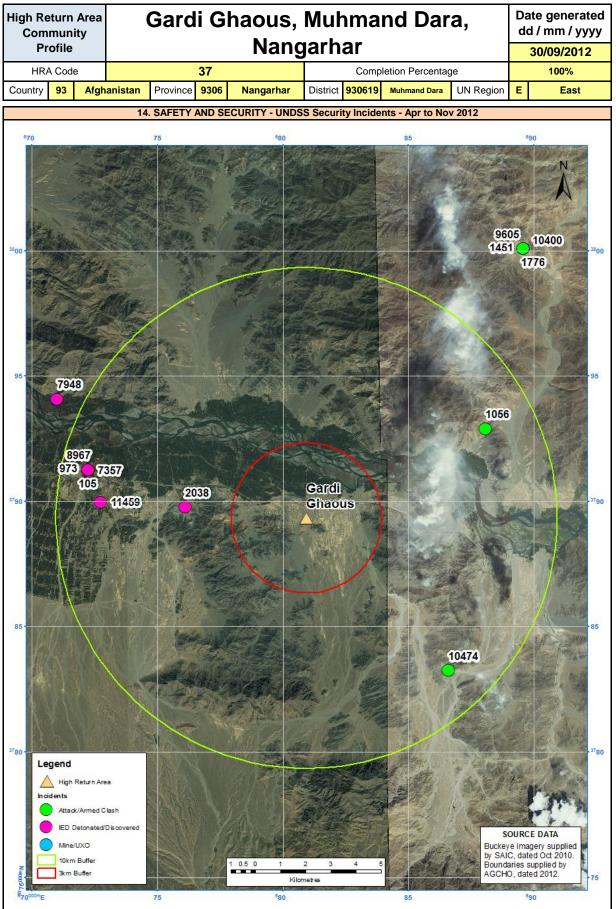
















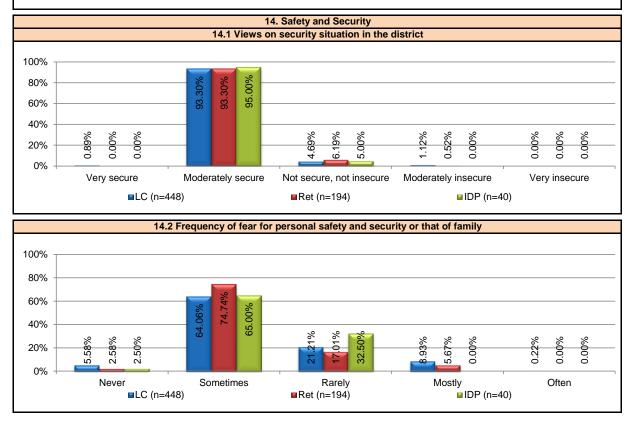
High Re Com Pr			Gardi Ghaous, Muhmand Dara, Nangarhar								de	ate generated d / mm / yyyy 30/09/2012
HRA	A Cod	e	37 Completion Percentage							100%		
Country	93	Afgh	anistan	Province	9306	Nangarhar	District	930619	Muhmand Dara	UN Region	Е	East
	14. SAFETY AND SECURITY											

The security situation in the district was described as "moderately secure" by 93.0% or more of households in all three groups. Returnee households (6.7%) were marginally more likely to describe the district as either "not secure, not insecure" or "moderately insecure" compared with local community (5.8%) and IDP (5.0%) households.

With regard to safety, 97.5% of IDP households, 91.8% of returnee households and 85.3% of local community households either "rarely" or "sometimes" fear for their personal safety or that of their family. Of the remainder, local community households were more likely to both "never" fear for their safety and "mostly" fear for their safety than returnee and IDP households.

On the subject of policing in the district, 90.0% of more of households in all three groups are "moderately satisfied" with the police. Returnee households (9.3%) were more likely to be either "not satisfied, not dissatisfied" or "moderately dissatisfied" with the police than local community (7.1%) and IDP (5.0%) households.

Of the 682 households surveyed in Gardi Ghaous, six local community households, two returnee households and one IDP households had experienced some form of violence in the three months prior to being surveyed.







Com	Community				rdi Ghaous, Muhmand Dara, Nangarhar									nerated n / yyyy	
Profile						IN	ang	am	ar			3	30/09/2012		
HR/	A Code				37				Comp	letion Percentag	je		0%		
Country	93	Afgh	anistan	Province	9306	Nanga	rhar	District	930619	Muhmand Dara	UN Region	Е		East	
					14.3	Satisfac	tion with	police	in the dis	strict					
100% - 80% - 60% - 40% -				91.96%	90.21%	95.00%	~~~~~~~~~~~~~~~~~~~~~~~~~~~~~~~~~~~~~~~	%	~~~~~~~~~~~~~~~~~~~~~~~~~~~~~~~~~~~~~~~	~~~~~~~~~~~~~~~~~~~~~~~~~~~~~~~~~~~~~~~	%	%	%		
20% - 0% -	>0000			Mode	erately sa	atisfied	Z 4.46%	9. 9. ot satisf	2.00%	80.0 0.0 0.0 0.0 0.0 0.0 0.0 0.0	% 0. 0. satisfied	%68.0 Verv			
	Very satisfied Moderately satisfied							Not satisfied Moderately dissatisfied Very dissat Ret (n=194) IDP (n=40)							

