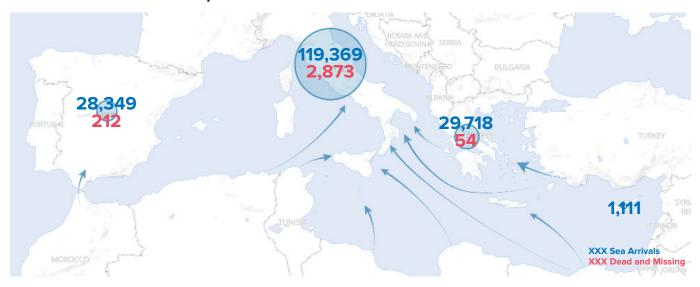


# **EUROPE** KEYDATA - 2017

## Arrivals in Europe



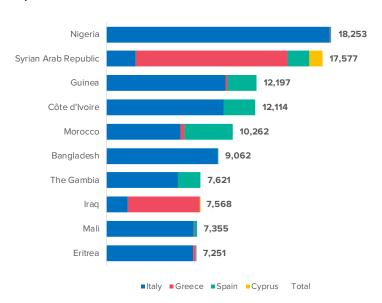
### **Arrivals**

 $178,500^{1}$  in 2017 369,300 in 2016 1,015,000 in 2015

### **Dead and Missing**

3,139 in 2017 5,096 in 2016 3,771 in 2015

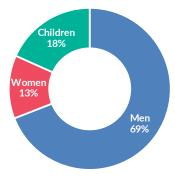
#### Top 10 nationalities of Mediterranean sea arrivals in 2017



#### Distribution per country of arrivals









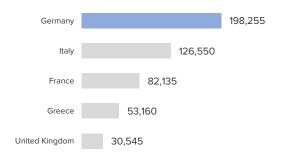
### New Asylum Applications in EU+ countries in 2017

Source: Eurostat data extracted: 14/11/2017

**645,000** applications in 2017 (Partial data for Jan-Dec 2017. All data is provisional)

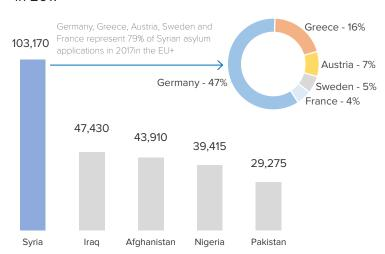
1,236,300 applications in 2016

Most common countries of asylum in the EU+ in 2017



## PENDING APPLICATIONS END OF DECEMBER 2017 **359.500**

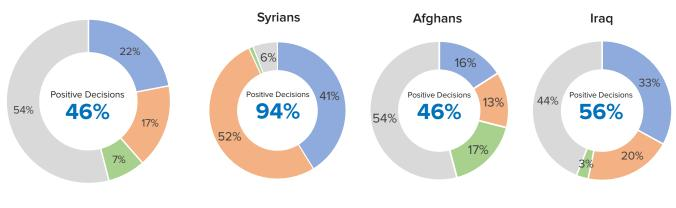
Most common nationalities of asylum applications in 2017



2

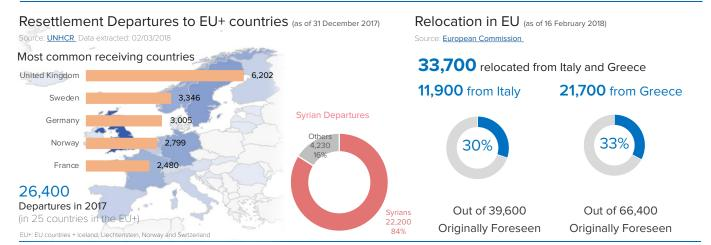
# Overall EU+ First Instance Decisions (2017)

Top Nationalities of EU+ First Instance Decisions in 2017



Geneva Convention status
Subsidiary protection status
Humanitarian status
Rejected

EU+: EU countries + Iceland, Liechtenstein, Norway and Switzerland



UNHCR / 2 March 2018