

KEY FIGURES



5.3 million Syrian Refugees expected by end-2018

5.6 million currently registered



USD 5.61 billion required in 2018

2.275 billion (41%) received

	3RP Financial Summary Q2 2018						
	Egypt	Iraq	Jordan	Lebanon*	Turkey	Total	
Requirements	\$138.7m	\$226.8m	\$1.04 billion	\$2.29 billon	\$1.74 billion	\$5.6 billion**	
Received	\$16.9m	\$60.2m	\$373.9m	\$598.7m	\$1.22 billion	\$2.275 billion	
% Funded	12%	27%	36%	26%	70%	41%	

* The financial information for Lebanon does not include carryover funding. ** Total Requirements include some \$165 million for regional-level activities.

ACHIEVEMENTS*

Violence (SGBV) response services 31% 31% 31%	142,118 217,645 \$251m or 40% received Requirements: \$623m
2,333,402 individuals who receive food assistance (cash, voucher or in-kind) 109% 6,896 individuals receiving food & agricultural livelihoods 7%	2,150,377 102,985 \$344m or 45% received Requirements: \$767m
1,202,811 children (5-17 years, girls and boys) enrolled in formal general education 83% EDUCATION** 1,345 classrooms constructed, established or rehabilitated	i 444,010 7,471 \$248m or 28% received Requirements: \$873m
1,557,706 consultations for target population in primary health care services25%HEALTH & NUTRITION219 health facilities supported64%	6,147,868 343 \$141m or 39% received Requirements: \$359m
With the sectorAdd the sectorAdd the sectorBASIC NEEDS443,429 households receiving unconditional, sector- specific or emergency cash assistance58%	144,800 762,966 \$837m or 53% received Requirements: \$1,567m
4,120 households outside of camps receiving assistance for shelter and shelter upgrades11%SHELTER20,116 households in camps receiving assistance for shelter and shelter upgrades19%	37,011 107,468 \$46m or 33% received Requirements: \$139m
365,935 people with access to adequate quantity of safe water through temporary provision80%WASH215,492 people with access to appropriate sanitation facilities and services18%	459,550 1,192,000 \$61m or 19% received Requirements: \$315m
10,423 individuals employed or self-employed, including short term (cash for work and seasonal labour) and long term employment 9% SOCIAL COHESION 33,769 individuals supported to access to employment (training, internships, job placement and language courses) 10%	119,295 24% 327,753 \$181m or 24% received Requirements: \$741m

* Sector funding not include Carryover funding received in 2017 which is not reflected as well in the overall amount received for 2018. **Q2 figure has been adjusted to not include the USD120,133,522 amount of carryover that was previously included in Q1 but has since been removed (as it was accounted for last year as funding received.

3RP 2018-19 | REGIONAL REFUGEE AND RESILIENCE PLAN QUARTERLY UPDATE: JULY 2018 PROTECTION DASHBOARD



KEY FIGURES



5.3 million Syrian Refugees expected by end-2018

5.6 million currently registered



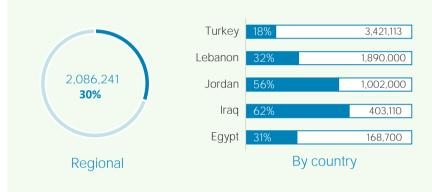
USD 623 million sectoral funding required in 2018

251 million (40%) received

POPULATION REACHED



6,884,923 Refugees & Local Community Members Sectoral Target by end of 2018

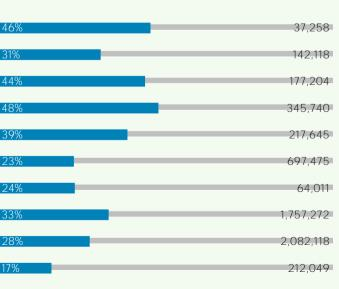




Reached/Target

ACHIEVEMENTS





3RP 2018-19 | REGIONAL REFUGEE AND RESILIENCE PLAN QUARTERLY UPDATE: JULY 2018 FOOD SECURITY DASHBOARD

KEY FIGURES



5.3 million Syrian Refugees expected by end-2018

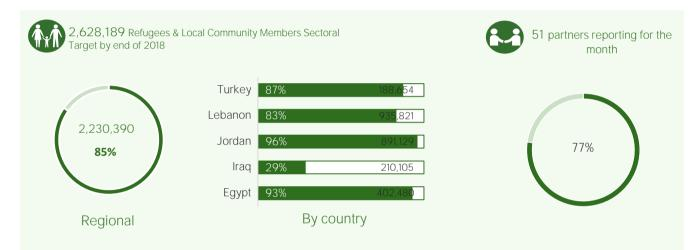
5.6 million currently registered



USD 767 million sectoral funding required in 2018

344 million (45%) received

POPULATION REACHED



ACHIEVEMENTS



KEY FIGURES



5.3 million Syrian Refugees expected by end-2018

5.6 million currently registered



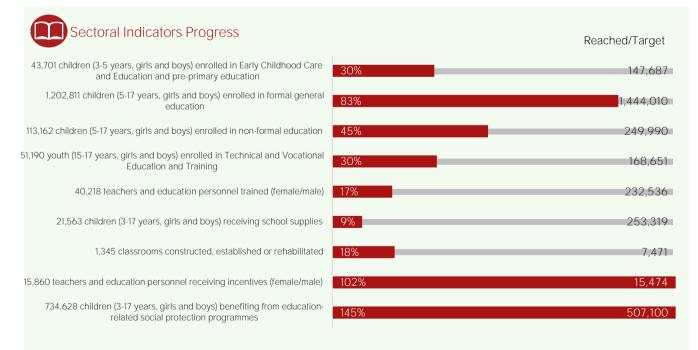
USD 873 million sectoral funding required in 2018

248 million (28%)* received

POPULATION REACHED



ACHIEVEMENTS **



Note: These dashboards reflect selected aggregate achievements of 3RP partners involved in the 3RP Interagency response in Egypt, Iraq, Jordan, Lebanon and Turkey. Progress and targets may change in line with data revisions. All data on this dashboard is current as at 30 July 2018

*02 figure has been adjusted to not include the USD120,133,522 amount of carryover that was previously included in Q1 but has since been removed (as it was accounted for ** The achievement in July 2018 is a result of the intervention conducted for the 2017/18 school year (September 2017 - July 2018).

3RP 2018-19 | REGIONAL REFUGEE AND RESILIENCE PLAN QUARTERLY UPDATE: JULY 2018 HEALTH DASHBOARD

KEY FIGURES



5.3 million Syrian Refugees expected by end-2018

5.6 million currently registered



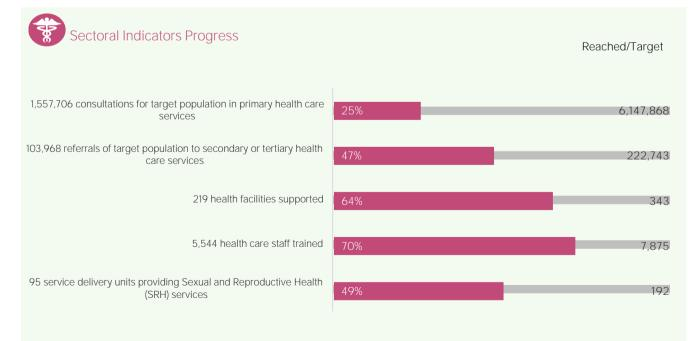
USD 359 million sectoral funding required in 2018

141 million (39%) received

POPULATION REACHED



ACHIEVEMENTS



KEY FIGURES



5.3 million Syrian Refugees expected by end-2018


5.6 million currently registered



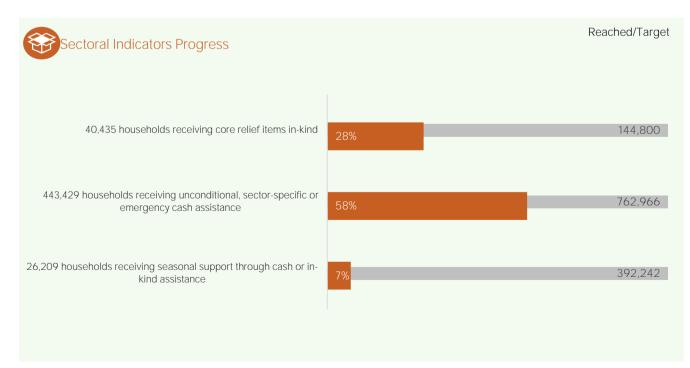
USD 1,567 million sectoral funding required in 2018

837 million (53%) received

POPULATION REACHED



ACHIEVEMENTS



3RP 2018-19 | REGIONAL REFUGEE AND RESILIENCE PLAN QUARTERLY UPDATE: JULY 2018 SHELTER DASHBOARD



KEY FIGURES



5.3 million Syrian Refugees expected by end-2018

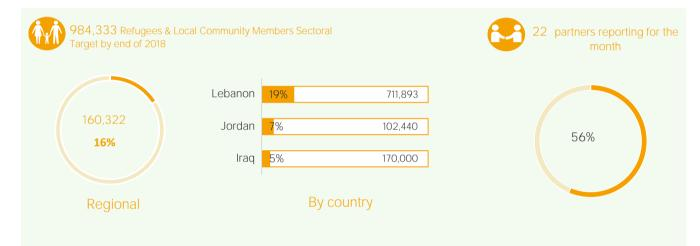
5.6 million currently registered




USD 139 million sectoral funding required in 2018

46 million (33%) received

POPULATION REACHED



ACHIEVEMENTS



3RP 2018-19 | REGIONAL REFUGEE AND RESILIENCE PLAN QUARTERLY UPDATE: JULY 2018 WASH DASHBOARD

KEY FIGURES



5.3 million Syrian Refugees expected by end-2018

5.6 million currently registered



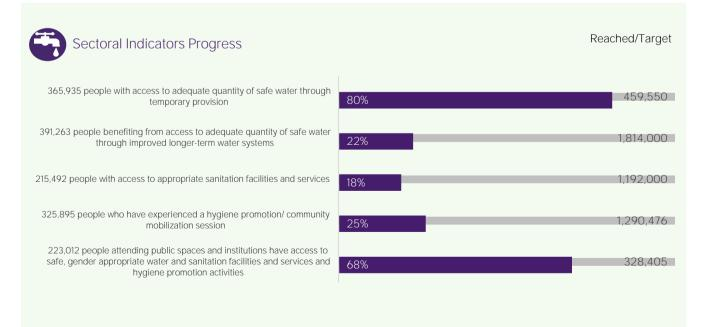
USD 315 million sectoral funding required in 2018

61 million (19%) received

POPULATION REACHED



ACHIEVEMENTS



3RP 2018-19 | REGIONAL REFUGEE AND RESILIENCE PLAN QUARTERLY UPDATE: JULY 2018 LIVELIHOOD DASHBOARD

KEY FIGURES



5.3 million Syrian Refugees expected by end-2018

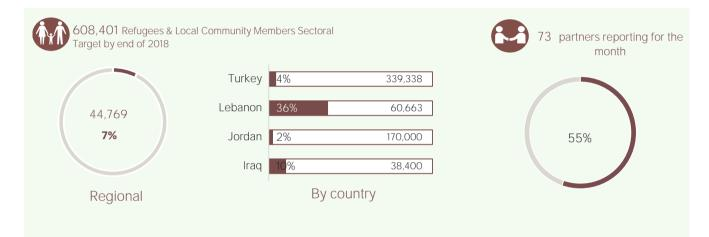
5.6 million currently registered



USD 741 million sectoral funding required in 2018

181 million (24%) received

POPULATION REACHED



ACHIEVEMENTS

Sectoral Indicators Progress		Reached/Target
10,423 individuals employed or self-employed, including short term (cash for work and seasonal labour) and long term employment	9%	119,295
33,769 individuals supported to access to employment (training, internships, job placement and language courses)	10%	327,753
3,733 mixed groups supported in social cohesion initiatives (directly or indirectly)	15%	25,729