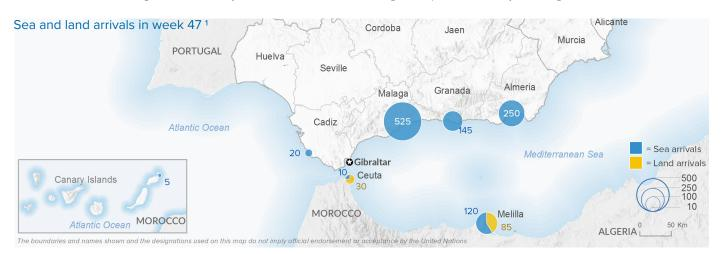


SPAIN Weekly snapshot - Week 47 (19 - 25 Nov 2018)

The charts below are based on figures from the Ministry of Interior and UNHCR estimates. All figures are provisional and subject to change



Total Sea and Land 1

57,378 Arrivals as of 25 Nov 2018

Dif. 2017

Dif. last week: +40% Dif. 2017: +9%

170 avg. daily arrivals Week 47 Dif. 2017: +9%

1,119 avg. weekly arrivals in Nov so far Dif. 2017: +2%

+163%

1077 arrivals Week 47 Dif. last week:+47% Dif. 2017: +11%

Sea 1

Dif. 2017

avg. daily arrivals Week 47 Dif. 2017: +11%

973 avg. weekly arrivals in Nov so far Dif. 2017: 0% Land (Ceuta & Melilla) 1

6,220

Dif. 2017

114

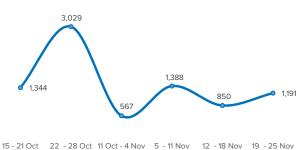
arrivals Week 47 Dif. last week: -4% Dif. 2017: -5%

17 avg. daily arrivals Week 47

Dif. 2017: -4% 146

avg. weekly arrivals in Nov so far Dif. 2017: +23%

Sea and land arrivals during the last five weeks ²

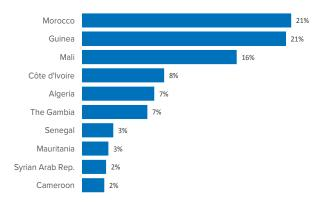




Arrivals per month ²



Most common nationalities. Jan-Oct 2018 ²



Demographic breakdown, Jan-Oct 2018 ²

