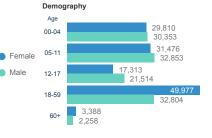
# Ethiopia Comprehensive Registration Data (Socio-economic Profile)

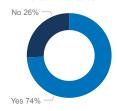
Thursday, January 31, 2019



All

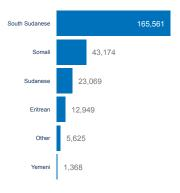


Enrolled in Biometrics



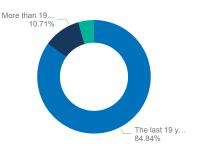
Documentation (Refugee ID)

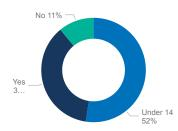
## Country of Origin



#### Arrival in Ethiopia

 $\sim$ 





#### Education

Income Type

Cash

Other

Goods Credit Card

> (Blank) 2

Food/Meal Cash & Goods

Primary School		95,009	
No education		62,517	
Secondary School	16,796		
Kindergarten	11,477		
University level	1,993		
Technical or vocational	1,599		
Informal education	1,587		
Unknown	497		
Post university level	108		

## Skills

15,926

5,499

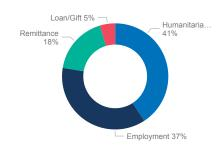
1,985

1,479 345

20

Hairdressers, barbers, beautician				
Market-Oriented Skilled Agricultu				2
Housekeeping and restaurant wo			102	
Drivers and Mobile-Plant Operators			97	
Laborers in Mining, Construction,	ig, Construction,		96	
Tailors, dressmakers and hatters			76	
Building frame and related workers		7	70	
Other Professionals	55			
Business professionals	48			
Machine Operators and Assembl		41		
Electrical-equipment assemblers	39			
Health professionals (except nurs		37		

#### Source of Income

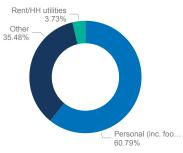


### Top 10 Occupations

261

Housekeeping and restauran	23,346			
Market-Oriented Skilled Agri			13,094	
Unknown	3	8,054		
Business professionals	728			
Teaching Professionals	506			
Laborers in Mining, Construc		383		
Domestic helpers and cleaners		361		
Social scientists		325		
Health professionals (except		244		
Drivers and Mobile-Plant Op		217		

#### Expenditure



UNHCR is grateful for the direct contributions to the UNHCR Ethiopia Operation from: USA| Netherlands| UK (DFID)| IKEA Foundation | Denmark| Japan| Germany| Educate A Child Programme-EAC/EAA| Sweden|

European Union (ECHO) |Canada |Republic of Korea| UN Dept. of Economic and Social Affairs| UN Program on HIV/AIDS

Special thanks to the major donors of unrestricted and regional funds: Sweden 38.2 million | Norway 42.5 million | Netherlands 39.1 million | Nurited Kingdom 31.7 million | Private donors Spain 26 million | Denmark 25.5 million | Australia 18.9 million | Switzerland 15.2 million | Private donors Republic of Korea 12.6 million | Italy 11.2 million