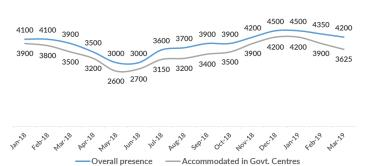


# Serbia

## March 2019

New refugees, asylum-seekers and migrants - presence and shelter

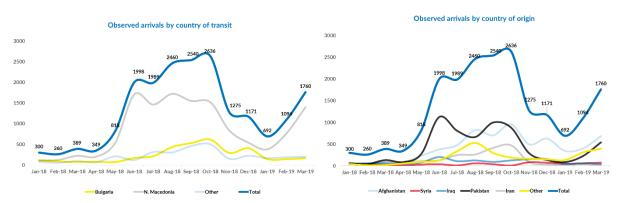




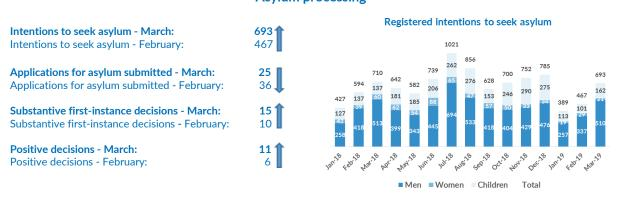
\*To see Site Profiles, please click on the above map

Total (observed) arrivals – March: Total (observed) arrivals – February:	<b>1,760 1</b> ,094	UASC among total observed arrivals Jan-March 2019
Total (observed) arrivals of unaccompanied/separated children - March: Total (observed) arrivals of unaccompanied/separated children - February:	234 153	UASC 17%
Total occupancy of government centres - end March: Total occupancy of government centres - end February:	<b>3,625</b> 3,898	
Total presence of refugees/migrants/asylum-seekers – end March: Total presence of refugees/migrants/asylum-seekers – end February:	<b>4,202 4</b> ,330	Other 83%

# Observed new arrivals - demographics and country of transit

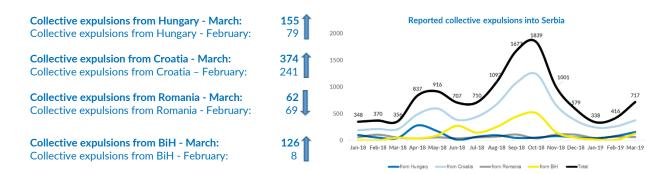


#### **Asylum processing**





#### Reported pushbacks into Serbia



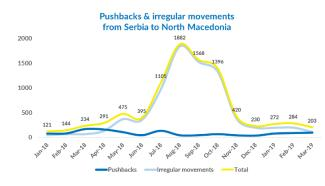
#### Reported movements from Serbia to North Macedonia

Irregular movements to N. Macedonia - March:
Irregular movements to N. Macedonia - February:

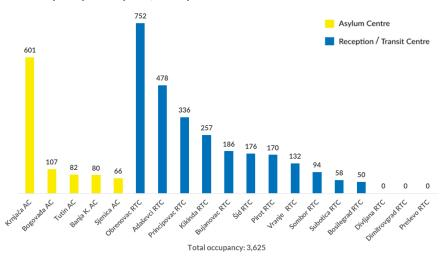
107

197

Pushbacks to N. Macedonia - March:96Pushbacks to N. Macedonia - February:87



#### Occupancy of Asylum, Reception and Transit Centres - end March



## Profile of refugees/migrants/asylum-seekers

