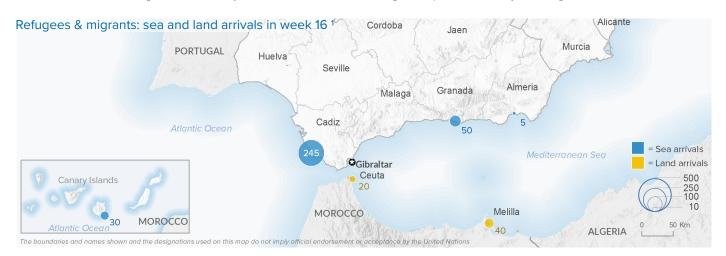


SPAIN Weekly snapshot - Week 16 (15 - 21 Apr 2019)

The charts below are based on figures from the Ministry of Interior and UNHCR estimates. All figures are provisional and subject to change



Total Sea and Land

7,986 Arrivals as of 21 Apr 2019²

+30% Dif. 2018

396 Arrivals Week 16 Dif. last week: +34% Dif. 2018: +1%

Avg. daily arrivals Week 161 Dif. 2018: +1%

338 Avg. weekly arrivals in Apr so far1 Dif. 2018: -14%

+50%

Arrivals Week 16¹ Dif. last week: +108% Dif. 2018: +15%

Sea

Dif. 2018

Avg. daily arrivals Week 16¹ Dif. 2018: +16%

236 Avg. weekly arrivals in Apr so far1 Dif. 2018: -19%

Land (Ceuta & Melilla)

1,668 Arrivals as of 21 Apr 2019²

Dif. 2018

63 Arrivals Week 16¹ Dif. last week: -53% Dif. 2018: -40%

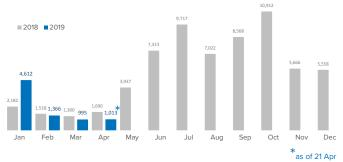
Avg. daily arrivals Week 161 Dif. 2018: -40%

101 Avg. weekly arrivals in Apr so far¹ Dif. 2018: -3%

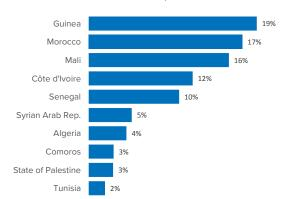
Sea and land arrivals during the last five weeks ¹



Arrivals per month ²



Most common nationalities, Jan-Feb 2019 ²



Demographic breakdown, Jan-Feb 2019 ²

