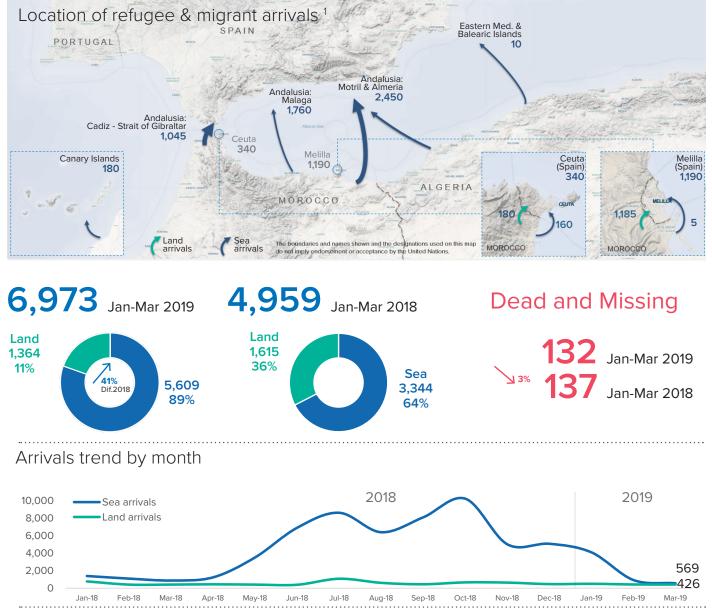
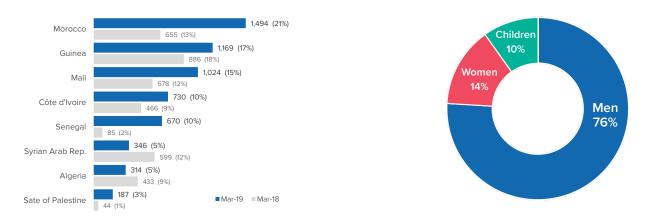


SPAIN SEA AND LAND ARRIVALS

1 Jan- 31 Mar 2019



Most common nationalities of arrivals, Jan-Mar 2019 Demography of arrivals, Jan-Mar 2019



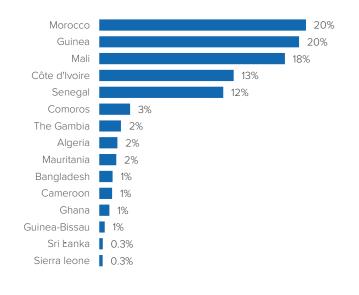
The charts in this document are based on figures from the Ministry of Interior and UNHCR estimates. All figures are provisional and subject to change. Source: <u>data2.unhcr.org/en/situations/mediterranean</u>

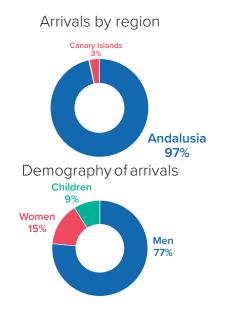
¹ Proportion of arrivals via the Strait of Gibraltar, Malaga, Motril and Almeria in Andalusia is based on UNHCR estimates. UNHCR / 08 May 2019



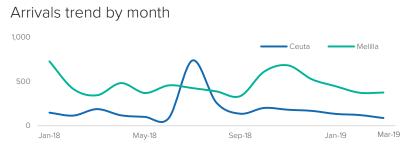
ARRIVALS to Andalusia, Eastern Med.² & Canary Islands: 5,443 Jan-Mar 2019

Most common nationalities

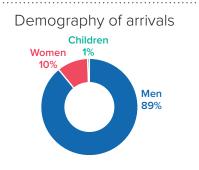




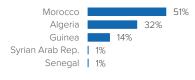
ARRIVALS to Ceuta & Melilla ³: 1,530 Jan-Mar 2019



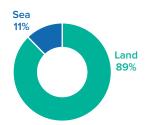
Ceuta: **339**



Most common nationalities



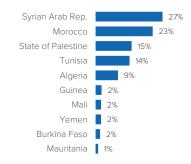
Type of arrivals



Melilla: 1,191 Demography of arrivals

Women 14%

Most common nationalities



Source: data2.unhcr.org/en/situations/mediterranean

² Eastern Med. includes Catalonia, Valencian Community, Murcia and Balearic Islands.

³ Ceuta & Melilla sea and land arrivals.