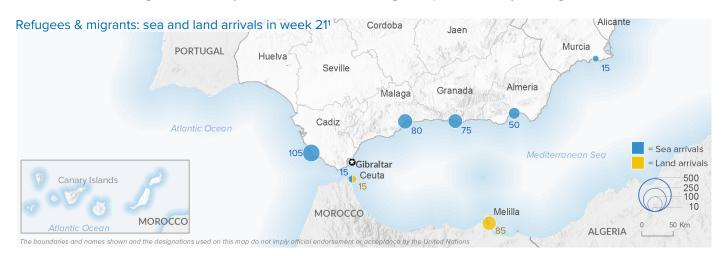


SPAIN Weekly snapshot - Week 21 (20 - 26 May 2019)

The charts below are based on figures from the Ministry of Interior and UNHCR estimates. All figures are provisional and subject to change



Total Sea and Land

10,504 Arrivals as of 26 May 2019²

Dif. 2018

Arrivals Week 21¹ Dif. last week: +46% Dif. 2018: -51%

Avg. daily arrivals Week 211 Dif. 2018: -51%

536 Avg. weekly arrivals in May so far¹ Dif. 2018: -40%

337 Arrivals Week 21¹ Dif. last week: +104% Dif. 2018: -58%

Sea

Dif. 2018

+10%

Avg. daily arrivals Week 211 Dif. 2018: -58%

416 Avg. weekly arrivals in May so far1 Dif. 2018: -48% Land (Ceuta & Melilla)

2,242 Arrivals as of 26 May 2019²

Dif. 2018

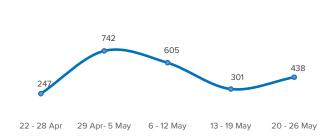
102 Arrivals Week 211 Dif. last week: -25%

Dif. 2018: +10%

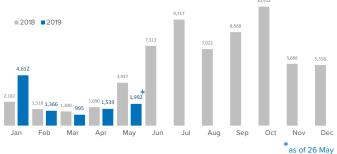
Avg. daily arrivals Week 21 Dif. 2018: +12%

120 Avg. weekly arrivals in May so far1 Dif. 2018: +29%

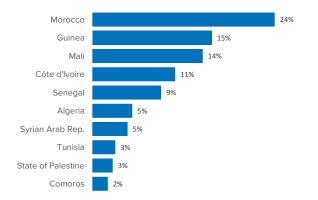
Sea and land arrivals during the last five weeks ¹



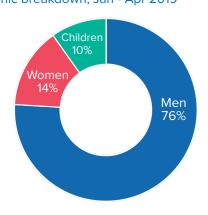
Arrivals per month ²



Most common nationalities, Jan - Apr 2019 ²



Demographic breakdown, Jan - Apr 2019 ²



UNHCR / May 28 2019