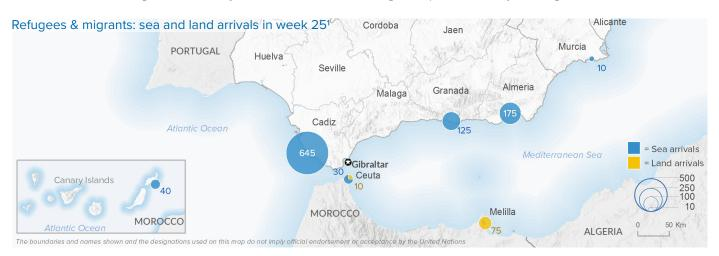


SPAIN Weekly snapshot - Week 25 (17 - 23 Jun 2019)

The charts below are based on figures from the Ministry of Interior and UNHCR estimates. All figures are provisional and subject to change



Total Sea and Land

12,522 Arrivals as of 23 Jun 2019²

Dif. 2018

Arrivals Week 25

Dif. last week: +147% Dif. 2018: -35%

Avg. daily arrivals Week 251 Dif. 2018: -35%

634 Avg. weekly arrivals in Jun so far¹ Dif. 2018: -63%

Arrivals as of

1,007

Arrivals Week 251 Dif. last week: +184% Dif. 2018: -38%

144

Sea

Dif. 2018

Avg. daily arrivals Week 25¹ Dif. 2018: -38%

551

Dif. 2018: -66%

Avg. weekly arrivals in Jun so far1

2,681 Arrivals as of 23 Jun 2019²

Dif. 2018

106 Arrivals Week 25¹

Dif. last week: +10% Dif. 2018: +14%

Avg. daily arrivals Week 25 Dif. 2018: +16%

Land (Ceuta & Melilla)

83

Avg. weekly arrivals in Jun so far1 Dif. 2018: -11%

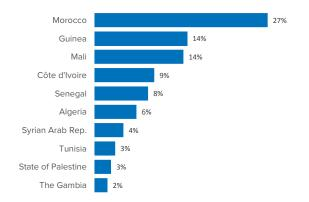
Sea and land arrivals during the last five weeks ¹

1.113 517 450 438 232 20 - 26 May 27 May - 2 Jun 3 - 9 Jun 10 - 16 Jun 17 - 23 Jun

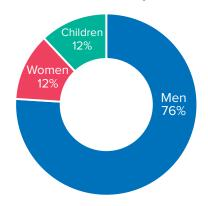
Arrivals per month ²



Most common nationalities, Jan - May 2019 ²



Demographic breakdown, Jan - May 2019 ²



UNHCR / Jun 26 2019