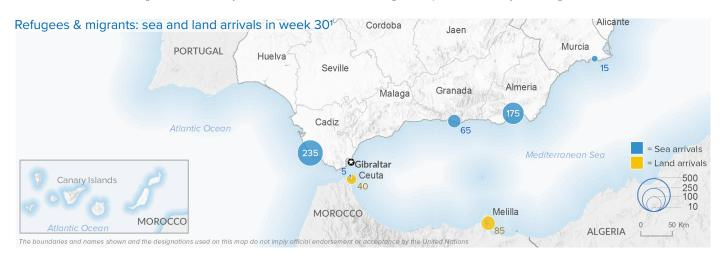


SPAIN Weekly snapshot - Week 30 (22 - 28 Jul 2019)

The charts below are based on figures from the Ministry of Interior and UNHCR estimates. All figures are provisional and subject to change



Total Sea and Land

16,391 Arrivals as of 28 Jul 2019²

Dif. 2018

618 Arrivals Week 301 Dif. last week: -44% Dif. 2018: -72%

Avg. daily arrivals Week 301 Dif. 2018: -72%

805 Avg. weekly arrivals in Jul so far1 Dif. 2018: -63% **13,111** Arrivals as of

495 Arrivals Week 30¹ Dif. last week: -46% Dif. 2018: -75%

Sea

43%

Dif. 2018

Avg. daily arrivals Week 301 Dif. 2018: -75%

659 Avg. weekly arrivals in Jul so far Dif. 2018: -66%

Land (Ceuta & Melilla)

3,280 Arrivals as of 28 Jul 2019²

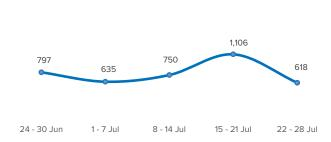
Dif. 2018

123 Arrivals Week 30 Dif. last week: -36% Dif. 2018: -50%

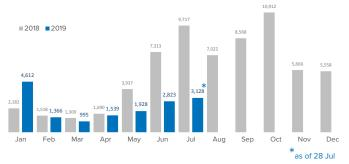
Avg. daily arrivals Week 30 Dif. 2018: -50%

Avg. weekly arrivals in Jul so far1 Dif. 2018: -50%

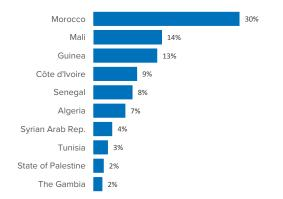
Sea and land arrivals during the last five weeks ¹



Arrivals per month ²



Most common nationalities. Jan - Jun 2019 ²



Demographic breakdown, Jan - Jun 2019 ²

