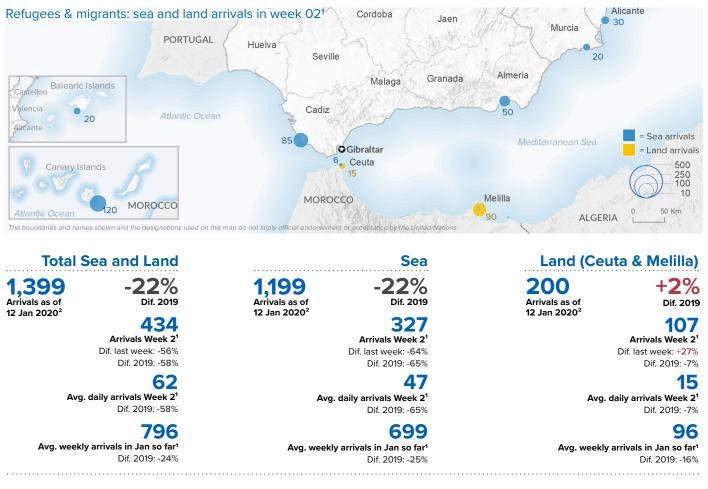


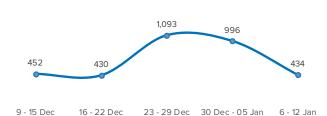


SPAIN Weekly snapshot - Week 02 (6 - 12 Jan 2020)

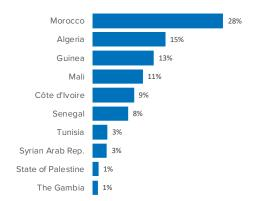
The charts below are based on figures from the Ministry of Interior and UNHCR estimates. All figures are provisional and subject to change



Sea and land arrivals during the last five weeks¹

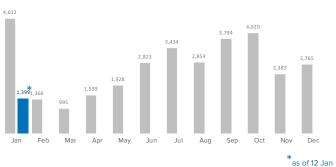


Most common nationalities, Jan - Oct 2019²

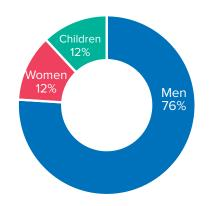


Arrivals per month²

2019 2020



Demographic breakdown, Jan - Oct 2019²



UNHCR / Jan 17 2020 Source: UNHCR Spain data portal

¹Proportion of arrivals is based on UNHCR estimates from data collected in the field ²Based on figures from the Spanish Ministry of Interior and UNHCR estimates.