### **NORTH - EAST NIGERIA**

### PROTECTION SECTOR OVERVIEW

January - November 2019



# Individuals reached through Protection Activities





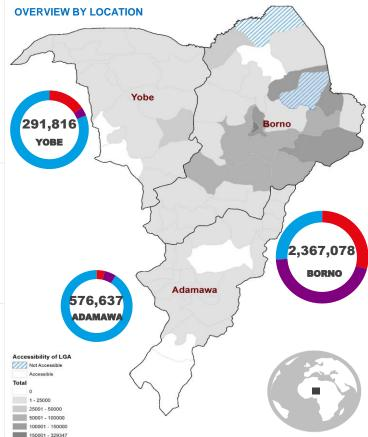


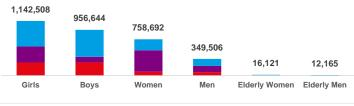




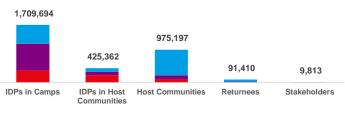




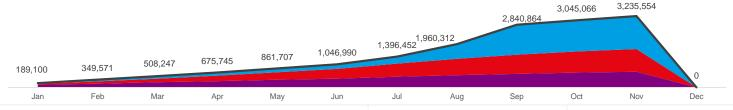




### **BENEFICIARY TYPE**



### MONTHLY TRENDS (Individuals reached)



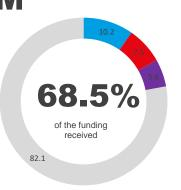
### **FUNDING**



05.4M

Funding Required

Although the financial tracking system (FTS) denotes that the Sector has been provided with 68.5 % of funding towards its target of 105.4 million, this does not reflect the full funding picture for Protection operations in 2019. Many Protection interventions have been funded thus far through internal agency sources, including unearmarked contributions, that are not included in the tracking system. Any such sources of funding will be reflected at years end within the financial tracking system.





















January - November 2019





### **Individuals**

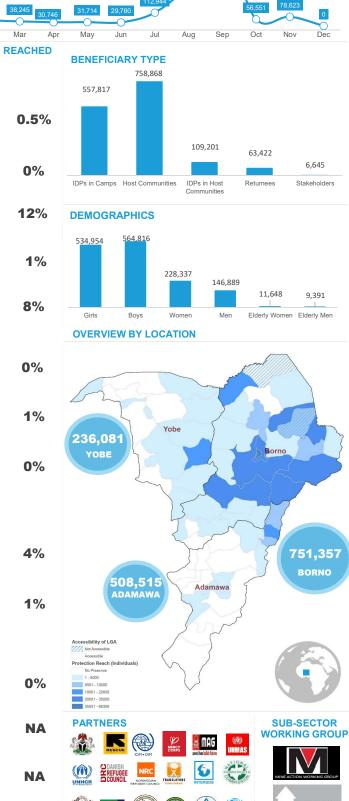
reached through Protection Activities



### **OVERVIEW BY SUB-SECTOR, WORKING GROUP AND INDICATORS GENERAL PROTECTION** Number of vulnerable IDPs, IDP returnees and refugee returnees screened, registered and monitored 1 100 000 | Target 5,364 1,094,636 Number of vulnerable persons provided with protection-based material assistance (solar lanterns, hygiene kits...) 200,000 | Target 537 199.463 Number of persons referred with follow-up on service provision conducted 50,000 | Target Number of persons provided with legal aid and services (access to justice) 50,000 | Target 686 49,314 Number of persons provided with access to legal documentation 500,000 | Target <mark>38</mark>,789 461,211 Number of persons with identified protection needs benefitting from specialized selfreliance activities 150 000 | Target 671 149.329 Number of persons provided with training on protection principles 30,000 | Target Number of persons reached with protection messaging through sensitizations and community-based initiatives N/A | Target



MINE ACTION WORKING GROUP	
Number of persons attending mine risk education	475,000   Target
Number of hazardous areas identified with level of contamination, type and location	N/A   <b>Targe</b> i
-	
Number of of identified hazardous areas cleared from the presence of explosive hazards	
01 0/0100110 11424140	N/A   Target
-	
Number of ERW/ IED incidents reported	N/A   Target
-	



NA

## **GENDER-BASED VIOLENCE: DASHBOARD**

January - November 2019





### **Individuals**

reached through Gender-Based Violence Activities



### **OVERVIEW BY SECTOR, OBJECTIVES AND INDICATORS**

1: Improve access to quality lifesaving and well-coordinated GBV services that are responsive to the needs, rights and dignity of survivors and those at risk

Number of persons benefitting from training/capacity building initiatives to improve quality of service provision

1,332		168		<b>89</b> %
Number of beneficiaries reached through provision of multi-sectorial specialized GBV response services 209,441   Target				
108,676		100,765		<b>52</b> %

1.500 | Target

100% | Target

35,000 | Target

7,000 | Target

0%

Percentage of functional GBV referral pathways in place that includes multi-sectoral services for GBV survivors

46%	54%		<b>46</b> %
Number of persons involved in and access of support services, referrals and reporting		200,000   <b>Target</b>	
	339,716	-	170%

2: Strengthen community resilience, reintegration and systems that promote accountability for GBV/SEA and gender equality

Number of persons benefiting from empowerment, skills-building and livelihoods programmes

31,377	3,623	90%
Number of beneficiaries accessing women-, and girls-, and youthfriendly spaces within the communities	00   Target	
90,567	-	226%

Number of persons benefitting from socio-economic assistance for WAFAAG and/or returning from captivity

477	6,523	57%
Number of persons reached throu	igh sensitization and canacity huildin	g

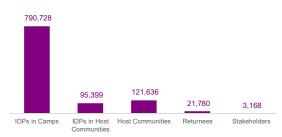
on GBV principles and prevention 805,559 | Target 458,545 347,014 **57%** 

3: Strengthen GBV response and prevention through capacity-building, mainstreaming, advocacy and coordination.

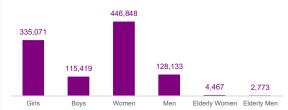
Number persons benefiting from capacity building on GBV integration including referral mechanisms and code of conduct

referral mechanisms and code of conduct	1,500   Target	
2,021		135%
Percentage of safety audit/monitoring recommendations implemented		
	70%   Target	
9% 61%		9%
Percentage of ISP partners submitting monthly reports demonstrating ethical incident management, data collection & analysis	100%   Target	
		0%
Percentage of community members reporting improved safety and comfort accessing humanitarian services/facilities	80%   Target	

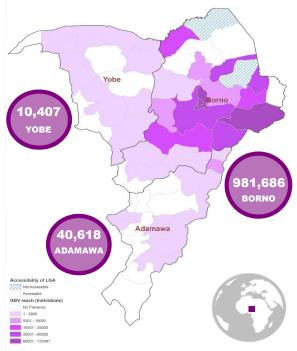
### REACHED BENEFICIARY TYPE



#### **DEMOGRAPHICS**



### **OVERVIEW BY LOCATION**









### **CHILD PROTECTION: DASHBOARD**

January - November 2019





### Individuals

reached through Child Protection Activities



#### **OVERVIEW BY SECTOR, OBJECTIVES AND INDICATORS**

1: Conflict-affected children, adolescents and caregivers receive quality protection services, including psycho-social care, life skills and livelihoods support to enhance their resilience to cope with the protracted crisis.

Number of children, adolescents and caregivers benefitting from psychosocial, mental health support services and multi-sectoral livelihood support 575,000 | Target

549.841 25.159

Number of community members and caregivers of conflict affected children who

benefit from child care and child protection information 250,000 | Target

 $\label{lem:number} \mbox{Number of children, adolescents and caregivers benefiting from mine-risk education.}$ 

475,000 | Target

2: Children facing protection risks (violence, neglect, abuse and family separation) receive integrated case management and referral to specialised services.

Number of children affected by protection risks (family separation, violence, neglect, abuse, etc.) benefitting from follow-up

6,000 | Target

Number of unaccompanied and separated children reunifed with their families

1,400 | Target

100.883

Number of children affected by protection risks (family separation, violence, neglect, abuse, etc.) placed in alternative care arrangements

6,000 | Target

1 111

4.845

Number of children and adolescents affected by protection risks who receive

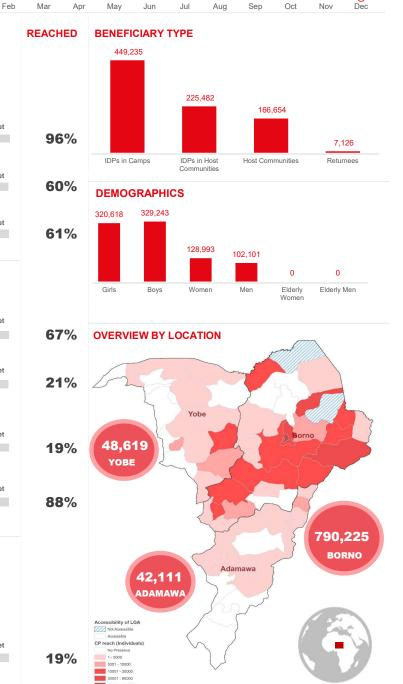
specialized support services

3: Grave violations against children are monitored and reported; and children and adolescents who have suffered from such violations, including those formerly associated with armed groups or those returning from captivity, are supported to

Number of children and adolescents suffering from grave child rights violations, including those formerly associated with armed groups or returning from captivity, who benefited from socio-economic assistance to successfully reintegrate into their communities.

successfully reintegrate into their communities.

10,000 | Target





Savethe Clerk

AMERICAN UNIVERSITY OF NIGERIA FOUNDATION

unicef DP MAG CODE

WIN PLAYBACK SIF

**PARTNERS**