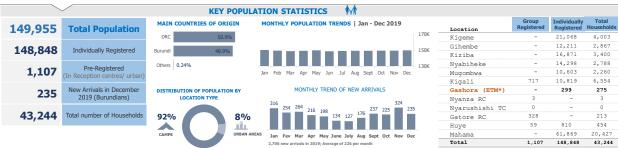
UNHCR Rwanda - Monthly Population Statistics

as of 31st December 2019







DEMOGRAPHICS



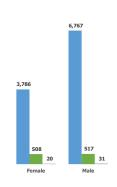


Age (year	0-4	5-11	12-17	18-59	60+	Total	Percentag
Female	12,361	13,910	10,672	35,179	3,206	75,328	50.6%
Male	12,540	14,306	10,890	33,378	2,406	73,520	49.4%
Total	24,901	28,216	21,562	68,557	5,612	148,848	
	16.78	19.0%	14.5%	46.1%	3.8%	Average f	amily size

COUNTRIES OF ORIGIN

	0 - 4 years		5 - 11 years		12 - 17 years		18 - 59 years		60+ years		Total
untry of Origin	F	М	F	M	F	М	F	М	F	М	Total
Afghanistan	0	0	0	0	0	0	1	1	0	0	2
Angola	2	0	0	0	0	0	4	1	1	0	8
Burundi**	6,522	6,605	6,234	6,693	4,260	4,414	15,504	19,947	1,151	895	72,225
Chad	0	0	0	0	0	1	1	3	0	0	5
Central Africa	0	0	0	0	0	0	0	1	0	0	1
Cameroon	0	0	1	0	1	1	1	1	0	0	5
DR Congo	5,830	5,930	7,669	7,609	6,386	6,352	19,626	13,301	2,054	1,509	76,266
Eritrea*	3	3	1	1	22	98	28	91	0	0	247
Ethiopia*	0	0	0	0	3	3	0	2	0	1	9
Guinea	0	0	0	0	0	0	0	1	0	0	1
Haiti	0	0	0	1	0	0	0	0	0	0	1
Kenya	0	0	0	0	0	0	0	1	0	0	1
Somalia*	3	1	2	1	0	16	12	10	0	1	46
South Sudan	0	1	1	0	0	1	1	6	0	0	10
Sudan*	0	0	0	1	0	4	1	11	0	0	17
Tanzania	1	0	1	0	0	0	0	1	0	0	3
Uganda	0	0	1	0	0	0	0	0	0	0	1
Total	12,361	12,540	13.910	14,306	10,672	10,890	35,179	33,378	3,206	2,406	148,848

URBAN REFUGEES (GENDER AND NATIONALITY)



■ Burundian ■ Congolese ■ Other

REFUGEES* FROM DEMOCRATIC REP. OF THE CONGO

Areas of original	in	
North Kivu	67,355	88.3%
South Kivu	6,694	8.8%
Haut-Katanga	1,283	1.7%
Ituri	145	0.2%
Maniema	126	0.2%
Kasai Orient	21	0.0%
Mai-Ndombe	11	0.0%
Equateur	7	0.0%
Kongo Centra	7	0.0%
Other	617	0.8%
Total	76,266	

Total	76,26

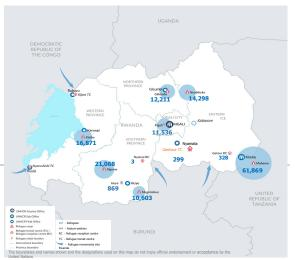
REFUGEES* FROM BURUNDI

Areas of origin		
Kirundo	42,216	58.5%
Bujumbura Mairie	11,778	16.3%
Muyinga	8,718	12.1%
Ngozi	2,706	3.7%
Karuzi	1,312	1.8%
Cibitoke	788	1.1%
Kayanza	855	1.2%
Ruyigi	511	0.7%
Gitega	483	0.7%
Bubanza	309	0.4%
Other	2,549	3.5%
Total	72,225	

*	Includes	asylum-seekers

1

POPULATION DISTRIBUTION BY LOCATION IN RWANDA



pecific Need		
Child at risk	859	4.4%
Disability	4,462	23.0%
Family unity	523	2.7%
Older person at risk	2,058	10.6%
Serious medical condi	3,041	15.7%
SGBV	968	5.0%
Single parent caregiv	2,541	13.1%
Legal & physical prot	228	1.2%
Torture	585	3.0%
Unaccompanied or sepa	2,111	10.9%
Woman at risk	2,016	10.4%
Total	19,392	



FAMILY SIZE BREAKDOWN

ETM BREAKDOWN BY COO AND GENDER

ountry of Origin (ETM)	Female	Male	Total
Eritrea	52	186	238
Somalia	14	23	37
Sudan	1	16	17
South Sudan	0	1	1
Ethiopia	3	3	6
Total	70	229	299

^{**}Total number of Burundians is the individually registered plus the group registered (72225 + 1107 = 73332)

There are 921 Rwandan spouses of registered refugees. They are not included in the above breakdowns.

For More Information: http://data.unhcr.org/drc/country.php?id=182 and http://data2.unhcr.org/en/situations/burundi/location/2006
Contact: Philip Kibui (E-mail: kibui@unhcr.org)

* ETM: Emergency Transit Mechanism