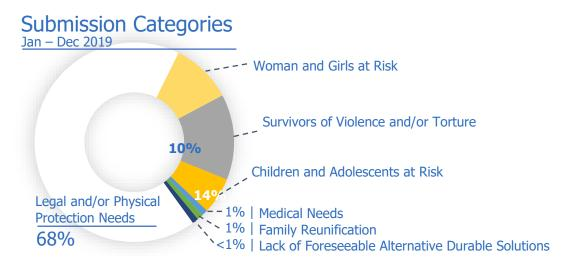
NHCR | Resettlement Factsheet for Jordan | January 2020



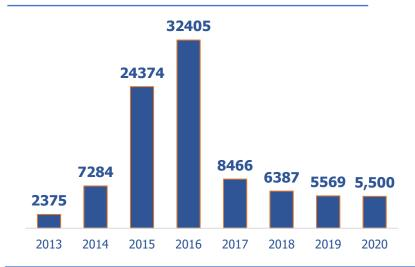
By Gender

Females as % of total submissions	49%
Males as % of total submissions	51%
Others/unknown as % of total submissions	0%

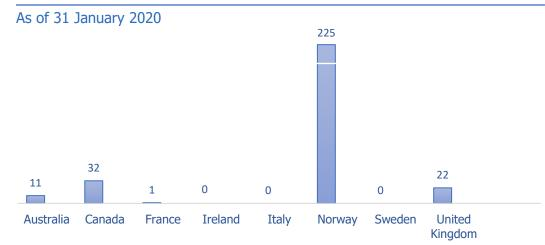
By Age

Group 0-17 years as % of total submissions	54%
Group 18-59 years as % of total submissions	43%
Group 60+ years as % of total submissions	3%

Submissions from 2013 - 2020



2020 Submissions



Resettlement **Process**

Pre-Processing

esettlement Processing

Post-Submission Follow-Up



Departure Arrangements



















