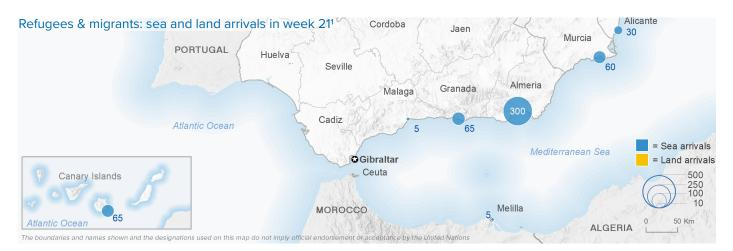


SPAIN Weekly snapshot - Week 21 (18 - 24 May 2020)

The charts below are based on figures from the Ministry of Interior and UNHCR estimates. All figures are provisional and subject to change



Total Sea and Land

7,266 Arrivals as of 24 May 2020²

Dif. last week: +181% Dif. 2019: +22%

Avg. daily arrivals Week 211 Dif. 2019: +22%

295 Avg. weekly arrivals in May so far² Dif. 2019: -32% 6,020

530 Arrivals Week 21¹ Dif. last week: +179% Dif. 2019: +78%

Sea

Dif. 2019

76 Avg. daily arrivals Week 211 Dif. 2019: +78%

290 Avg. weekly arrivals in May so far² Dif. 2019: -2%

Land (Ceuta & Melilla)

1,246 Arrivals as of 24 May 2020² Dif. 2019

* as of 24 May

Arrivals Week 21¹ Dif. last week: -Dif. 2019: -98%

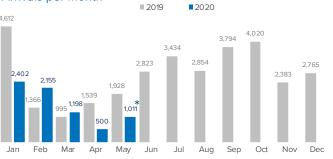
0 Avg. daily arrivals Week 211 Dif. 2019: -98%

Avg. weekly arrivals in May so far² Dif. 2019: -96%

Sea and land arrivals during the last five weeks¹

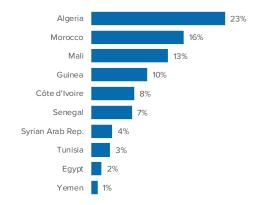


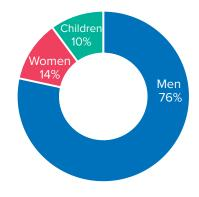
Arrivals per month²



Demographic breakdown, Jan - Mar 2020²

Most common nationalities. Jan - Mar 2020²





UNHCR / May 26 2020

²Based on figures from the Spanish Ministry of Interior and UNHCR estimates.