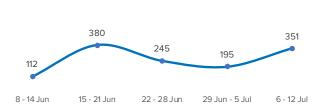
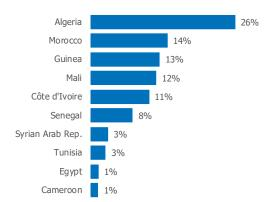


Sea and land arrivals during the last five weeks¹



Most common nationalities, Jan - May 2020²



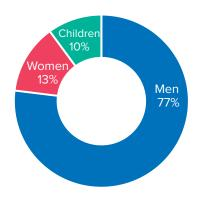
Arrivals per month² 4 612

2019 2020

*as of 12 July



Demographic breakdown, Jan - May 2020²



UNHCR / July 14 2020 Source: UNHCR Spain data portal ¹Based on UNHCR estimates

²Based on figures from the Spanish Ministry of Interior and UNHCR estimates