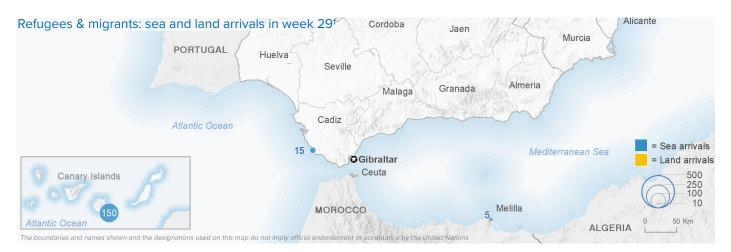


SPAIN Weekly snapshot - Week 29 (13 - 19 July 2020)

The charts below are based on figures from the Ministry of Interior and UNHCR estimates. All figures are provisional and subject to change



Total Sea and Land

9,270 19 July 2020²

Arrivals Week 29 Dif. last week: -50% Dif. 2019: -77%

Avg. daily arrivals Week 291 Dif. 2019: -77%

239 Avg. weekly arrivals in July so far² Dif. 2019: -69% 7.935

Arrivals as of 19 July 2020²

175 Arrivals Week 29¹ Dif. last week: -50% Dif. 2019: -73%

Sea

Dif. 2019

Avg. daily arrivals Week 29¹ Dif. 2019: -73%

232 Avg. weekly arrivals in July so far² Dif. 2019: -65%

Land (Ceuta & Melilla)

1,335 Arrivals as of 19 July 2020²

Dif. 2019

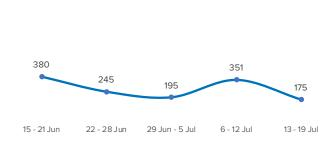
* as of 19 July

O Arrivals Week 291 Dif. last week: -Dif. 2019: -100%

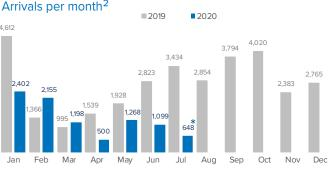
0 Avg. daily arrivals Week 291 Dif. 2019: -100%

Avg. weekly arrivals in July so far² Dif. 2019: -94%

Sea and land arrivals during the last five weeks¹

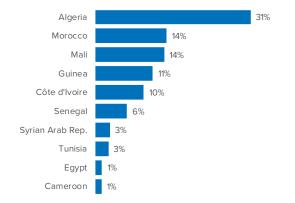


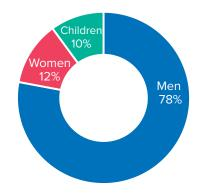
4 612



Demographic breakdown, Jan - Jun 2020²

Most common nationalities. Jan - Jun 2020²





UNHCR / July 22 2020

²Based on figures from the Spanish Ministry of Interior and UNHCR estimates