

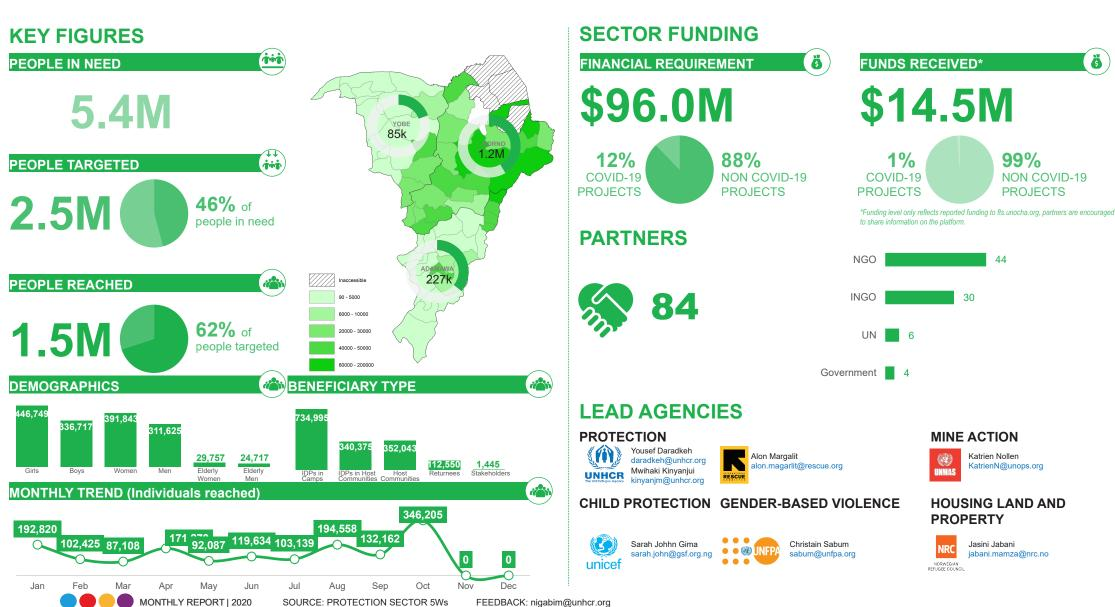
PROTECTION: MONTHLY UPDATE January - October 2020







The conflict in the BAY states is first and foremost a protection crisis and the Protection Sector response aims to provide an environment where IDPs, returnees and host communities can enjoy their rights and are enabled to re-establish their lives through child protection, gender-based violence, mine action and housing land and properties. The sector targeted 2.5 million people comprising of internally displaced persons (IDPs), IDPs and Refugee Returnees, and Host Communities, initially the sector had a financial requirement of \$82.5M to implement 76 projects this was reviewed upward to \$96M to cover for new needs resulting from the COVID-19 pandemic. As of ending October, the sector has reached 1.5 million of the people targeted with different humanitarian assistance, this includes 849,000 through General Protection activities, 374,000 through Child Protection activites, 601,000 with Gender Based Violence activities, 126,000 with Mine Action activities and 14,000 through Housing Land and Property activities. Funding remains a challenge, as of ending October the sector is funded at fifteen percent.



GENERAL PROTECTION

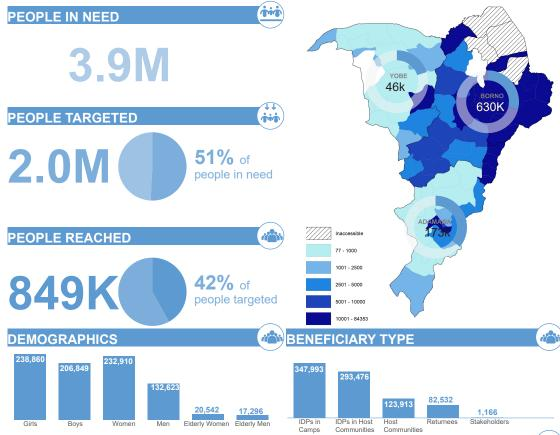
January - October 2020



46%

General Protection outlined 3 objectives for 2020 which will be achieved through a set of interventions to prevent and/or address violations of human rights including abduction, arbitrary detention, forced displacement, restricted freedom of movement, lack of documentation, human trafficking and access to justice. The specific activities will include human rights monitoring, vulnerability screening, referral mechanisms, provision of documentation and legal advice, awareness creation. As of ending Septermber the 849,080 of the people targeted has been reached through activities in the HRP.

KEY FIGURES



OVERVIEW BY SECTOR OBJECTIVES AND INDICATORS

1. Enhance civilians' protection from harm and respond to specific needs and risks with timely and comprehensive protection services.

				TARGET	
	Number of vulnerable IDPs, IDP returnees and refugee returnees screened, registered and monitored				COVERAGE
	109,730		290,270	400,000	27%
	Number of vulnerable women, girls, boys and men referred for inter-sectoral assistance that receive support services				
	42,750		57,250	100,000	43%
	Number of women, girls, boys and men with identified protection needs provided with protection-specific assistance				
	19,793		120,207	140,000	14%
	Number of vulnerable women, girls, boys and men provided with general information about availability of essential services and complaints mechanisms				
	72,037		427,963	500,000	14%
			to their rights and strengthen the overall protect provided with access to legal and land documentati		onment.
- 1					

	342,3	71	657,629	1,000,000	34%
	Number of women, girls, boys and men provided with legal aid services for access to justice				
	5,084		19,916	25,000	20%
)	Number of persons (IDP and returnees, host community members, Government officials, service providers and humanitarian workers) provided with training on protection principles				
	2,588		7,412	10,000	26%

3. Promote the creation of conditions for safe, voluntary and durable solutions and enhance freedom of

Number of women, girls, boys and men receiving protection information and assistance to counter negative coping mechanisms

231.278 268.722 500,000



MONTHLY REPORT | 2020

Newly Reached

MONTHLY TREND (Individuals reached)

Total Reached

SOURCE: PROTECTION SECTOR 5Ws

FEEDBACK: nigabim@unhcr.org

Nov

CHILD PROTECTION

January - October 2020



At least 1 million girls (53per cent) and boys (47 per cent) in need of care and protection from abuse, discrimination, exploitation, neglect and violence in north-east Nigeria are targeted with child protection interventions. Prevention and response priorities will focus on vulnerable children, their caregivers and communities amongst IDPs, returnee and host communities most affected by the conflict, and based on the level of needs, vulnerabilities and coping mechanisms. Girls and boys between the age of 6 to 17 years, including adolescents, form 28 per cent and 25 per cent of the estimated population in need of child protection services respectively. The Sub-Sector response has prioritised localities most affected by the conflict, with Adamawa State representing 13%, Borno State 77% cent and Yobe State 10% of the targeted population.

KEY FIGURES PEOPLE IN NEED

1.8M

PEOPLE TARGETED

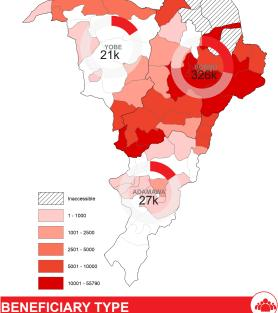
1.1M

61% of people in need

PEOPLE REACHED

374K

34% of people targeted



132,515

14,771

DEMOGRAPHICS



MONTHLY TREND (Individuals reached)



OVERVIEW BY SECTOR OBJECTIVES AND INDICATORS

1. Conflict-affected children, adolescents and caregivers' well-being is enhanced through provision of quality mental health and psychosocial support services and information on child care and protection.

Number of children a	nd adolescents benefiting t	from psychosocial support services.	TARGET	COVERAGE
102,151		441,849	544,000	19%
Number of children and adolescents benefiting from mental health services.				
<mark>2</mark> 9	1,471		1,500	2%
Number of caregivers benefiting from psychosocial support services and mental health services.				
	13,680	11,320	25,000	55%
Number of community members and caregivers of conflict-affected children who benefit from information on child care and protection.				
63,760		186,240	250,000	26%
	102,151 Number of children at 25 Number of caregivers Number of community information on child c	Number of children and adolescents benefiting to 1,471 Number of caregivers benefiting from psychosom 13,680 Number of community members and caregivers information on child care and protection.	Number of children and adolescents benefiting from mental health services. 1,471 Number of caregivers benefiting from psychosocial support services and mental health s 13,680 11,320 Number of community members and caregivers of conflict-affected children who benefit information on child care and protection.	Number of children and adolescents benefiting from psychosocial support services. 102,151 441,849 544,000 Number of children and adolescents benefiting from mental health services. 1,471 1,500 Number of caregivers benefiting from psychosocial support services and mental health services. 13,680 11,320 25,000 Number of community members and caregivers of conflict-affected children who benefit from information on child care and protection.

2. Girls and boys facing protection risks have access to comprehensive case management services

Number of girls and boys affected by protection risks who receive specialized support services.

Number of girls and boys affected by p	orotection risks who receive specialized support se			
	11,237	3,500	321%	
Number of unaccompanied and separated girls and boys reunified with their families.				
393	507	900	44%	
Number of children affected by protection risks (family separation, violence, neglect, abuse, etc.) placed in alternative care arrangements.				
1,391	3,009	4,400	32%	
Number of girls and boys living with disabilities affected by protection risks who receive specialized support services.				
	253	250	101%	

3: Grave violations against children are monitored and reported; and children and adolescents who have suffered from such violations, including those formerly associated with armed groups or those returning from captivity, are supported to successfully reintegrate into their communities.

Number of children and adolescents suffering from grave child rights violations, including those formerly associated with armed groups or returning from captivity, who benefited from socio-economic assistance to successfully reintegrate into their communities.

5,751

4,400

131%

19%

Number of conflict-affected girls, boys, women and men and young people affected by grave child rights violations who benefit from information on grave child rights violations.

57,122

242,878

300,000

MONTHLY REPORT | 2020

SOURCE: CHILD PROTECTION SUB-SECTOR 5Ws

FEEDBACK: aoluseye@immap.org, jmutiso@unicef.org

GENDER BASED VIOLENCE

January - October 2020



The overarching goal of the GBV Sub-Sector response plan is to provide safe and comprehensive services to those affected by genderbased violence and facilitate the recognition that GBV programming is the responsibility of all humanitarian actors and needs to be addressed with adequate, comprehensive and coordinated actions. The response plan is guided by three approaches: Life-saving response to survivors and those at risk of violence; GBV prevention and integration of GBV risk mitigation aimed at promoting dignity and safety in humanitarian action. Promotion of women leadership and participation in camp oversight groups will be prioritised. Emphasis is also placed on upholding the zero tolerance for Sexual Exploitation and Abuse (SEA) across the humanitarian system through promoting accountability, prevention measures and support to survivors.

accountability, prevention measures and support to survivors. **KEY FIGURES** PEOPLE IN NEED 1.9M PEOPLE TARGETED 1.3M people in need 39k PEOPLE REACHED 601K people targeted DEMOGRAPHICS BENEFICIARY 162.825 535 MONTHLY TREND (Individuals reached) Newly reached Total Reached 149,468 153,556 69,387 43,918

OVERVIEW BY SECTOR OBJECTIVES AND INDICATORS 1. Improved access to quality lifesaving and well-coordinated GBV response services for survivors and individuals at risk. Number of survivors provided with GBV case management and specialized services (medical including psychiatric services, psychosocial services, access to justice, safety options and security 200.000 34% 67.380 132.620 Number of individuals at risk who receive immediate material assistance including dignity kits 250.000 10% 224,183 Number of practitioners benefitting from training/capacity building initiatives, who demonstrate increased knowledge in improving the quality of service provision 1.585 1,000 159% 2: Enhanced wellbeing among survivors/vulnerable individuals through survivor centred service provision and GBV risk mitigation efforts into humanitarian response efforts. Number of beneficiaries who demonstrate improved capacity from peer support, mentoring/ coaching, skills building and empowerment programs 150,000 23% 115.609 34.391 Number of beneficiaries (survivors and women/girls formerly abducted/associated with the armed groups & forces, survivors of trafficking) successfully reintegrated into a healthy social environment 2,181 97.819 100.000 Number of frontline responders who demonstrate awareness on services for GBV/TIP/WAFAAG and ability to make safe referrals to appropriate assistance 162% 3.500 Number of relevant institutions/facilities (state services and humanitarian partners) that demonstrate increased capacity in provision of survivor centred services 29 15% 171 3: Strengthened community resilience and systems/institutions that prevent and respond to gender-

3: Strengthened community resilience and systems/institutions that prevent and respond to gender-based violence including harmful practices.

Number of beneficiaries who access increased social and safe economic/livelihood/income generation opportunities.

Number of relevant institutions and systems that are enabled (either established and/or strengthened) to plan, fund, and deliver multi-sectoral programmes that prevent and respond to GBV, including harmful practices

88.471

15

100.000

12%

0%

93%

Number of persons reached through sensitization, community engagement and capacity building on GBV prevention and principles that address negative social norms

449,048 33,673 482,721

Aug

11,529



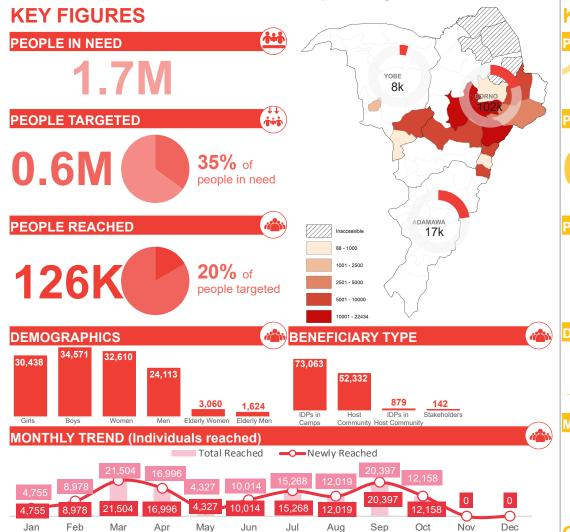
MINE-ACTION January - October 2020



January - October 2020



The target population will benefit from life-saving risk education, mapping and marking of hazardous areas, development of community-owned protection and resilience mechanisms and identification and referral of survivors and affected IDP, returnees and host communities. The Sub-Sector response will target 17 LGAs across the BAY states.



OVERVIEW BY SECTOR OBJECTIVES AND INDICATORS

1. Enhance civilians' protection from harm and respond to specific needs and risks with timely and comprehensive protection services.

TARGET Number of people (IDPs, returnees, host community members, Government officials, service providers and humanitarian workers), benefitting from mine action activities

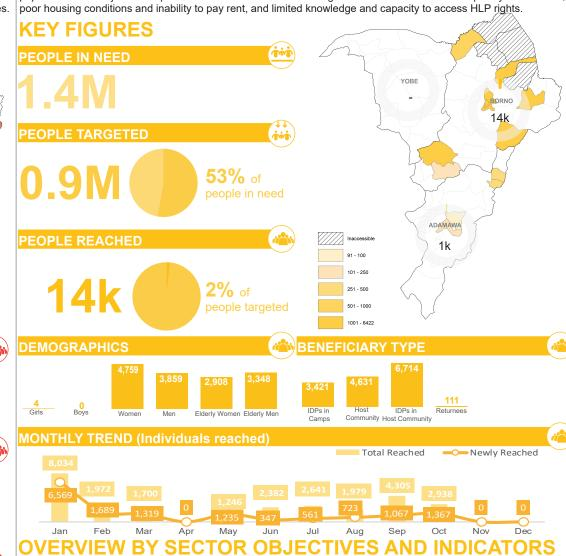
> 632.000 505.584

20%

COVERAGE

The HLP sub-sector is coordinating and strengthening HLP interventions for the displaced and conflict-affected population. This objective responds to the common HLP challenges of insecure tenure on temporary settlements,

HOUSING LAND AND PROPERTY



1. Enhance civilians' protection from harm and respond to specific needs and risks with timely and

comprehensive protection services. Number of women, girls, boys and men receiving information counseling and legal advice on housing, land and property rights.			COVERAG
	12,256	10,000	123%
Number o	of people receiving support of housing, land and property dispute management		
2.621	22.379	25,000	10%



126.416

