

COVID-19 VACCINATION IN COSTA RICA

analysis of access by asylum seekers and refugees

80+

70-79

61-69

Persons over 60 years of age

May - June, 2021

82

Male

Number of respondents by age

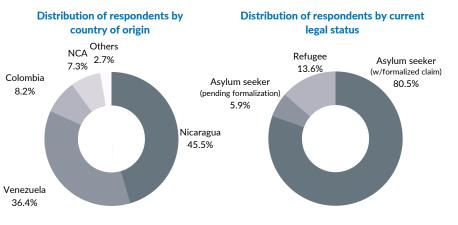
group and gender



Data collection for this analysis was conducted remotely from 6 May to 7 June 2021, using as a sample a total of **220** persons, all **asylum seekers and refugees** aged 60 and over. The sample was obtained randomly from UNHCR's database (proGres v.4), ensuring a representative sample of the registered population.

The age group of **60 years and over** was selected because, during this period and according to the Government of Costa Rica's vaccination plans, it corresponded to the group that was being vaccinated throughout the country.

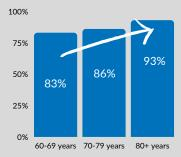




Proportion of respondents with medical conditions and/or disabilities by age group

81

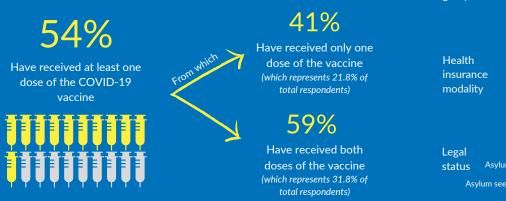
Female



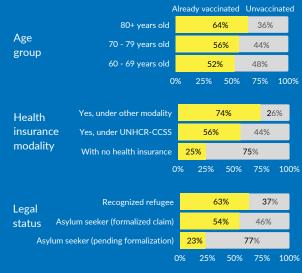
The vast majority of respondents (84%) have one or more medical conditions and/or disabilities. As can be seen in the graph above, this proportion increases with age.

Population vaccinated against COVID-19

More than half of the respondents (54%) have already received at least the first dose of the vaccine against COVID-19. This percentage drops to 39% for the population living in Costa Rica's Northern Zone and rises to 56% for the rest of the population.



Percentage of persons vaccinated according to their age, insurance modality and legal status



Population not yet vaccinated against COVID-19

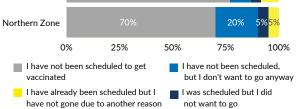
46% of the respondents have not yet been vaccinated against COVID-19, the vast majority because they have not been called to schedule their appointment or because they do not want to get vaccinated.



Reasons why respondents have not yet been vaccinated

National total	75.5%	12% 5% 8%
	70,070	12/0 5/0 6/0
Rest of the country	77%	10% 5% <mark>8,5%</mark>

As per the graph to the right, the percentage of those who have not been vaccinated because they do not want to do so is significantly higher in the Northern Zone (25%) compared to the rest of the territory (15%).



Reasons why respondents do not want to get the COVID-19 vaccine

The most common reasons people mentioned why they do not want to get vaccinated are:



#1 Distrust or fear of the vaccine (<mark>65%</mark>)



#2 Side effects (53%)



#3 Allergies or specific medical conditions (23,5%)*

* Percentages based on the individuals who said they had no intention of getting vaccinated.



Given the high percentage of people who currently distrust or fear the COVID-19 vaccine, it is essential to strengthen information campaigns in this regard, particularly in the Northern Zone of the country, where the percentage rises to **80%** of the population without intention to get vaccinated.



For more information about the analysis, you can contact the Assistant Public Health Officer, María José Barth (barthveg@unhcr.org) and the Information Management Associate, Fernanda Chacón (chaconma@unhcr.org). For more information on UNHCR's Operation in Costa Rica: <u>https://www.unhcr.org/costa-rica.html</u>.