

# **Eritrean Refugees Overview in Sudan**

are temporarily hosted in reception centres.

services and shelter.

as of 30 September 2021

#### Eritrean Refugees and Asylum-seekers



126.228

ndividuals

**Registration Status** 

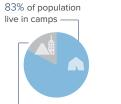
126,228

Individually Registered

Households Registered

Average Family Size

#### **Population** Distribution



Total Registered 16,634

2018 2019 <sup>2</sup> Refugee Status Determination

1.381

17% of population

live out of camps

Registration Statistics Since 2018

1,228

3.422

Persons With

Disabilities

3% of Eritrean registered population are persons with

#### Unaccompanied and Separated Children<sup>1</sup>



941

1.436 Since Jan 2018.

Total RSD<sup>2</sup> 3,633

83

2021

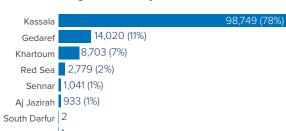
## Eritrean Refugees and Asylum-seekers Per State

UNHCR continues to receive new arrivals in East Sudan, largely from Eritrea. The Commission of Refugees (COR)

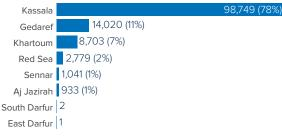
receives and assists asylum-seekers at the border where they

Within 1-2 weeks they are transported to Shagarab camps

where they undergo screening, registration, and Refugee Status Determination (RSD) while receiving life-saving

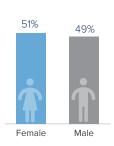


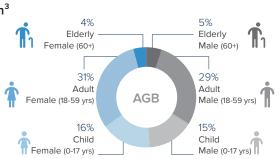
## New Arrivals Trends (2018 - 2021)



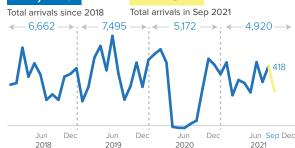
## Age-gender Breakdown<sup>3</sup>

Un-registered

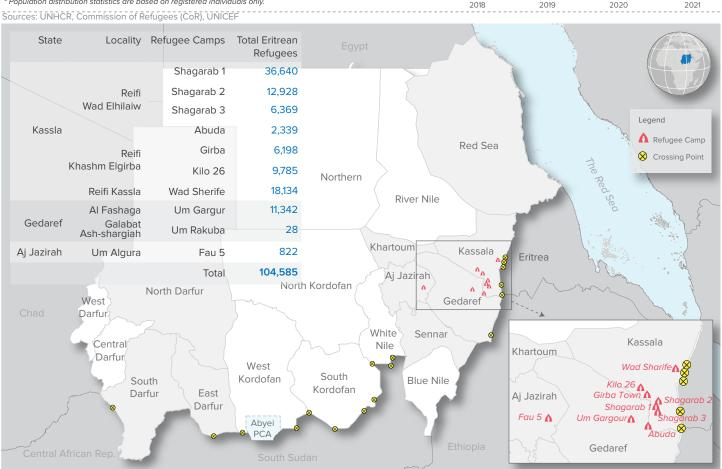




24,249 418



<sup>&</sup>lt;sup>3</sup> Population distribution statistics are based on registered individuals only.



The boundaries and names shown and the designations used on this map do not imply official endorsement or acceptance by the United Nations Abyei region: Final status of the Abyei area is not yet determined.



