

Eritrean Refugees Overview in Sudan

are temporarily hosted in reception centres.

services and shelter.

as of 30 November 2021

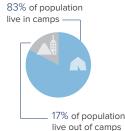
Eritrean Refugees and Asylum-seekers







Population Distribution



Total Registered 16,769

1.381

Registration Statistics Since 2018

1,228

Persons With Disabilities

3.426

3% of Eritrean registered population are persons with

Unaccompanied and Separated Children¹



941

1.436 2 Jan 2018 Individually registered)

83

Total RSD² 3,633

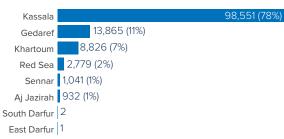
Eritrean Refugees and Asylum-seekers Per State

UNHCR continues to receive new arrivals in East Sudan, largely from Eritrea. The Commission of Refugees (COR)

receives and assists asylum-seekers at the border where they

Within 1-2 weeks they are transported to Shagarab camps

where they undergo screening, registration, and Refugee Status Determination (RSD) while receiving life-saving



'2018 '2019 ² Refugee Status Determination '2020 '2021

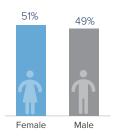
Registration Status

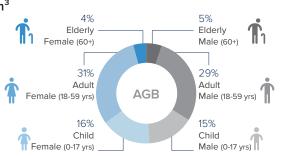


Households Registered

Un-registered

Age-gender Breakdown³

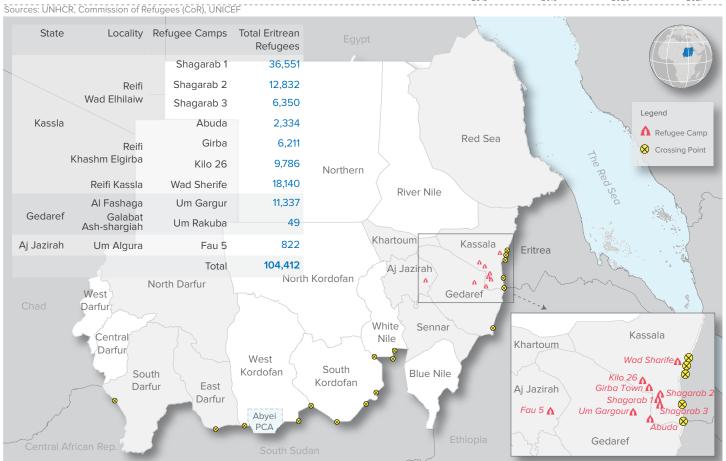




New Arrivals Trends (2018 - 2021)



³ Population distribution statistics are based on registered individuals only.



The boundaries and names shown and the designations used on this map do not imply official endorsement or acceptance by the United Nations Abyei region: Final status of the Abyei area is not yet determined.



