

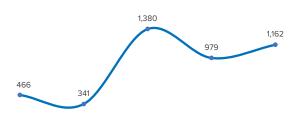
# SPAIN Weekly snapshot - Week 52 (27 Dec 2021 - 2 Jan 2022)

The charts below are based on figures from the Ministry of Interior and UNHCR estimates. All figures are provisional and subject to change



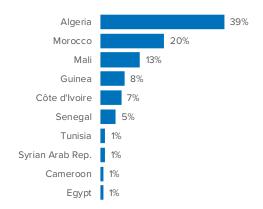
ıta & Melilla)	Land (Ceu	Sea		Total Sea and Land	
-21% Dif. 2020 18 Arrivals Week 52 <sup>1</sup> Dif. last week: -36% Dif. 2020: -13%	<b>1,218</b> Arrivals as of 31 Dec 2021 <sup>2</sup>	41,979 Arrivals as of 31 Dec 2021 <sup>2</sup> +4% Dif. 2020 1,144 Arrivals Week 52 <sup>1</sup> Dif. last week: +20% Dif. 2020: +25%		<b>5,197</b> Is as of : 2021 <sup>2</sup> <b>1,162</b> Arrivals Week 52 <sup>1</sup> Dif. last week: +19% Dif. 2020: +25%	
aily arrivals Week 52 <sup>1</sup> Dif. 2020: -13%	Avg. da	163 Avg. daily arrivals Week 52 <sup>1</sup> Dif. 2020: +25%		166 Avg. daily arrivals Week 52 <sup>1</sup> Dif. 2020; +25%	
<b>18</b> arrivals in Dec so far <sup>2</sup> Dif. 2020: -6%	Avg. weekly a	925 Avg. weekly arrivals in Dec so far <sup>2</sup> Dif. 2020: -8%		943 Avg. weekly arrivals in Dec so far <sup>2</sup> Dif. 2020: -8%	

#### Sea and land arrivals during the last five weeks<sup>1</sup>



29 Nov - 5 Dec 6 - 12 Dec 13 - 19 Dec 20 - 26 Dec 27 Dec - 2 Jan

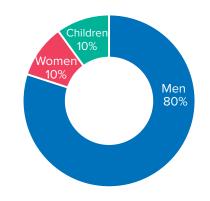
### Most common nationalities, Jan - Sep 2020<sup>2</sup>



## Arrivals per month<sup>2</sup>



#### Demographic breakdown, Jan - Sep 2020<sup>2</sup>



## UNHCR / Jan 12 2022

43,19 Arrivals as of 31 Dec 2021<sup>2</sup>

Source: UNHCR Spain data portal & Ministry of Interior Note: Data of arrivals in Ceuta on 17 and 18 May are not included. 18ased on UNHCR estimates.

<sup>2</sup>Based on figures from the Spanish Ministry of Interior and UNHCR estimates