

SPAIN Weekly snapshot - Week 3 (17 - 23 Jan 2022)

The charts below are based on figures from the Ministry of Interior and UNHCR estimates. All figures are provisional and subject to change

Refugees & migrants: sea and land arrivals in week 31



Arrivals in Spain

2,574 Arrivals as of 23 Jan 2022² +13% Dif. 2021

2,545 Sea ArrivalsDif. 2021: +16%

Land Arrivals² Dif. 2021: -64%

967
Arrivals Week 3¹
Dif. last week: +75%
Dif. 2021: +39%

■ Western Mediterranean

926Arrivals as of 23 Jan 2022²

+25% Dif. 2021

897 Sea Arrivals² Dif. 2021: +36%

Land Arrivals² Dif. 2021: -64%

109
Arrivals Week 31
Dif. last week: +2%
Dif 2021: -52%

Northwest African maritime (Canary Islands)


1,648 Arrivals as of 23 Jan 2022² +**7**%
Dif. 2021

1,648 Sea Arrivals²
Dif. 2021: +7%

858
Arrivals Week 3¹
Dif. last week: +92%

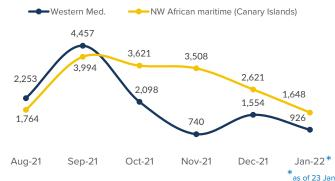
Dif 2021: +83%

Arrivals in Spain during the last five weeks¹

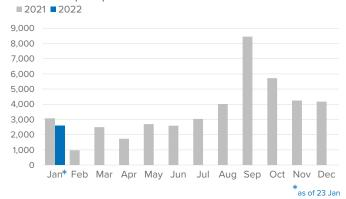


20 - 26 Dec 27 Dec - 2 Jan 3 - 9 Jan 10 - 16 Jan 17 - 23 Jan

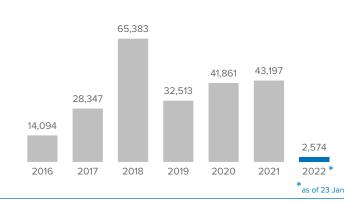
Arrivals in Spain by route during the last six months¹



Arrivals in Spain per month²



Arrivals in Spain per year²



UNHCR / Jan 26 2021

Source: UNHCR Spain data portal

²Based on figures from the Spanish Ministry of Interior and UNHCR estimates.