

## SPAIN Weekly snapshot - Week 7 (14 - 20 Feb 2022)

The charts below are based on figures from the Ministry of Interior and UNHCR estimates. All figures are provisional and subject to change

Refugees & migrants: sea and land arrivals in week 7<sup>st</sup>



#### **Arrivals in Spain**

6,674 Arrivals as of 20 Feb 2022<sup>2</sup> +77% Dif. 2021

**6,587**Sea Arrivals<sup>2</sup>
Dif. 2021: +81%

**87 Land Arrivals**Dif. 2021: -29%

281
Arrivals Week 7<sup>1</sup>
Dif. last week: -79%
Dif. 2021: +16%

#### **■ Western Mediterranean**

**1,730**Arrivals as of 20 Feb 2022<sup>2</sup>

+15% Dif. 2021

**1,643**Sea Arrivals<sup>2</sup>
Dif. 2021: +19%

Land Arrivals<sup>2</sup> Dif. 2021: -29%

Arrivals Week 7<sup>1</sup>
Dif. last week: -59%
Dif 2021: -18%

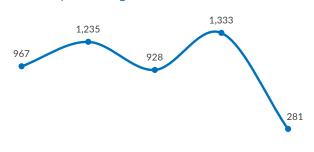
# Northwest African maritime (Canary Islands)

4,944 Arrivals as of 20 Feb 2022<sup>2</sup> +118% Dif. 2021

**4,944 Sea Arrivals**<sup>2</sup>
Dif. 2021: +118%

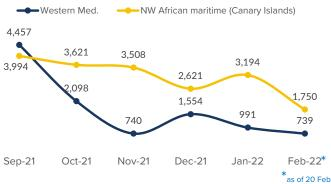
137
Arrivals Week 7<sup>1</sup>
Dif. last week: -86%
Dif 2021: +108%

#### Arrivals in Spain during the last five weeks<sup>1</sup>

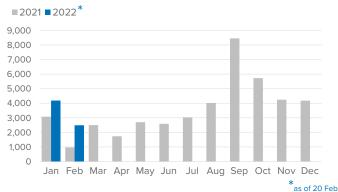


17 - 23 Jan 24 - 30 Jan 31 Jan - 6 Feb 7 - 13 Feb 14 - 20 Feb

### Arrivals in Spain by route during the last six months<sup>1</sup>



### Arrivals in Spain per month<sup>2</sup> Arriv



#### Arrivals in Spain per year<sup>2</sup>

