

# **Central African Republic Refugees in Sudan**

as of 28 February 2022

### **CAR Refugees** and Asylum-seekers



27.867

Individuals

Average Family Size

### **Population** Distribution



169 1% of CAR registered

Persons with

Disabilities

population are persons with

Elderly

39%

Adult

Child

Male (18-59 vi

Male (0-17 yrs)

Male (60+)

## Unaccompanied and Separated Children

149

<sup>1</sup> Um Shalaya camp in Azum/ Central Darfu

99% of population

live out of camps

#### **Registration Status**



11.121

5.109

44%

Age-gender Breakdown<sup>3</sup>

56%

Un-registered

Households

Registered

2%

Elderly

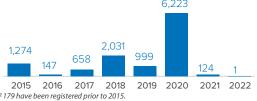
22% Adult

20%

Child

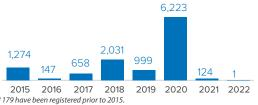
Female (60+)

Female (18-59 yrs)



**AGB** 

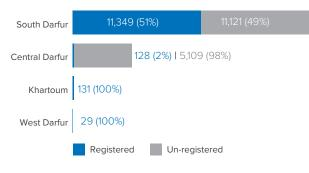
# Registration Since 2015<sup>2</sup>



The spark of inter-communal violence in September 2019 have led refugees from Central African Republic (CAR) to flee to safety in Sudan.

With more than 10,000 refugees arriving in 2020 and the situation along the CAR-Sudan border remaining tense and volatile, UNHCR has revised its planning figure for arrivals from CAR to 10,000 individuals by end of 2021.

### CAR Refugees and Asylum-seekers Per State

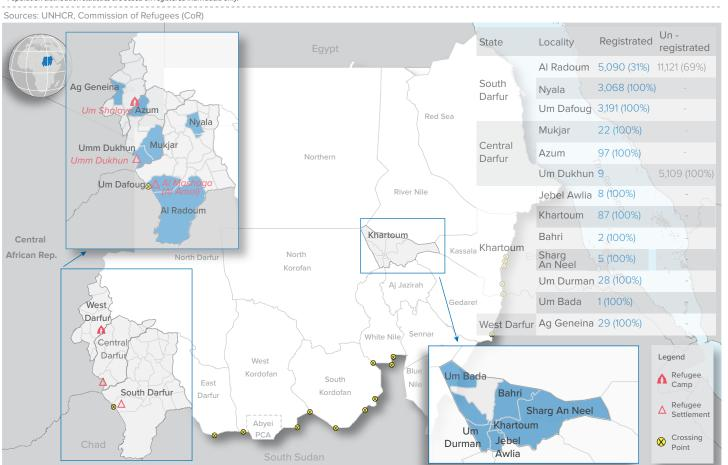




Jan Feb Mar Apr May Jun Jul Aug Sep Oct Nov Dec

Female Female (0-17 yrs)

<sup>3</sup> Population distribution statistics are based on registered individuals only.



The boundaries and names shown and the designations used on this map do not imply official endorsement or acceptance by the United Nations. Abyei region: Final status of the Abyei area is not yet determined.



