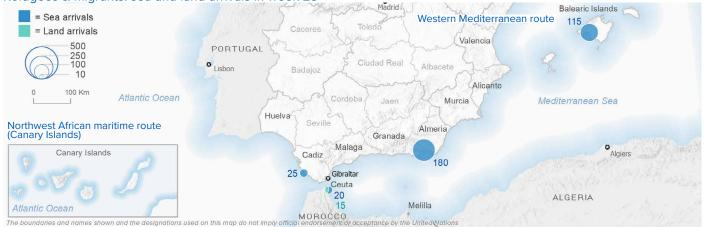


SPAIN Weekly snapshot - Week 23 (6 - 12 Jun 2022)

The charts below are based on figures from the Ministry of Interior and UNHCR estimates. All figures are provisional and subject to change

Refugees & migrants: sea and land arrivals in week 231



Arrivals in Spain

13,841 Arrivals as of 12 Jun 2022² +15% Dif. 2021

12,534 Sea Arrivals² Dif. 2021: +8%

1,307Land Arrivals²
Dif. 2021: +208%

357 Arrivals Week 23Dif. last week: -58%
Dif. 2021: -41%

■ Western Mediterranean

5,030 Arrivals as of 12 Jun 2022²

3,723 Sea Arrivals²
Dif. 2021: -31%

Dif. 2021

1,307Land Arrivals²
Dif. 2021: +208%

357
Arrivals Week 23¹
Dif. last week: +21%
Dif. 2021: +20%

Northwest African maritime
(Canary Islands)

8,811Arrivals as of 12 Jun 2022²

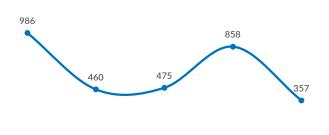
+43% Dif. 2021

8,811Sea Arrivals²
Dif. 2021: +43%

Arrivals Week 23¹
Dif. last week: -100%

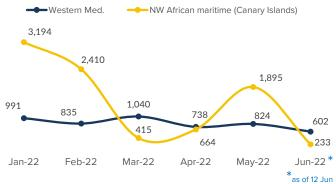
Dif. 2021: -100%

Arrivals in Spain during the last five weeks¹

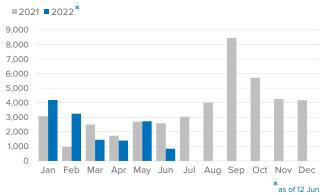


9 - 15 May 16 - 22 May 23 - 29 May 30 May - 5 Jun 6 - 12 Jun

Arrivals in Spain by route during the last six months²



Arrivals in Spain per month² Arriva



Arrivals in Spain per year²

