

Cash-Based Interventions Dashboard

Uganda Refugee Response Plan (RRP) 2022-2023

January - March 2022

Overview

Achievements

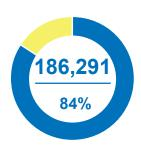
Many partners scaled up interventions to support the new arrivals as well as meet the needs of existing refugees. Digitalizing cash transfers through agency banking and mobile money ensured that vulnerable households received cash assistance in a timely, efficient and discreet manner. Financial literacy trainings were delivered in all settlements to support vulnerable households utilize the cash appropriately. This quarter saw the engagement of more financial service providers in the refugee response, most of whom are now developing tailor made financial products for refugees. Initiatives to link refugees with financial service providers through credit facilities will expand access to credit by refugees. The link between humanitarian cash transfers and the longer, more sustainable social protection transfers continues to be a key discussion amongst cash partners in Uganda.

Challenges

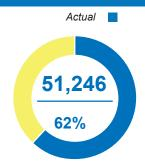
This quarter saw an increase in food and commodity prices attributed to global increase on fuel prices / inflation. As a result, many households that were previously food secure, particularly in South West region, experience food insecurity. As implementation of digitization of cash continues, it was evident that the merchant payment system was not fully appreciated and utilized by refugees. Partners implementing cash assistance will the CWG work with MNO to provide a sustainable solution to promote the use of merchant payments among refugee populations.

Key priorities and gaps
The priority in Q2 will be to update Education, food security and livelihoods MEB components. As the IPE process is finalized, the key focus will be the implementation of targeted cash transfers to ensure the most vulnerable get the assistance they need to meet their basic needs. A referral mechanism established by the Uganda Cash Consortium will complement sectoral cash provided to vulnerable households, education for school going children as well as address protection concerns. Finally, Q2 will have more engagements with key FSPs and will enhance access to credit for refugees and increase financial and digital literacy training.

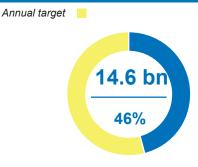
Key indicators



Households receiving any form of cash-based assistance* Target: 221,000



Households receiving multipurpose cash-based assistance Target: 83,000



Total Amount of multipurpose cash and voucher assistance provided Target: 31.6 billion UGX

Objective: Access to cash and voucher assistance for basic needs expanded

Indicator	Actual	Target/Standard ('22)	Actual 🔳 against annual target 🦳		
Households receiving any form of cash-based assistance*					
- Congolese and other refugees	108,431	116,000	93%		
- South Sudanese refugees	68,281	100,400	68%		
- Burundian refugees	9,579	4,000	>100%		
Households receiving multi-purpose cash-based assistance					
- Congolese and other refugees	26,148	34,000	77%		
- South Sudanese refugees	23,230	47,000	49%		
- Burundian refugees	1,868	2,000	93%		
Amount of multi-purpose cash and voucher assistance					
- Congolese and other refugees	3.60 bn	21.4 bn	17%		
- South Sudanese refugees	10.63 bn	8.8 bn	>100%		
- Burundian refugees	0.36 bn	1.4 bn	26%		

Objective: Financial inclusion and access to financial services promoted

Indicator Actual Target/Standard ('22) Actual against annual target

Individuals receiving financial literacy trainings

eunice.mwende@wfp.org +256781771939

- Congolese and other refugees	64,004	10,000	>100%
- South Sudanese refugees	59,488	14,000	>100%
- Burundian refugees	6,776	1,000	>100%

Achievements data: ActivityInfo Sector contacts: Eunice Mwende

Monther Alaff

Stephan Deutscher alaff@unhcr.org +256782489287

stephan.deutscher@wfp.org +256781049813

Author: UNHCR Representation in Uganda

Feedback: ugakaimug@unhcr.org Published: July 2022

For more info: www.ugandarefugees.org

Note: indicators marked with * add up multiple forms of cash and voucher asistance and have the potential for overlap

Cross-sectoral analysis of all cash-based interventions (amounts in UGX)

Amount of cash transfers by sector (in billions)

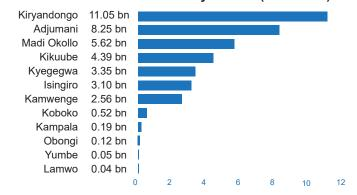
Food Security 22.73 bn CBI 16.14 bn L&R 0.36 bn E&E 0.02 bn

Note: for Livelihoods & Resilience the value of CBI interventions is only based on cash-for-work, as amounts for households who received productive assets through cash are not available. Host community interventions are included in all cases.

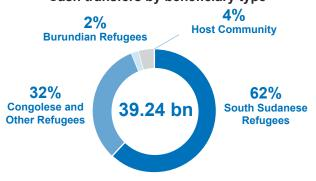
Amount of cash transfers by partner (in billions)



Amount of cash transfers by district (in billions)



Cash transfers by beneficiary type



Operational presence

