





Refugees and Asylum-seekers

August 2022

Registered Population

874,239

2,234 871,985 Refugees

Asylum seekers

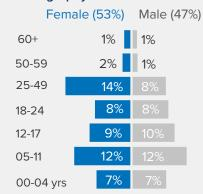
Households 208,052

Average family size

Country of origin

	Individual	%
South Sudan	405,253	46%
Somalia	250,097	29%
Eritrea	161,781	19%
Sudan	48,046	5%
Kenya	4,034	<1%
Yemen	2,469	<1%
Congo DRC	1,056	<1%
Syrian Arab Republic	668	<1%
Other	835	<1%
Total	874,239	

Demography





Adolescents and

Youth (12-24 yrs)

295,270 (34%)



Women & Children 720,331 (82%)



Persons with Disabilities 2,261



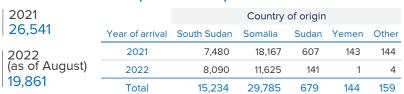
Women (18-55 yrs) 196.939 (23%)

Unaccompanied and Separated Children 40.674

Percentages represent proportion out of the total registered population

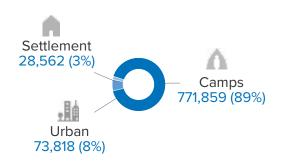
Tigray **16,034** Legend - Country of origin AFAR **SUDAN** Debark South Sudan 14,366 Somalia Eritrea AMHARA Samera DJIBOUT Assosa Sudan 57,600 75.095 Kenya BENISHANGU DIRE DAWA International boundary Addis Ababa Region boundary 71,804 43 Gambella HARAR Jijiga 373,294 44,486 OROMIA **ETHIOPIA** SOMALI PEOPLES! Melkadida South Omo SOUTH 4,939 204,857 **SUDAN** Borena 4,037 **SOMALIA KENYA**

New arrival trends (Individuals)





Type of accomodation



Settlements: refugees living amongst host community

Total population trend

