



Overview

As of the end of September 2022, Southern Africa hosts around **8.6 million persons of concern (PoCs) to UNHCR**. This includes 1.1 million refugees and asylum-seekers and 6.9 million internally displaced persons (IDPs), as well as others of concern, refugee returnees and IDP returnees. **The Democratic Republic of Congo (DRC) represents 77 per cent of the regional data.**

Refugees, Asylum-Seekers and Others of concern

The region hosts **785,000** refugees, **278,000** asylum-seekers and **36,000** others of concern. Among those 1.1 million PoCs, 74 per cent of them are from the countries outside of the Southern Africa region. The top five countries of origin are Central African Republic (243,000), Rwanda (242,000), DRC (228,000), Burundi (84,000) and Ethiopia (61,000).

Internally Displaced Persons (IDPs)

In Southern Africa, there are **6.9 million internally displaced persons (IDPs)**. Most of them are conflict-induced, 6.4 million, but there are also natural disaster-induced IDPs, 0.5 million. The data on IDPs are reported in DRC, Congo, Mozambique and Zimbabwe (see Figure 1).

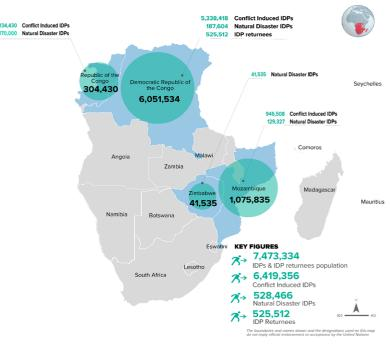


Figure 1. Number of IDPs in RBSA by Cause as of 30 September 2022

Durable Solutions

In 2022, 15,402 persons have been repatriated voluntarily thus far, with 2,805 persons repatriated in September. The largest group of returns was from Zambia to the DRC, with 2,159 persons. Further, there has been notable movements from Angola to the DRC in September, where, 47 families of 143 persons were repatriated to destinations in the DRC such as Kassai Province, Kinshassa, Kwilu Province and Goma.³

From January to September 2022, 4,497 individuals of 1,063 cases were submitted for resettlement with 57 per cent of children under age 18. 76 per cent of the submitted individuals were referred to the United States (3,417).

In the same period, 2,067 individuals departed for resettlement. The highest number of those departed also headed to the United States (1,285). In terms of country of asylums, the highest number of submitted applications were from Malawi (1,438) and Zambia (1,367). Congolese (DRC) is the nationality with the highest number of submissions (3,618) and departures (1,729).

Data Sources: proGres v4 (PRIMES) hosts the data of refugees and asylum-seekers in 11 countries. In South Africa, the data are managed by the government. In Angola, DRC, Zambia and Zimbabwe, some portions of the data are external. For IDP data, the source of DRC's IDP figure is the OCHA; the sources in Mozambique and Zimbabwe are the Displacement Tracking Matrix (DTM) of the IOM; and the source in the Republic of Congo is the government, the Ministry of Social Affairs and Humanitarian Action (MASAH).

¹ Others of concern refer to those who are not refugees, asylum-seekers, IDPs, returnees or statelessness but need assistance by UNHCR. In most cases in Southern Africa, they are family members, i.e., spouse or children, of (a) refugee(s) or (an) asylum-seeker(s).

² The Southern Africa region refers to the 16 countries covered by the Regional Bureau for Southern Africa of UNHCR including Angola, Botswana, Comoros, Congo, DRC, Eswatini, Lesotho, Madagascar, Malawi, Mauritius, Mozambique, Namibia, Seychelles, South Africa, Zambia and Zimbabwe.

³ The updated figure of voluntary repatriation to DRC affected increase of the number of refugee returnees in DRC.

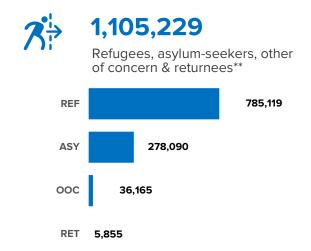
POPULATION OF CONCERN IN SOUTHERN AFRICA REGION

30 September 2022

KEY FIGURES

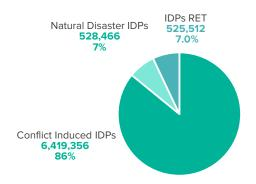
**** 8,578,563

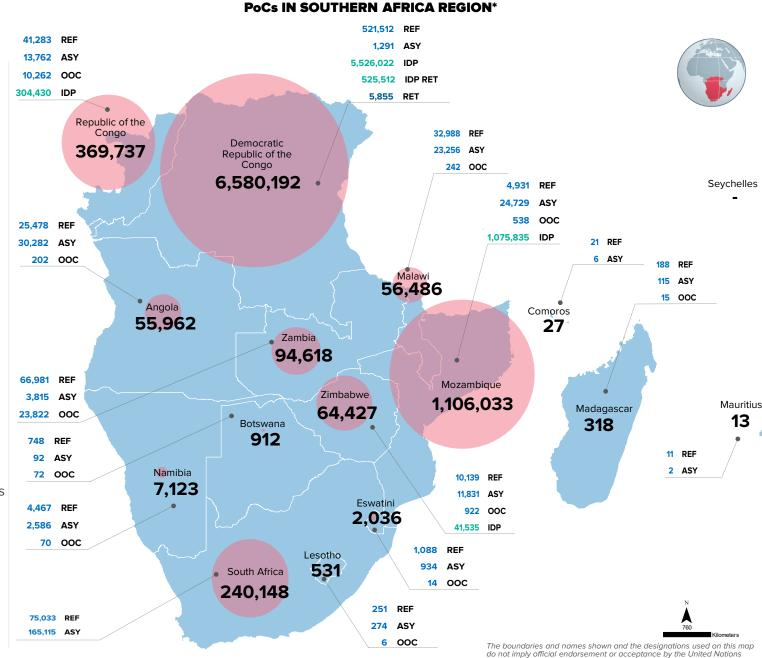
Total Population of concern





Conflict induced and Natural Disaster IDPs





Source: UNHCR Primes Government IOM OCHA UNHCR

Author: UNHCR DIMA - RSA Contact: rsarbdima@unhcr.org

Djibouti

Somalia

Comoros

PoCs in movement

of PoCs in movement

Madagascar

Onward movement within Southern Africa countries

Outward movement from Southern Africa countries

Inward movement to Southern Africa countries

The boundaries and names shown and the designations used on this map

do not imply official endorsement or acceptance by the United Nations

Seychelles

Kenya

Mozambique

200

REFUGEES AND ASYLUM-SEEKERS INVOLVED IN CROSS BORDER MOVEMENTS IN SOUTHERN AFRICA

As of 30 September 2022

Mauritius

CROSS BORDER MOVEMENTS KEY FIGURES

MAP OF THE CROSS BORDER MOVEMENTS WHERE THE FLOW INVOLVED 3 PERSONS AND MORE*

Rwanda

Burundi

Zambia

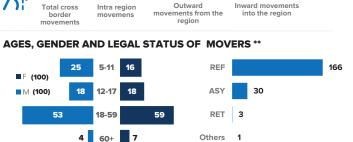
Zimbabwe

Eswatini

Lesotho

United Republic of Tanzania

Malawi











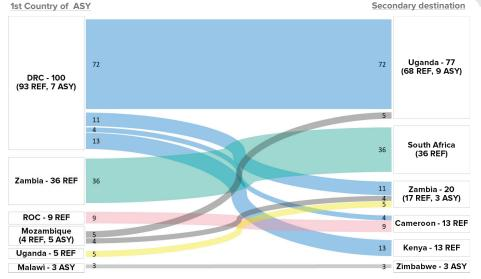
Democratic Republic

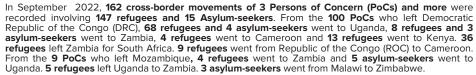
of the Congo

Botswana

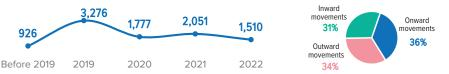
South Africa

CROSS BORDER MOVEMENTS WHERE THE FLOW INVOLVED 3 PERSONS AND MORE*





CUMULATIVE CROSS BORDER MOVEMENTS TREND PER YEAR AND PROPORTIONS SINCE 2019



*PoCs = Person of Concerns OOC = Other person of concerr

Angola

Namibia

Data sources: UNHCR PRIMES. For more information or to contribute, please contact UNHCR RBSA DIMA (rsarbdima@unhcr.org)

** REF = Refugee, ASY = Asylum-seeker,

* The flows shown are restricted only to movements of a minimum group people, therefore the totals is different from the overall movements of the month due to the exclusion. The population covers only refugees and asylum-seekers.

Comoros



2022 VOLUNTARY REPATRIATION IN SOUTHERN AFRICA

As of 30 September 2022

Seychelles

Mauritius

KEY FIGURES

7 15,042

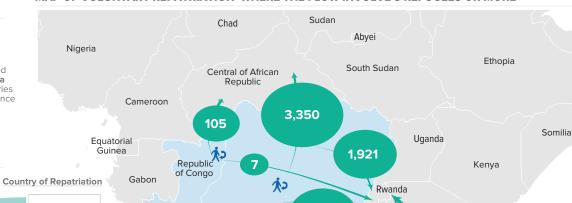
repatrieted since January 2022

6,786

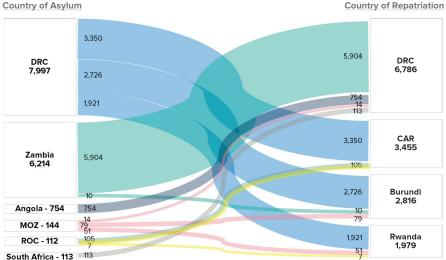
within Southern Africa Region since January

from Southern Africa Region to other countries outside of the region since January 2022

MAP OF VOLUNTARY REPATRIATION WHERE THE FLOW INVOLVE 5 REFUGEES OR MORE**

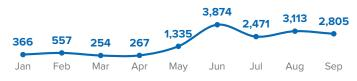


VOLREP* WHERE THE FLOW INVOLVE 5 REFUGEES OR MORE**



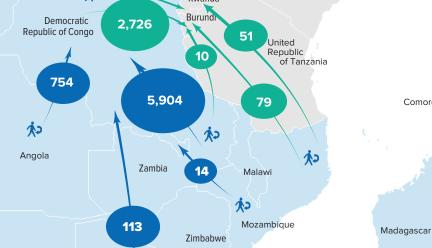
TRENDS

MONTHLY REPATRIATION SINCE JANUARY




ANNUAL REPATRIATION SINCE 2019





Lesotho

Namibia Botswana



The boundaries and names shown and the designations used on this map do not imply official endorsement or acceptance by the United Nations

South

Africa

DEMOCRATIC REPUBLIC OF THE CONGO REFUGEES SITUATION

As of 30 September 2022

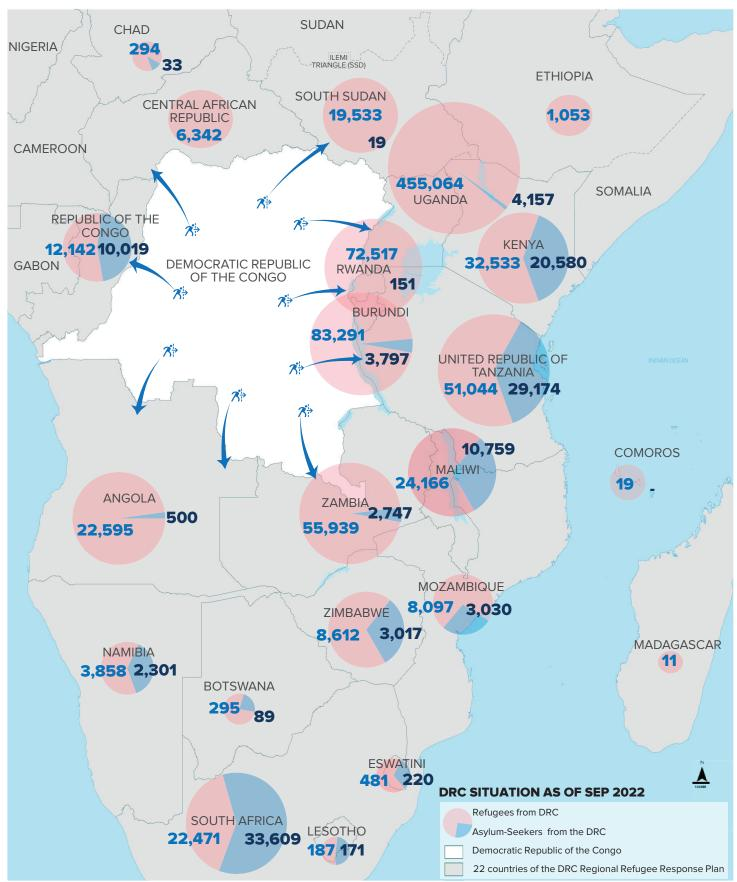
KEY FIGURES



1,004,733
Total Persons of Concern



7 124,373
Asylum-Seekers



REFUGEES RESETTLED FROM SOUTHERN AFRICA

As of 30 September 2022

RESETTLEMENT KEY FIGURES

Submitted Cases

Active Cases

Case Members

% of Submission vs Quota

Departure Cases

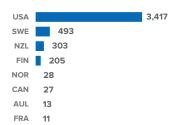
Quota

Balance (Quota/Submission): 1,986

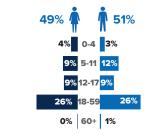
2.067

Case Members

Submitted Cases Member by Country of Submission




Departure Cases by Age and Gender



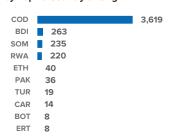
Submitted Cases Members by Top 10 Country of Asylum



Departure Cases Members by Top 10 Country of Asylum



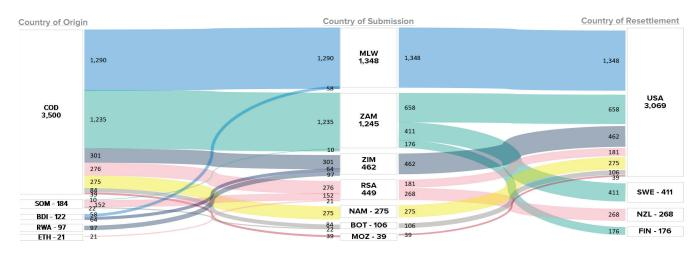
Submitted Cases Members by Top 10 Country of Origin



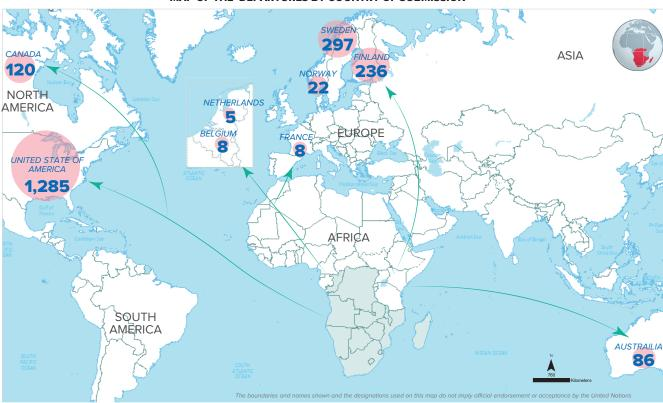
Departure Cases Members by Top 10 Country of Origin



MOVEMENTS OF GROUPS OF 10 OR MORE RESETTLEMENT CASE MEMBERS



MAP OF THE DEPARTURES BY COUNTRY OF SUBMISSION



MAP SHOWING THE NUMBER OF REPORTED PROTECTION INCIDENTS PER PROVINCE



KEY FIGURES

Number of incidents

4,573

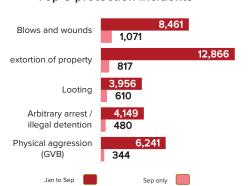
(Jan to Sep - 48,813)

Number of victims*

10.358 (Jan to Sep - 48,643) Number of provinces covered by **Protection Monitoring**

Jan to Sep Host Community

Top 5 protection incidents



Victims per top 5 protection

incidents

Looting

Blows and wounds

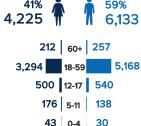
extortion of property

Arbitrary arrest / illegal

detention

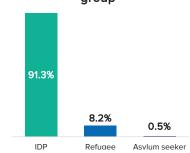
Physical aggression (GVB)

Victims by Age and Gender





Victims by PoC Population group



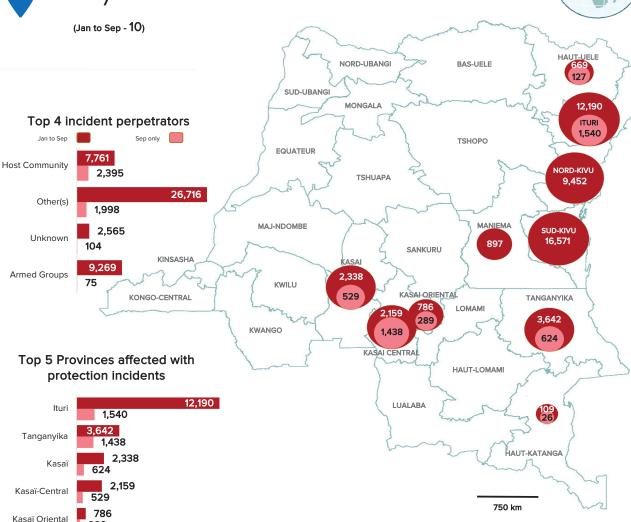
*The number of victims in this report is reflected on Refugees, IDPs, Asylum Seekers, Returnees, Residents, and Others

610

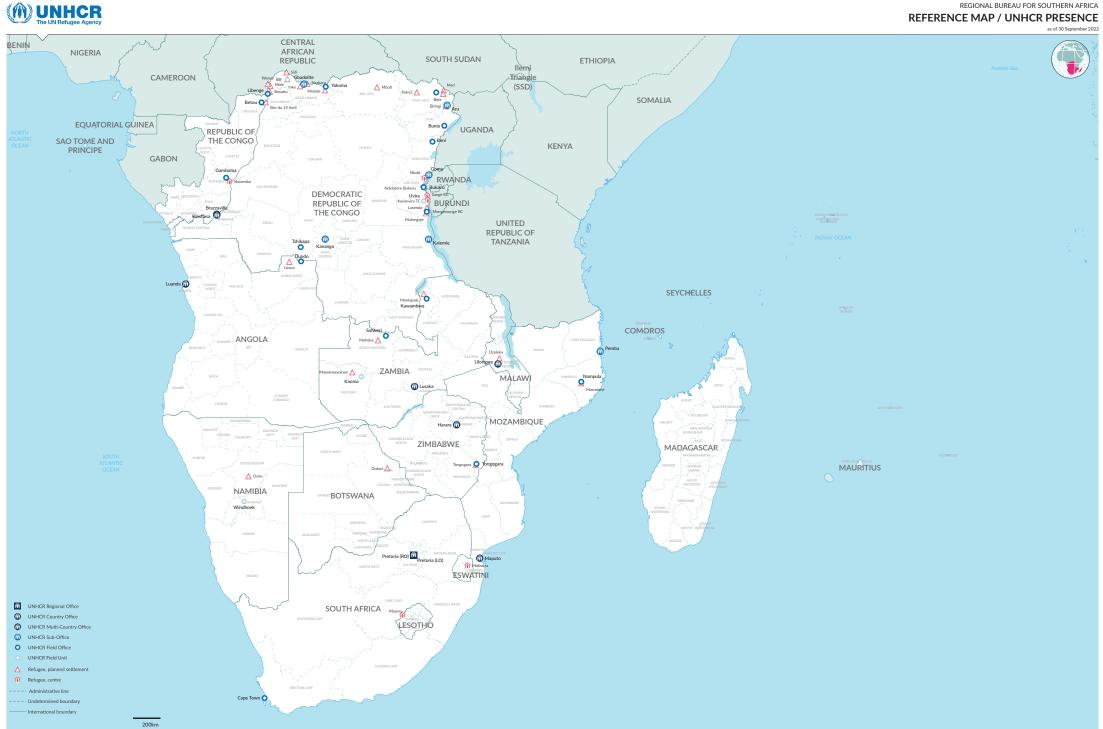
Data sources: UNHCR PRIMES. For more information or to contribute, please contact UNHCR RBSA DIMA (rsarbdima@unhcr.org)

1,071

817



The boundaries and names shown and the designations used on this map do not imply official endorsement or acceptance by the United Nations





Persons of concern in Southern Africa, Data as of 30 September 2022

Country of Asylum	Location*	Self-settled**	Refugee	Asylum-Seeker	Other of Concern	IDP by Conflict	IDP by Natural Disaster	Returned IDP	Refugee Returnee	Statelessness	Host Community	Tot
Democratic Republic of the Congo	Other	No	400,832	949	-	4,956,615	187,604	525,512	5,855	-	-	6,077,36
	IDP Camp	No	-	-	-	381,803	-	-	-	-	-	381,80
	Lusenda	No	26,596	-	-	-	-	-	-	-	-	26,59
	Meri	No	26,397	4	-	-	-	-	-	-	-	26,4
	Inke	No	17,865	1	-	-	-	-	-	-	-	17,86
	Mole	No	10,582	22	-	-	-	-	-	-	-	10,60
	Bili	No	10,242		-	-	-	-	-	-	-	10,24
	Boyabu	No	9,422			-	-	-	-	-	-	9,42
	Biringi	No	8,172	12	_	-	_	-		-	-	8,18
	Mulongwe	No	7,435		_	-	_	-	_	-	-	7,43
	Bele	No	3,339	303	-	-	_	-	-	-	-	3,64
	Mboti	No	630	-		-	_	-	-	-	-	63
	Subtotal	=	521,512	1,291		5,338,418	187,604	525,512	5,855		-	6,580,19
Mozambique	Other	No	2,032	18,690	75	946,508	129,327	-	-		-	1,096,63
	Maratane Camp	No	2,899	6,039	463	0.0,000	120,027	-	_		-	9,40
	Subtotal	-	4,931	24,729	538	946,508	129,327		-		_	1,106,03
	Other	No	35,701	9,232	10,122	134,430	170,000	-	-	-		359,48
Congo	Site du 15 Avril	No	5,582	9,232	10,122	154,450	170,000	-	-		-	6,03
	Site de Bouemba		5,562	4,214	6		<u> </u>				-	4,22
		No						-	-			
South Africa	Subtotal	-	41,283	13,762	10,262	134,430	170,000	-	-	-	-	369,73
	Unknown	Yes	75,033	165,115	-	-	-	-	-	-	-	240,14
	Subtotal	-	75,033	165,115	-	-	<u> </u>	-	-	-	-	240,14
Zambia	Meheba	No	24,822	485	9,553	-	-	-	-	-	-	34,86
	Mayukwayukwa	No	14,160	14	6,696	-	-	-	-	-	-	20,87
	Other	No	11,156	3,071	769	-	-	-	-	-	-	14,99
	Unknown	Yes	5,600	-	6,804	-	-	-	-	-	-	12,40
	Mantapala	No	11,243	245	-	-	-	-	-	-	-	11,48
	Subtotal	-	66,981	3,815	23,822	-	-	-	-	-	-	94,61
Zimbabwe	Other	No	783	28	89	-	41,535	-	-	-	-	42,43
	Tongogara	No	9,356	5,257	833	-	_	-		-	-	15,44
	Unknown	Yes	-	6,546		-	_	-	_	-	-	6,54
	Subtotal	-	10,139	11,831	922		41,535		-	-	-	64,42
Malawi	Dzaleka	No	32,988	23,256	242						_	56,48
	Subtotal	-	32,988	23,256	242		_	-	-		-	56,48
Angola	Unknown	Yes	17,393	30,024	141	-		-	-	-	-	47,55
	Lovua Settlement	No	6,374	30,024	- 171							6,37
	Other	No	1,711	258	61		-		-			2,03
				30,282	202							
	Subtotal	- N1	25,478			-	-	-	-	-	-	55,96
Namibia	Osire	No	3,872	1,381	38	-	-	-	-	-	-	5,29
	Other	No	595	1,205	32	-	-	-	-	-	-	1,83
	Subtotal	-	4,467	2,586	70	-	-	-	-	-	-	7,12
Eswatini	Other	No	1,088	934	14	-	-	-	-	-	-	2,03
	Subtotal	-	1,088	934	14	-	-	-	-	-	-	2,03
Botswana	Dukwe	No	549	8	27	-		-	-	-	-	58
	Other	No	199	84	45	-	-	-	-	-		32
	Subtotal	-	748	92	72	-	-	-	-	-	-	91
Lesotho	Other	No	251	274	6	-	-	-	-	-	-	5:
Leadino	Subtotal	-	251	274	6	-	-	-		-	-	53
Madagagar	Other	No	188	115	15	-	-	-	-	-	-	31
Madagascar	Subtotal	-	188	115	15		-			-	-	31
	Other	No	21	6	-	-	_	-	_	-	_	2
Comoros	Subtotal	-	21	6			-		-		-	2
	Other	No	11	2		_	_		_			1
Mauritius	Subtotal	-	11	2		-	-				-	1
	Jubiolai		- 11	2			-					

Notes: "Other' in the location refers to any known location other than camp or settlement sites, covering both urban and rural areas; "self-settled refers to the individuals without available information such as their names and locations, and their locations are categorised to be 'unknown'; those by location in Congo, Democratic Republic of the Congo and Zimbabwe could be different from the numbers operation report due to inconsistency in proGres v4.

Regional protection monitoring harmonization process

In line with the outcomes of the Regional IDP Stocktaking held on 25 February 2022, the Regional Bureau for Southern Africa undertook a project to harmonize the protection monitoring activities in the region. The envisioned regional harmonization aims to encourage the use of common tools to collect and analyze data on protection incidents and reinforce reporting and planning.

The regional protection monitoring harmonization focuses to:

- Set common definitions of the incident, minimum standards, and objectives of the protection monitoring.
- Standardize questionnaires to collect data but be flexible enough for field operations to add and amend questions depending on the context and needs.
- Develop reporting/product templates with a standard design and branding for UNHCR.
- Develop a narrative to explain externally why and how UNHCR does protection monitoring and identify common indicators for regional reporting.

The regional protection monitoring harmonization established a regional incident typology framework to efficiently analyze the regional protection monitoring data and, based on the existing practice from the Democratic Republic of Congo (DRC) to reach a harmonization approach with Mozambique and to explore the possibility of extending to other countries in the region impacted by forced displacements.

Population Data Analysis

Regional Bureau for Southern Africa

September 2022



United Nations High Commissioner for Refugees

UNHCR, Regional Bureau of Southern Africa

 $\textbf{Cover Photo: Democratic Republic of Congo. Burundian refugees are voluntarily repatriated.} \\ @ \textbf{UNHCR/Antonia Vadala} \\$

Contact

UNHCR RBSA DIMA, rsarb@unhcr.org;

LINKS: UNHCR RBSA data portal – Facebook – Twitter – Instagram