PROTECTION Sector Dashboard



2022 Dashboard (January -December)



This report is produced by the Protection Sector Working Group in Jordan in response to the Syria crisis. It shows progresses in project implementation and funding status during 2022. It summarizes the sector achievements and thus can be used to inform planning for the upcoming years. It will be published on Jordan Protection Working Group page on the UNHCR Operation Data Portal (The page link).

Reporting and Monitoring Phase

Implementation of Inter-Agency Appeal in Support of Jordan Response Plan

Partners by Component

REFUGEE (Including Covid): 29 Partners, 12 Gover-

norates

Locations: Ajlun, Amman, Agaba, Al Balga, Irbid, Jerash,

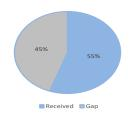
RESILIENCE: 6 Partners, 7 Governorates

Locations: , Amman, Al Balqa, Mafraq, Madaba, Zaatari

Camp, Azraq camp and Zarqa.

Funding Status (Refugee component Including Covid)

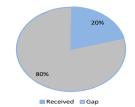
Requested: \$ 142,919,330 Received: \$ 79,232,870 Gap: \$ 63,686,460



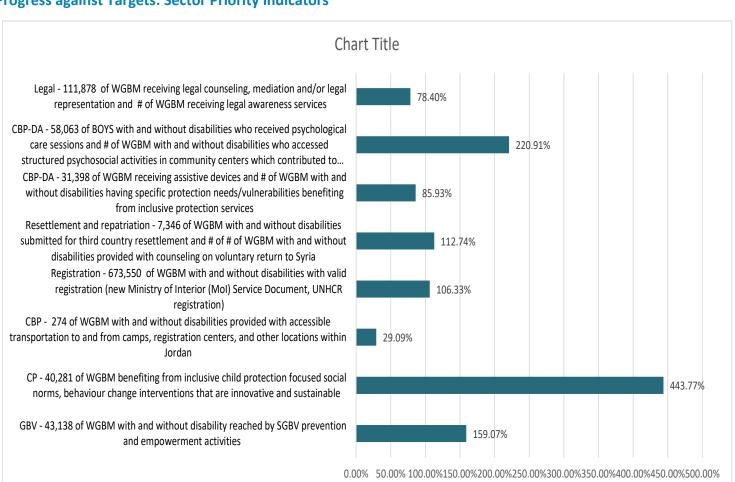
Funding Status (Resilience component)

Requested: \$ 47,251,072 Received: \$ 9,677,765 \$ 37,573,307 Gap:

Source: Financial Tracking System



Progress against Targets: Sector Priority Indicators



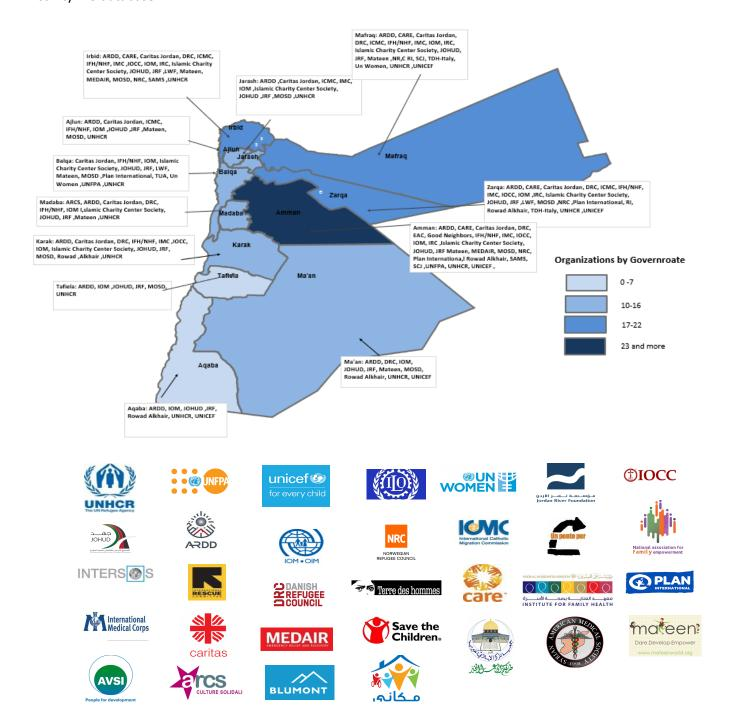


2022 Dashboard (January -December)



Organizations and coverage

The achievements described in this report are based on the inputs provided by the following organizations through the ActivityInfo database.



For more detailed information on the services provided by sector partners, please refer to the Services Advisor: http://jordan.servicesadvisor.org/

For more information on the Protection sector please visit the sector page on the UNHCR portal.