

## Joint Government of Bangladesh - UNHCR **Population Factsheet**

(as of 31 October 2023)

### **Total Rohingya Population**

# **Total Rohingya Population**

**967**,**842** individuals **1201,126** families

Newly Registered Refugees / FDMN **929,181** individuals

**★★ 193,119** families

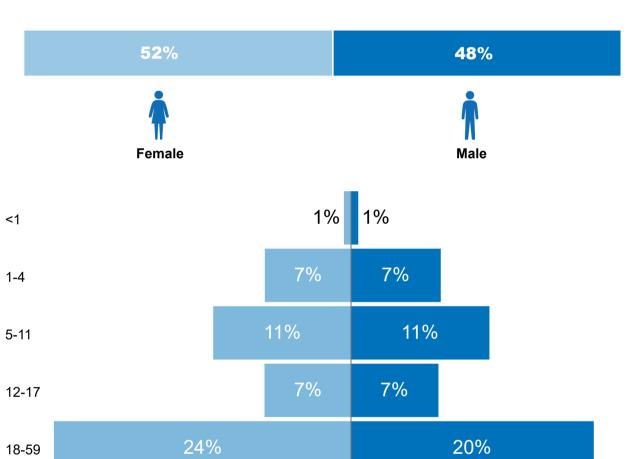
1990s' Refugees individuals families

### **Demographic Profile**

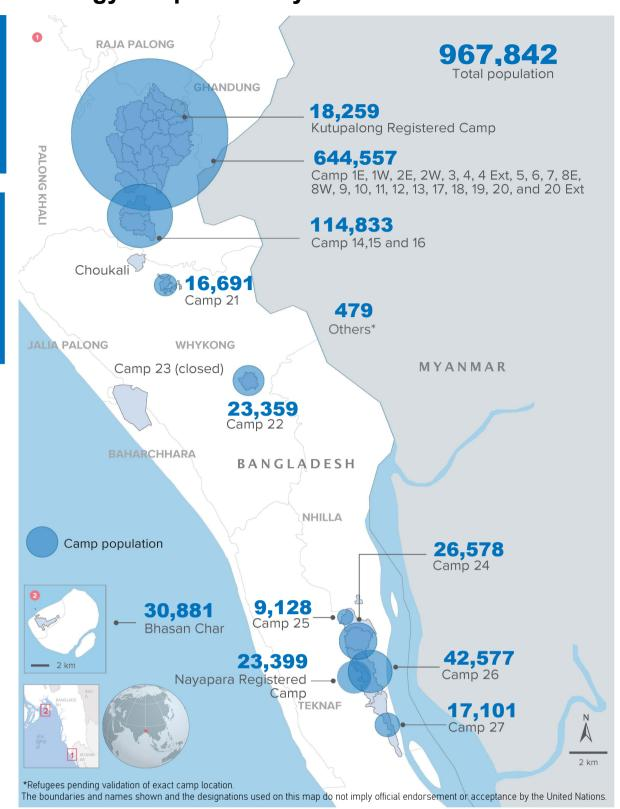






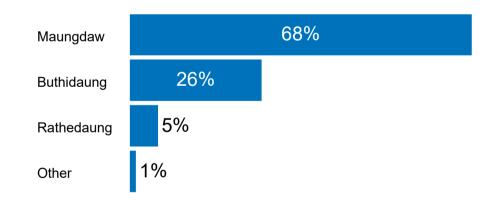


### **Rohingya Population by Location**



#### Place of origin

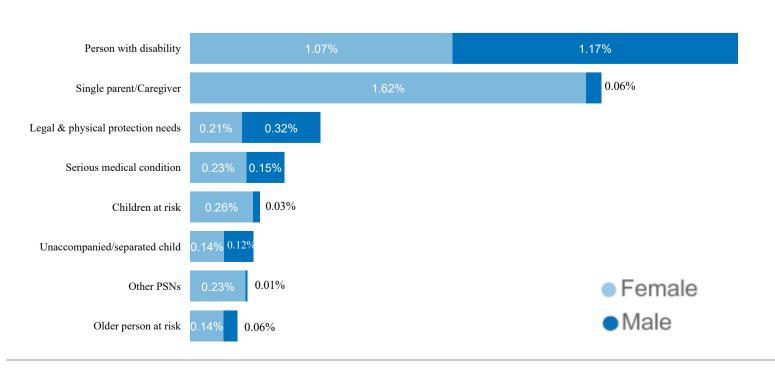
68% of the rohingya came from Maungdaw township.



## Specific needs<sup>2</sup>

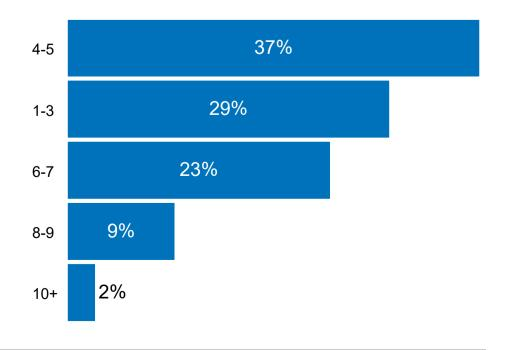
60+

4.57% of total individuals have been identified with at least one specific need,2% being Persons with Disability



### **Family Size**

is the average family size of the total registered population.



<sup>1.</sup> Population does not include 82 Bangladeshi nationals in mixed relationship with Rohingyas.

<sup>2.</sup> Numbers are based on the address updated in proGres.