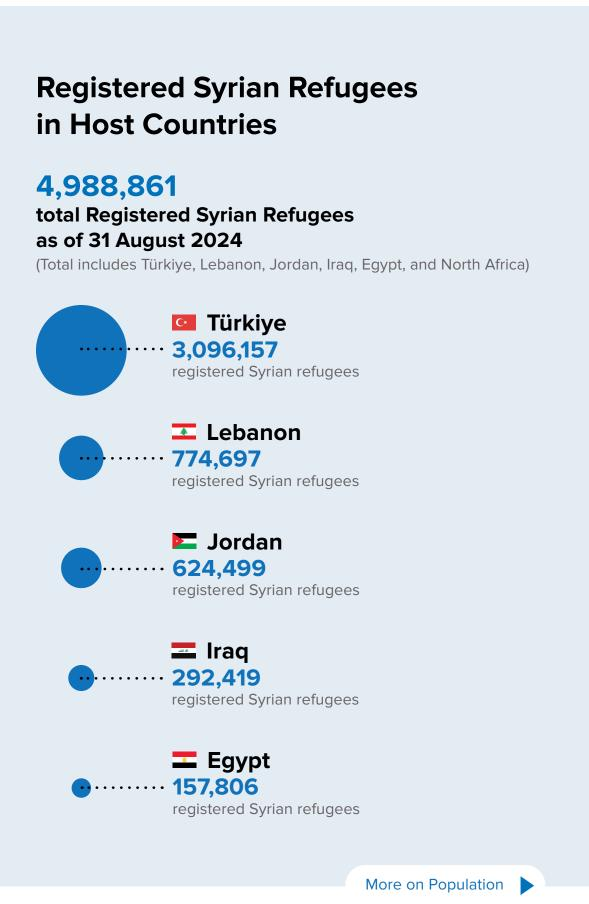


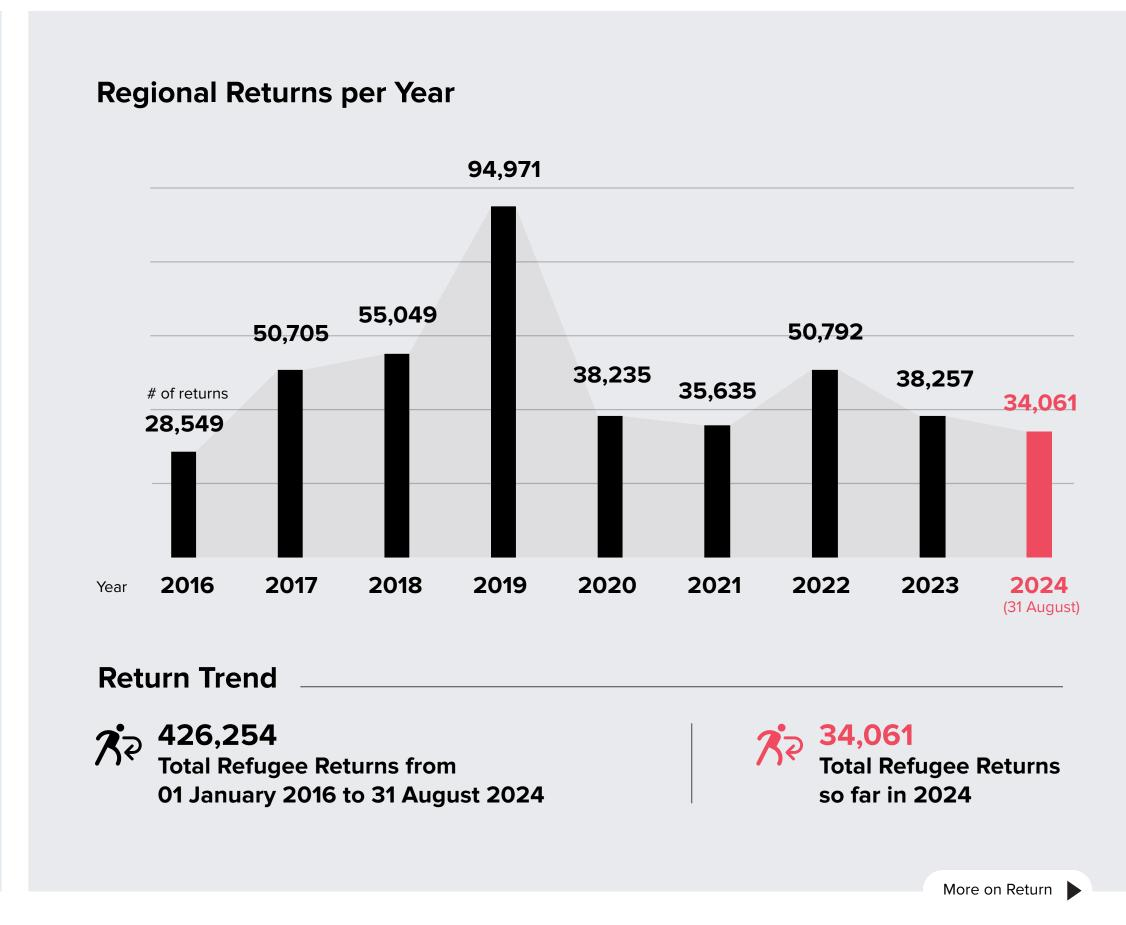


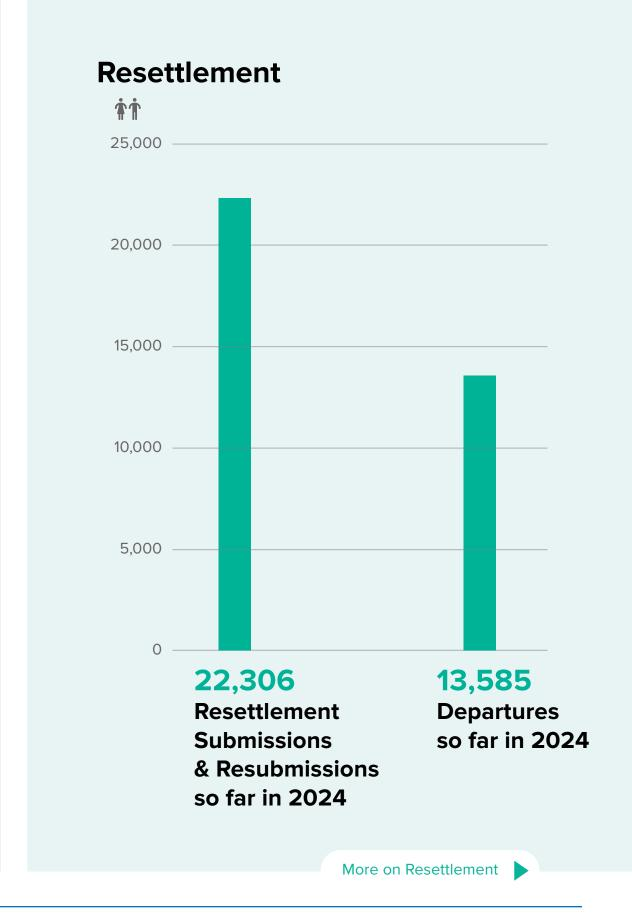
### **Durable Solutions**

31 August 2024 / Türkiye, Lebanon, Jordan, Iraq, and Egypt

Durable solutions for refugees from Syria are based on a comprehensive protection and solutions strategy which seeks to: 1) support host country and community resilience; 2) enable refugee self-reliance, including access to services, legal work opportunities and livelihoods; 3) expand access to resettlement in third countries and other complementary pathways, and; 4) plan for the return of refugees to Syria, on a voluntary basis, when conditions for a safe, dignified and sustainable return are in place.











# Registered Syrian Refugees in Host Countries

registered Syrian refugees

registered Syrian refugees

registered Syrian refugees

registered Syrian refugees

**Jordan** 

624,499

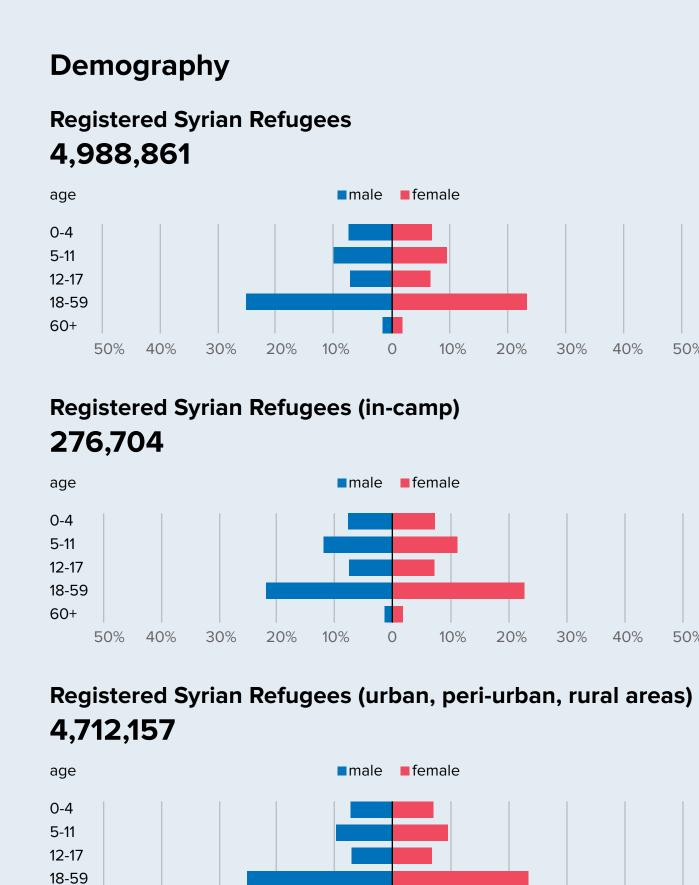
**Iraq** 292,419

**Egypt** 

157,806

31 August 2024 / Türkiye, Lebanon, Jordan, Iraq, and Egypt

### **Registered Syrian Refugees in Host Countries** 4,988,861 total Registered Syrian Refugees so far in 2024 (Total includes Türkiye, Lebanon, Jordan, Iraq, Egypt, and North Africa) **Türkiye** 3,096,157 registered Syrian refugees **Lebanon** 774,697









**48%** of the registered Syrian refugees are children under the age of 18.



94% of Syrian refugees across the region reside within the host community, mainly in urban areas; **6**% reside in camps.



Syrian refugee youth aged between 15 and 24 years old constitute around 20% of the total registered Syrian population in the five countries.



Over 900 thousand people of the registered Syrian refugee population are estimated to be people with disabilities.

10% 20% 30% 40% 50%

50% 40% 30% 20% 10% 0





# **Return Trends**

31 August 2024 / Türkiye, Lebanon, Jordan, Iraq, and Egypt

### **Total Monitored Returns** since 2016

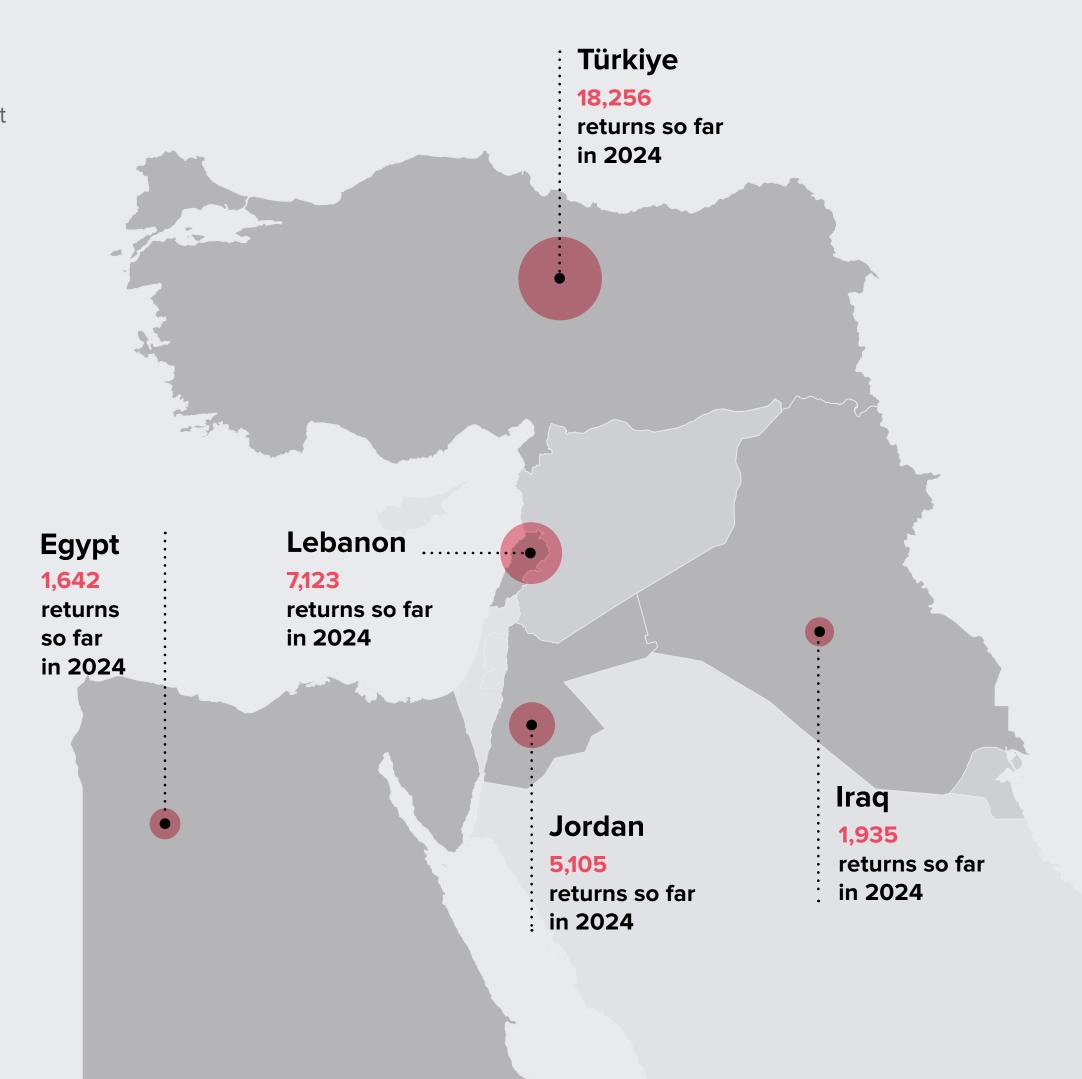
426,254

Türkiye195,879Lebanon\*93,543Jordan74,303Iraq57,146Egypt5,383

### **Total Monitored Returns** so far in 2024

34,061

Türkiye18,256Lebanon7,123Jordan5,105Iraq1,935Egypt1,642



#### **Return Average**

Daily Return Average in 2024:

140

Monthly Return Average in 2024:

4,258

#### Notes

- 1. The numbers reported are only those verified or monitored by UNHCR and do not reflect the entire number of returns, which may be significantly higher.
- 2. Data until approximately 31 August 2024.
- 3. Data from 1 January 2016 to approximately 31 August 2024.
- \* Data for Lebanon includes only those verified by UNHCR.
  The General Security reported additional figures from their
  GSO-facilitated return movements.



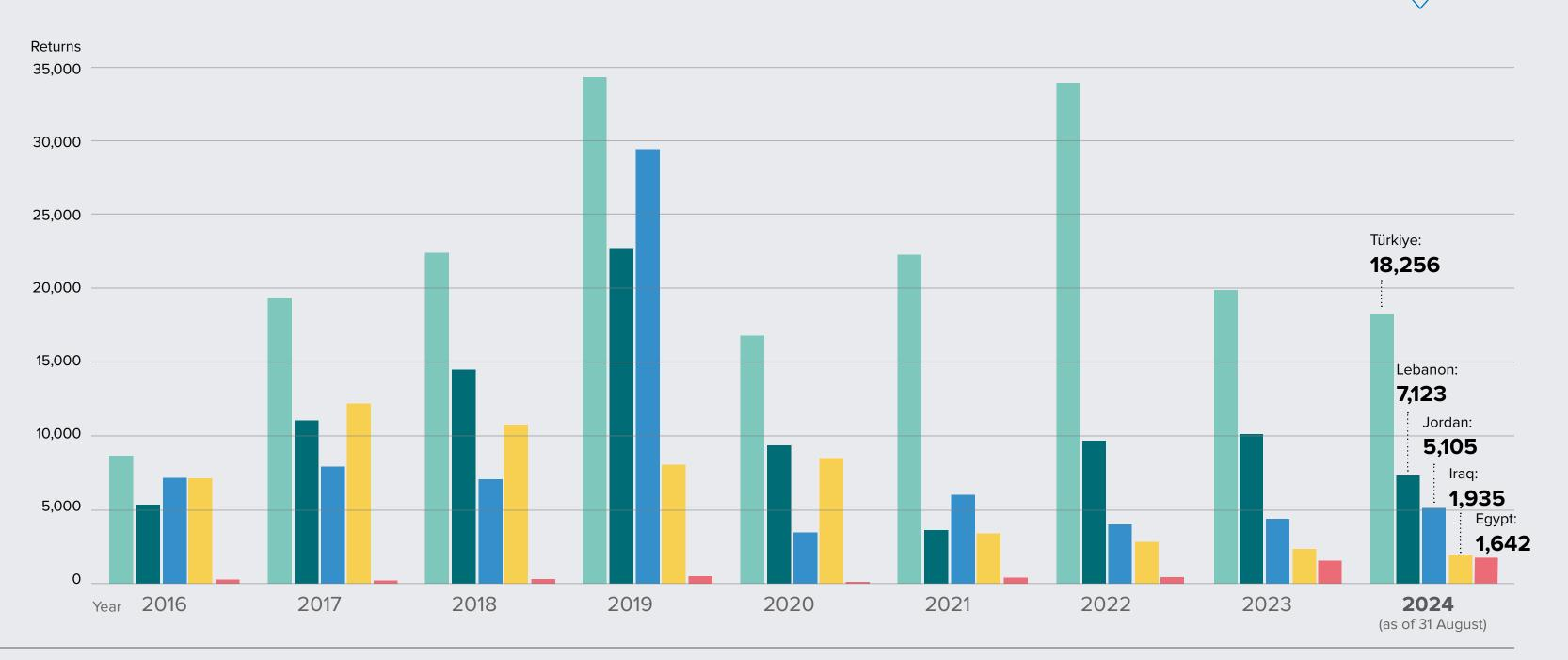


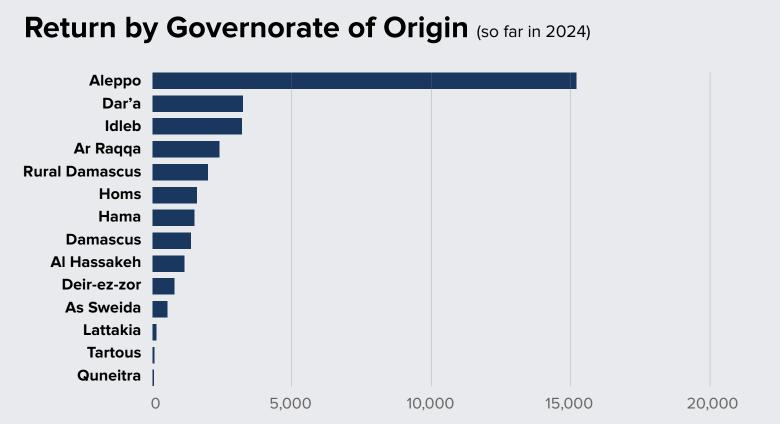
## **Return Trends**

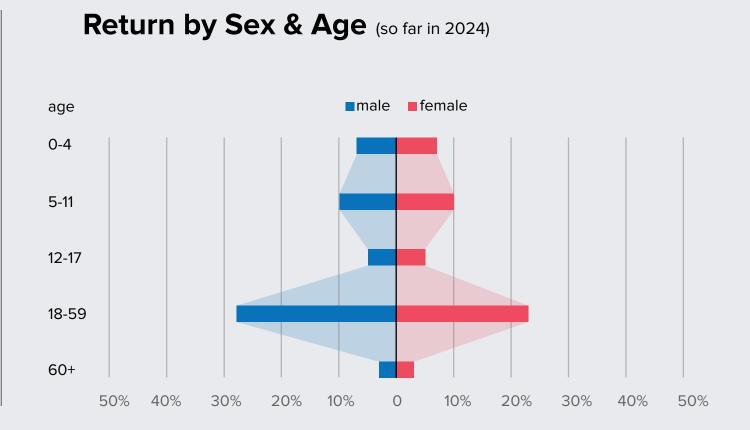
31 August 2024 / Türkiye, Lebanon, Jordan, Iraq, and Egypt

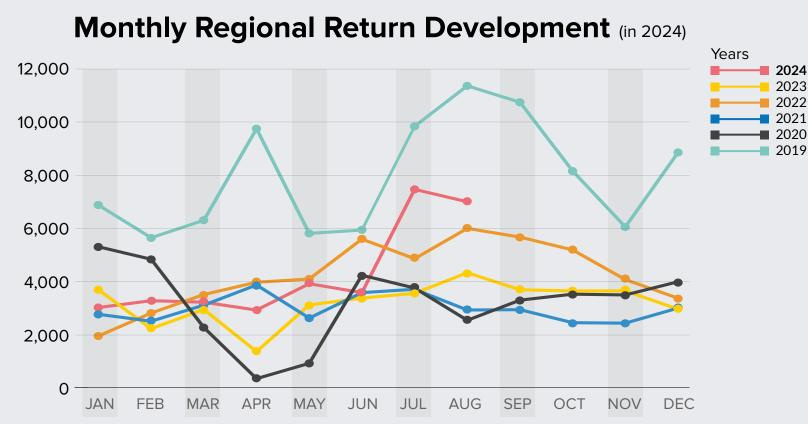
### **Return Trends per Country**















## Resettlement Trends

31 August 2024 / Türkiye, Lebanon, Jordan, Iraq, and Egypt

**Resettlement Submissions** & Departures so far in 2024

**2024 Submissions and Resubmissions** 22,306

**2024 Departures** 13,585





